

COWBULS\*72

#### FINGER TIP INFORMATION-

OFFICE ADDRESS — 6116 North Central Expressway • Dallas, Texas 75206
OFFICE TELEPHONE — 369-3211 (Area Code 214)
HOME FIELD — Texas Stadium (Capacity: 65,000)
COLORS — Royal Blue, Metallic Blue and White

#### TICKET INFORMATION

Reserved Seats — \$7.00

General Admission — \$5.00

#### **COWBOY TICKET OUTLETS**

DALLAS — ALL JAS. K. WILSON STORES, ALL REYNOLDS PENLAND STORES, AND COWBOYS TICKET OFFICE (6116 N. Central Expressway).

FORT WORTH — CENTRAL TICKET AGENCY (Texas Hotel Lobby).

IRVING — PARRA CHEVROLET (503 E. Irving Blvd.).

RICHARDSON — SUN REXALL DRUGS (Richardson Hts. Village).

	– IND	EX
COWBOYS		Pre-Season Results, All-Time 100
Attendance Records	92	Pronunciation Guide 19
Rig Days	94	Radio Outlets 53
Big Days Coaches	4-10	Records
Directory	2	Results, All-Time 98-99
Directory Divisional Playoff, 1971	75	Results
Draft List (1961-1972)	50-52	(1971 Game-by-Game Review) 68-73
Historical Highlights 10	2-104	Road Itinerary 56
Honors	96-97	Schedule, 1972
Honors How Cowboys Were Built	47	Statistical History 81
Last Time	93	Statistical Leaders, All-Time 82-83
Last Time Longest Plays	95	Statistical Leaders, By Years 78-80
Management	3	Statistics, 1971
Management NFC Championship, 1971	76	Super Bowl, 1971
Opponents 1972	57.66	Texas Stadium Facts 108
Opponents, 1972 Opponents, Future	105	Training Camp Data 1
Players	100	NATIONAL FOOTBALL LEAGUE
Biographies, Rookies	44-46	All-League Team, 1971 97
Biographies, Veterans	12-43	Post-Season Games, 1933-1971 101
Honor Roll by Colleges	49	Schedule, 1972 Back Cover
Roster All-Time	48	Standings 1071
Roster, 1972 Centers	spread	Statistical Leaders, 1971 106-107
PHO	NE I	NUMBERS ————
Bears (312) 332-5400 Cowbo	we (	214) 369-3211 Oilers (713) 748-2780
Bengals (513) 621-3550 Dolphi	ns (	305) 379-1851 Packers (414) 494 2251
Bills (716) 856-1567 Fagles	. (	
Broncos (303) 623-8778 Falcon	is (	
Browns (216) 696-5555 Forty-1	Niners (	
Chargers (714) 280-2111 Jets		212) 582-7272 Redskins (202) 471-9100 212) 421-6600 Saints (504) 525-4011
Chiefs (816) 924-9300 Leagu	e Off (	212) 758-1500 Steelers (412) 323-1200
Colts (301) 685-6400 Lions	}	313) 965-6644 Vikings (612) 920-4805
Note to Media: The "Dial a Cou	hou! n	umber this season is A. C. 214/369-4081

Simply dial that number any time of the day or night for a taped interview with

a Dallas player or coach.

## 1972 Schedule

DATE	OPPONENT SITE	LOCAL TIME (DALLAS TIME)
Fri., July 28	College All-Stars at Chicago	8:00 p.m.
SAT., AUG. 5	HOUSTON at DALLAS	8:00 P.M.
Sat., Aug. 12	Los Angeles at Los Angeles	7:30 p.m. (9:30 p.m.)
Sat., Aug. 19	New Orleans at New Orleans	8:00 p.m.
SAT., AUG. 26	N. Y. JETS at DALLAS	8:00 P.M.
Sat., Sept. 2	Kansas City at Kansas City	8:00 p.m.
SAT., SEPT. 9	OAKLAND at DALLAS	8:00 P.M.
	REGULAR SEASON G	
SUN., SEPT. 17	PHILADELPHIA at DALLAS	1:00 P.M.
Sun., Sept. 24	N. Y. Giants at New York	1:00 p.m. (12 noon)
Sun., Oct. 1	Green Bay at Milwaukee	1:00 p.m.
SUN., OCT. 8	PITTSBURGH at DALLAS	1:00 P.M.
Sun., Oct. 15	Baltimore at Baltimore	4:00 p.m. (3 p.m.)
Sun., Oct. 22	Washington at Washington	
MON., OCT. 30	DETROIT at DALLAS	8:00 P.M.
Sun., Nov. 5	San Diego at San Diego	1:00 p.m. (3 p.m.)
SUN., NOV. 12	ST. LOUIS at DALLAS	1:00 P.M.
Sun., Nov. 19	Philadelphia at Philadelphia	
THURS., NOV. 23	SAN FRANCISCO at DALLAS	2:30 P.M.
Sun., Dec. 3	St. Louis at St. Louis	3:00 p.m.
SAT., DEC. 9	WASHINGTON at DALLAS	3:00 P.M.
SUN., DEC. 17		3:00 P.M.

## 1972 TRAINING CAMP DATA

Mountclef Village

Thousand Oaks, California 91360

July 7 through August 12

After August 12, at home in Dallas

REPORTING DATES: Rookies report on July 7

Veterans report on July 12

PHONE NUMBERS: July 7 to August 12 . . . Thousand Oaks, California

 Tex Schramm
 (805) 492-1314

 Al Ward
 (805) 492-1398

 Gil Brandt
 (805) 492-1210

 Curt Mosher
 (805) 492-1211

 Joe Bailey
 (805) 492-1218

 Dick Mansperger
 (805) 492-1502

 School Switchboard
 (805) 492-2411

TWX NUMBER: 910-336-1546

After August 12, contact Cowboys home office, 6116 North Central Expressway, Dallas. Texas 75206. Telephone number — (214) 369-3211

TWX number — 910-861-4360

ON THE COVER: Coach Tom Landry, Chairman of the Board Clint Murchison, President-General Manager Tex Schramm and the Vince Lombardi Trophy. Artist: Jack Havey.

## COWBOYS CLUB DIRECTORY

(Home Phone Numbers in Parentheses)

CLINT W. MURCHISON, JR	Board Chairman
TEXAS E. SCHRAMM (363-6665)	President and General Manager
AL WARD	Vice President, Administration
GIL BRANDT (239-9927)	Vice President, Personnel Development
DON WILSON	Treasurer
CURT MOSHER (231-2916)	Public Relations Director
DOUG TODD (424-8319)	Assistant Public Relations Director
JOE BAILEY (369-0702)	Business Manager
KAY LANG	Ticket Manager
DICK MANSPERGER (521-2359)	Player Personnel Director
BOB GRIFFIN (279-3717)	Assistant Player Personnel Director
RED HICKEY, CHARLIE MACKEY,	RON MEYER, JIM VALEK Scouts
DON COCHREN	Trainer
LARRY GARDNER	Trainer
JACK ESKRIDGE	Equipment Manager
DR. MARVIN P. KNIGHT	Team Physician
BOB FRIEDMAN	Director of Photographic Services
JIM SKINNER	Halftime Entertainment Director
DEE BROCK	Cheerleader Director

#### COACHING STAFF

Head Coach: TOM LANDRY (12 Seasons, Won 88, Lost 72, Tied 6). Assistant Coaches: ERMAL ALLEN (Special Assistant), BOBBY FRANKLIN, SID GILLMAN (Special Assistant), JIM MYERS, DAN REEVES, RAY RENFRO, GENE STALLINGS, ERNIE STAUTNER and JERRY TUBBS.

#### **BOARD OF DIRECTORS**

AMON CARTER, JR., LEO F. CORRIGAN, JR., W. R. HAWN, JAMES J. LING, PAUL MIDDLETON, CLINT MURCHISON, JR., TEXAS E. SCHRAMM, FIELD SCOVELL, MAX THOMAS, ROBERT F. THOMPSON, T. L. WYNNE, JR.

# THE MANAGEMENT



MURCHISON/SCHRAMM

The scene was the dressing room of the World Champion Dallas Cowboys just after Super Bowl VI. Chairman of the Board Clint W. Murchison Jr. was asked to comment on his team's first NFL title.

"This," smiled Murchison, "is the successful culmination of our

12-year plan."

Anyone familiar with the trials and tribulations of the Cowboys from the winless first season in 1960 to the near misses of the middle and late '60s to this happy January afternoon in 1972 had to recognize the irony in Murchison's statement.

Prior to Super Bowl VI, perhaps no team had been so near and yet so far so many times. But Murchison and Texas E. Schramm, the President and General Manager of the Cowboys, never wavered in their belief that the big prize eventually would come to Dallas.

Schramm controls the day-to-day operations of the club. Working closely with him are Al Ward, Vice President for Administration,

and Gil Brandt, Vice President for Personnel Development.

Brandt is one of the "original Cowboys," and was the team's first talent scout. Ward joined the organization as public relations director in 1966 and became assistant general manager the next year. Both were named vice presidents following the 1970 season.

Schramm holds a BA degree in Journalism from the University of Texas, acquired between 1939 and 1947 with time-out for a four-year hitch in the Air Transport Command where he made Captain.

While still in school, Schramm was a member of the sports staff

of the Austin American Statesman and later sports editor.

In 1947 he joined the Los Angeles Rams as publicity director, and

in a 10-year career there, rose to general manager.

He left the Rams to join Columbia Broadcasting System as Assistant Director of Sports in 1957 and was there until summoned by Murchison and Bedford Wynne to guide the Cowboys.

One of his major assets is to be a sound judge of men. It was Schramm who brought Pete Rozelle into pro football as publicity

man for the Rams.

Aside from the development of the Cowboys, perhaps his major achievements have been his work with scouting systems, both with the Rams and Cowboys, and the merger of the NFL and AFL.

It was Schramm and Lamar Hunt, owner of the Kansas City

Chiefs, who handled preliminary negotiations for the merger.





When the players carried him off the field after Super Bowl VI, The Great Stone Face broke into a broad grin. It was a moment for which the Dallas Cowboys and their fans had been waiting for 12 long years.

Actually, contrary to what you may have read or heard, it was not the first Tom Landry smile in history. It only seemed that way to outside observers, as season after season the cool, disciplined approach of the Cowboys coach took his team so close to the summit.

Dick Nolan, the San Francisco 49ers coach who was Landry's teammate on the New York Giants and an assistant of his at Dallas, perhaps put it into perspective recently when he described Landry the player.

"As a defensive back," said Nolan of Landry, "he wasn't that fast,

and you'd look at him and think you could beat him.

"But you'd get there and you'd end up fighting for your doggone

life. He could knock your head off."

So it wasn't Landry the robot who maintained that apparently unshakeable composure through all those years of disappointment. It was Landry the competitor. He wouldn't allow himself the luxury of celebrating until the pinnacle had been reached.

"Even as a player," said Nolan, "he was a very brilliant guy, very

exacting. He always knew exactly what he could do."

Typically, Landry has decided the Cowboys will not rest on their laurels. One World Championship is fine. Two would be that much better.

"We need to make every game the ultimate of the moment," he said as he looked ahead to the 1972 season. "You can't keep a team all stirred up through 14 games plus the playoffs, but we have to recognize that the teams we play will make us prove we're World Champions. Every week is Super Bowl week when you play as champion."

It has been a difficult road for Landry and his Cowboys. The first



year, 1960, they did not win a game. They didn't break even until 1965 brought a 7-7 finish. From 1966 through 1971 they won 63, lost 19 and tied two, but not until Jan. 16, 1972, did they end a season on a happy note.

Through it all, Landry remained the same.

"I can remember times when Tom would tell me this or that would happen," said Nolan. "To me, it might not be logical at the time. But nine times out of 10 it would happen. Sometimes it was almost, well, spooky."

Lee Roy Jordan was a super player at Alabama. The Cowboys drafted him No. 1 in 1963, but many predicted he was too small to be a middle linebacker in the pros. He is entering his 10th season as a Dallas starter.

"The thing that bothered me was all the stories I had heard about the pros being so complicated," says Jordan. "I was afraid that I'd never learn everything a pro linebacker has to know.

"But I found out that Coach Landry is so thorough that my job is

actually easier in the pros."

Tight end Billy Truax joined the Cowboys in 1971 after seven seasons with the Los Angeles Rams. In his last five years as a regular with the Rams he caught 174 passes. In '71 with the Cowboys, playing on a bad leg and alternating with Mike Ditka, Truax caught 15 passes. And then he made this statement:

"Tom Landry is the greatest man I've ever met. He is undoubtedly the foremost authority on football. Landry is far and away the best

coach in football today."

Landry's patience is mentioned often by his players, especially those with small college backgrounds.

"The Cowboys worked with me on and off season," says Jethro Pugh, an 11th-round draft choice from Elizabeth City State in 1965. "A team couldn't have had more patience."

"Coach Landry talked with me when I first arrived in camp," said Rayfield Wright of Fort Valley State, a seventh-round selection in 1967. "He told me that I had the ability to play for the Cowboys, despite the fact I came from a small school. That helped my confidence a lot.

"And then, the patience that was shown me made all the difference.

I was always aggressive, but I had a lot to learn."

Says Landry, "We'll never give up on a player until we're con-

vinced he can't do the job."

All these Landry qualities came together in 1971 to produce a champion. And, it was a year in which one of the least publicized facets of his personality — his sly sense of humor — began to become more evident.

On the team plane from New York after a late-season victory over the Giants, Landry was told by reporters that a bomb threat had been telephoned to the press box during the game. He was asked what he would have done if the press box had, in fact, gone up in a puff of smoke.

"We would have had 30 seconds of silent prayer," said Landry.

"And then we would have continued, with enthusiasm."

Landry's Dallas record of 88-72-6 put him 11th on the NFL coaches' all-time victory list heading into the 1972 season. He was fifth in victories among active coaches, trailing only Paul Brown (126), Weeb Ewbank (119), Hank Stram (104) and Don Shula (91).

Tom was born in Mission, Tex., on Sept. 11, 1924. He was an All-Regional fullback at Mission High before enrolling at the University

of Texas.

After one semester at Texas, Landry went into the Air Corps and flew 30 missions over Germany as a B-17 pilot for the Eighth Air Force.

Following his discharge in November of 1945, Tom returned to Texas where he earned All-Southwest Conference honors as a junior and co-captained the Longhorns as a senior. Those Texas teams defeated Alabama in the 1948 Sugar Bowl and Georgia in the 1949 Orange Bowl.

Landry joined the old New York Yankees of the All-America Conference in 1949, moving to the New York Giants in 1950. He was a mainstay in the Giants' defensive backfield through 1955, the last two years as a player-coach. He was named to the All-Pro team in 1954.

Retiring as a player following the 1955 season, Tom was the Giants' defensive coach through 1959. New York Head Coach Jim Lee Howell called him "the best defensive coach in the business."

Tom, who received an industrial engineering degree from the University of Houston in 1952, lived in Houston during the off-season before joining the Cowboys. He and his wife Alicia have three children — Tom Jr., 22; Kitty, 19, and Lisa, 14.

Tom devotes much of his spare time to the Fellowship of Christian Athletes. He is first vice president of the National FCA and serves as Chairman of the Board of the Dallas FCA chapter. He also is on the Board of Governors of Highland Park Methodist Church in Dallas and Dallas Town North YMCA.

## THE ASSISTANTS



ALLEN

#### ERMAL ALLEN Special Assistant

Ermal teams with Sid Gillman in the Cowboys' new Research and Development Department, studying and evaluating all the players and

teams in the NFL.

Allen quarterbacked the Kentucky Wildcats from 1939 through 1941 and was a member of the Fort Benning and Army All-Star teams during World War II. He was a defensive back with the Cleveland Browns in 1947.

Ermal was an assistant coach at Kentucky under Bear Bryant from 1948 through 1953 and under Blanton Collier from 1954 through 1961.

He joined the Cowboys in 1962.

The 51-year-old Allen (12/25/20) is the best golfer in the Dallas organization. He won the Kentucky Amateur in 1955, defeating Bobby Nichols in the semifinals, and again in 1958, stopping Frank Beard in the finals.

Ermal and his wife Allie have a son, two daughters and two

grandchildren.

#### BOBBY FRANKLIN Special Teams Coach

Bobby takes over kicking game responsibilities for the Cowboys this year after four seasons as defensive backfield coach. He's also in charge of the exchange of scouting films with other clubs.

A native of Clarksdale, Miss., (10/5/36), Franklin quarterbacked two bowl teams for Johnny Vaught at Ole Miss. He was drafted 11th by the Cleveland Browns in 1960 and played in the NFL through 1966. He served one year as an assistant coach at Georgia Tech.

Bobby married the former JoAn Hannaford following the 1971

season.

#### SID GILLMAN Special Assistant

The sixth winningest NFL coach of all time (114 victories in 16 seasons at Los Angeles and San Diego), Gillman joined the Cowboys early in 1972 to team with Ermal Allen in the Research and Development Department.

Sid is a native of Minneapolis (10/26/11) who played varsity football as an end at Ohio State. He was an assistant coach at Ohio State, Denison, Miami of Ohio and Army and a head coach at Miami









FRANKLIN

of Ohio and Cincinnati before being named head coach of the Los Angeles Rams in 1955.

He moved to San Diego in 1960 and his team won the AFL title in

1963. His record with the Chargers was 86-54-6.

Sid and his wife Esther have three married daughters, one son and seven grandchildren.

## JIM MYERS

#### Offensive Line Coach

Jim and Ermal Allen are the senior members of Tom Landry's staff, both coming to the Cowboys in 1962. His work with the offensive line has resulted in All-Pro honors for tackles Rayfield Wright

and Ralph Neely and guard John Niland.

Myers, who will celebrate his 51st birthday when the Cowbovs meet the St. Louis Cardinals on Nov. 12, is a Madison, W. Va., native who was a standout lineman at both Tennessee (1941 and 1942) and Duke (in the Marine V-12 program in 1943). He attained the rank of captain in the Marine Corps.

Jim was an assistant coach at Wofford College, Vanderbilt and UCLA and head coach at Iowa State and Texas A&M before joining the Cowboys.

Jim and his wife Carolyn have three daughters and four grandchildren.

#### DAN REEVES Offensive Backfield Coach

Dan announced his retirement as a player after the '71 season, ending a seven-year career that had numerous high points despite his constant battles with knee injuries.

A player-coach the past two seasons, Reeves may be the youngest full-time assistant in the NFL in 1972. He was born on Jan. 19, 1944.

Dan is a native of Rome, Ga., who quarterbacked South Carolina for three years. He signed with the Cowboys as a free agent in 1965 and became a running back who moved to fifth on the list of all-time Dallas rushing leaders.

Dan and his wife Pam have two daughters and a son.

#### RAY RENFRO Pass Offense Coach

Ray is in his fifth year of directing the Cowboys pass offense, and









RENERO

**STALLINGS** 

STAUTNER

**TUBBS** 

his efforts helped Dallas become the NFC's No. 1 passing team in 1971.

A six-time All-Pro running back and receiver with the Cleveland Browns, Renfro had coaching stints with the Washington Redskins and Detroit Lions before moving to Dallas in 1968.

A Whitesboro, Tex., native (11/7/30), Ray was a small college All-American at North Texas State before beginning his 12-year career

with the Browns.

Ray and his wife Sandra have three teen-age sons.

#### GENE STALLINGS Defensive Backfield Coach

Gene is the latest addition to the Cowboys on-field coaching staff, taking over defensive backfield responsibilities after seven seasons as head coach at Texas A&M.

The 37-year-old Stallings (3/2/35) grew up in Paris, Tex., and was an All-Southwest Conference end at Texas A&M. He was a tri-captain

of Bear Bryant's undefeated 1956 team.

Gene served one season as a student assistant at A&M, then moved with Bryant to Alabama where he was assistant head coach before returning to his alma mater in 1965.

Gene and his wife Ruth Ann have four daughters and a son.

#### ERNIE STAUTNER Defense Coach

Stautner's defense ranked No. 1 in the NFL against the rush in 1971, a familiar position for the Cowboys since Ernie arrived on the scene in 1966. The Cowboys led their league or conference in rushing

defense five of the past six years.

Stautner is the only Pro Football Hall of Famer in the Dallas organization. He was voted into the Hall in 1970 immediately after becoming eligible for consideration. Ernie played 15 years with the Pittsburgh Steelers as a 235-pound defensive tackle and appeared in nine Pro Bowl games.

Ernie played football at Boston College after a 1943-46 hitch in the Marine Corps. He is a native of Calm, Bavaria (4/2/25), but grew

up in Albany, N. Y.

Ernie and his wife Helen have a son and two daughters.

#### JERRY TUBBS Linebacker Coach

An original Cowboy, Jerry played middle linebacker in Dallas for eight years before becoming a full-time coach in 1968. He was a teammate of all three of his current linebackers - Chuck Howley,

Lee Roy Jordan and Dave Edwards.

Born in Breckenridge, Tex., on Jan. 23, 1935, Jerry was an All-America center-linebacker for the 1954-55-56 Oklahoma teams that never lost a game. He received the Walter Camp Award as the nation's outstanding player following his senior season.

Tubbs was drafted No. 1 by the Chicago Cardinals and also played

for the San Francisco 49ers before coming to Dallas in 1960.

Jerry and his wife Marlene have a son and a daughter.

DICK MANSPERGER - Player Personnel Director

Mansperger is in his seventh season with the Cowboys and his

second as director of the team's scouting operations.

The 39-year-old bachelor is a 1958 graduate of Arizona State, where he played for current Green Bay Packers Coach Dan Devine. Dick was head coach for two years at Palo Verde Junior College in Blythe, Calif. He followed that with assistant coaching stints at West Texas, Arizona State, UCLA and Iowa before joining the Cowboys.

A keen judge of talent, Dick's recruiting coups in college included the signing of Mel Farr and Gary Beban at UCLA and Jerry Smith at Arizona State.

#### DON COCHREN — Trainer

Don joined the Cowboys in 1965 after gaining several years of

experience in both the college and pro ranks.

A graduate of Purdue who gained his physical therapy certificate at Pennsylvania, the 40-year-old Cochren spent two years as trainer at Case Institute in Cleveland and four years as trainer of the Toronto Argonauts of the Canadian Football League. He also put in two years as a physical therapy officer in the Air Force.

Don and his wife Imogene have two daughters and two sons.

#### LARRY GARDNER — Trainer

Larry came to Dallas with Don Cochren in 1965, making this the

eighth NFL season for the Cowboys' training team.

Gardner, 33, is a graduate of McNeese State and the Hermann Hospital School of Physical Therapy in Houston. He spent two years on the University of California staff, with time out for a six-month tour of Army duty, then spent a year as football trainer at Stanford.

Larry currently is serving his second full term as president of the

Professional Football Trainers.

Larry and his wife Carol have one daughter and one son. JACK ESKRIDGE — Equipment Manager

Jack, a former college and professional basketball standout. has

been with the Cowboys since their inception.

The 46-year-old Kansas City, Kan., native played basketball at Kansas in 1946-47-48 and with the Chicago Stags and Indianapolis Jets of the NBA in 1949-50. He also coached five years in Iowa and Kansas high schools and five years at Kansas.

Jack set a Kansas U. basketball record with 30 points in one half.

He has two sons and two daughters.





## Herb Adderley • 26

CORNERBACK • MICHIGAN STATE • 12th YEAR HT: 6-I • WT: 200 • BORN: 6/8/39 • (D-1 FOR '61)

PRO: If you were listing National Football League players who deserve to be classified as "winners," you would have to include the name Herb Adderley pretty near the top. In 11 NFL

seasons, Adderley has played in four Super Bowls — more than any other man. Someone got out an adding machine last winter and deduced that Herb had collected more than \$100,000 in playoff money since beginning his pro career in 1961. He has come to expect success. "In the first Super Bowl game (when he was with Green Bay in 1966) I was nervous," said Herb. "In the second one I relaxed and picked off a pass. Last year (after joining Dallas in a trade) I was totally relaxed. This year I was afraid I was too relaxed. I went to sleep on the bus going out to the stadium." Adderley led the Cowboys in interceptions in 1971, stealing six enemy passes and moving to fourth on the list of active NFC interceptors. "If I can see the football and feel something happening ahead of time," says Herb, "I go for it." And then, with the ideal attitude for a cornerback, he adds, "If I miss and the guy gets loose, it's just one of those things." Adderley doesn't miss often. Bart Starr called him "the best cornerback who ever played the game," and Herb works hard to live up to that evaluation. "Pride in performance," he says, "that's something I've always had. When people leave the stadium I want them to say they've just watched one of the best cornerbacks they've ever seen in their lives."

COLLEGE: An All-Big Ten halfback and tri-captain at Michigan State in 1960, Herb capped his college career with appearances in the East-West Shrine, Hula Bowl, All-American and College All-Star games. He was the Packers' No. 1 draft choice in 1961.

PERSONAL: Herb, his wife Barbara and their daughter Toni (2/12/68) make their off-season home in Herb's native Philadelphia.

	Pas	s In	terception	ns			Kicko	ff Retu	rns		
Year		0.	Yds.	Avg.	TD	Year	No.	Yds.	Avg.	Long	TD
1961		1	9	9.0	0	1961	18	478	26.6	61	0
1962		7	132	18.9	1	1962	15	418	27.9	103	1
1963		5	86	17.2	0	1963	20	597	29.9	98	1
1964		4	56	14.0	0	1964	19	508	26.7	43	0
1965		6	175	29.2	3	1965	10	221	22.1	33	0
1966		4	125	31.3	1	1966	14	320	22.9	65	0
1967		4	16	4.0	1	1967	10	207	20.7	37	0
1968		3	27	9.0	0	1968	14	331	23.6	50	0
1969		5	169	33.8	- 1	TOTALS	120	3080	25.7	103	2
TOTA	LS	39	815	20.9	7						0.75%

ADDERLEY'S COWBOYS RECORDS

Pass Interceptions										
Year	No.	Yds.	Avg.	Long	TD					
1970	. 3	69	23.0	30	0					
1971	. 6	182	30.3	46	0					
TOTALS	. 9	251	27.9	46	0					
CAREER										
TOTALS	. 48	1066	22.2	46	7					

#### Lance Alworth • 19

WIDE RECEIVER • ARKANSAS • 11th YEAR HT: 6-0 • WT: 180 • BORN: 8/3/40 • (D-2 FOR '62)

PRO: When Lance Alworth, the leading active pass receiver in the National Conference and No. 4 in the all-time NFL rankings, joined the Cowboys prior to the 1971 season he had some



adjustments to make. In nine seasons with the San Diego Chargers he had averaged more than 50 catches and 1,000 yards a year. He set records that may never be equalled in becoming an all-time AFL All-Star. But with the Cowboys, Lance knew some things would be different. "The Cowboys are not a team where one or two individuals really count," he said. "I've had a lot of individual things happen to me, and that's all fine and great. You enjoy that for the recognition. Still, the fact remains that the name of the game is win." With Alworth, the Cowboys won their first World Championship. "I haven't received near as much double coverage," said Bob Hayes late in the year. "They have to respect Alworth. He's out there like a mine ready to go off at any time." While he was settling into the un-familiar role of co-star, Lance began to hone his blocking skills. By mid-season Tom Landry was calling him "as good a blocker as any flanker we've had." And on that subject, Alworth summed up the kind of player he has become. "In San Diego," he says, "I used to walk around the house mumbling, 'Watch it, catch it, tuck it, run it.' In Dallas, I growl at the cat, make faces in the mirror and kick the trash can. Blocking is something you have to make yourself do. I'm not a Mean Joe Greene, but I'm a mean gnat."

COLLEGE: Alworth was an All-America tailback at Arkansas. A three-time academic All-American, he passed up a bonus offer from the New York Yankees to play football and run track at Arkansas.

PERSONAL: Born in Houston, Lance won 15 letters at Brookhaven, Miss., High School. He and his wife Marilynn now make their year-round home in Dallas. Their children are Lance Jr. (2/21/61), Gregory (9/29/62), Kelly Ann (7/11/63) and Bradley (6/14/66).

ALWORTH'S	CALL	DIFCO	

		Receiv					F	Rushing				
Year	No.	Yds.	Avg.	Long	TD	Year	No.			Long	TD	
1962	10	226	22.6	67	3	1962		17	17.0	17	0	
1963	61	1205	19.8	85	11	1963	2	14	7.0	21	0	
1964	61	1235	20.2	82	13	1964	3	60	20.0	35	2	
1965	69	1602	23.2	85	14	1965	3	-12	-4.0	—ī	0	
1966	73	1383	18.9	78	13	1966	3	iõ	3.3	4	Ö	
1967	52	1010	19.4	71	9	1967	····i	5	5.0	5	ō	
1968	68	1312	19.3	80	10	1968	3	18	6.0	10	Ö	
1969	64	1003	15.7	76	4	1969	5	25	5.0	16	ŏ	
1970	35	608	17.4	80	4	TOTALS	21	137	6.5	35	2	
TOTA	LS 493	9584	19.4	85	81				0.0	• • •	-	

#### ALWORTH'S COWBOYS RECORDS

Pass Receiving					Rushing						
Year	No.	Yds.	Avg.	Long	TD	Year	No.	Yds.	Avg.	Long	TD
1971	34	487	14.3	26	2	1971	2	-10	-5.0	-4	0
CAREER		10,071	19.1	85	83	CAREER TOTALS	23	127	5.5	35	2



## George Andrie • 66

DEFENSIVE END • MARQUETTE • 11th YEAR HT: 6-6 • WT: 250 • BORN: 4/20/40 • (D-6 FOR '62)

PRO: Andrie divided time with second-year man Pat Toomay through much of the 1971 season, but when the Cowboys got down to the playoffs Coach Tom Landry went all the way

with the old pro. The move paid off, spectacularly so when George intercepted a John Brodie pass to set up the first touchdown in the Cowboys' 14-3 NFC Championship victory over San Francisco. In the Super Bowl, Andrie was an integral part of the Dallas defense that limited Miami's NFL-leading rushing attack to 80 yards. A starter since almost the outset of his Cowboys career, George has played in four Pro Bowls. In the 1970 game he was named the East's Most Valuable Lineman.

COLLEGE: When Marquette dropped football prior to George's senior season, his hopes for a pro career dimmed. But the Cowboys' files on him were kept up to date, and he was their sixth pick in the 1962 draft.

PERSONAL: Andrie and Ron Santo of the Chicago Cubs teamed to win the Astrojet Golf Classic at Phoenix in 1970, and George is a consistently high finisher in that tournament. George, his wife Mary Lou and their four children — George (8/26/64), Michael (10/5/65), Margaret (8/22/69) and Deborah (11/23/70) — live in Dallas where he is a salesman for Phil Ross Real Estate.

v	Opponent	s' F	umble			2272-0	National Control of the Control of t	Inter	ceptio	ns	
Year		No.	Yds.	Avg.	Long	TD	Year	No		Avg.	1 -
1962		2	0	0.0	0	0	1966		. 43.	6.0	LO
1963	***************************************	2	0	0.0	0	0			0	0.0	
1965	************	2	0	0.0	0	1					
1966	************	- 1	0	0.0	0	0					
1967		2	0	0.0	ō	Õ					
1968		T	3	3.0	3	0					
1970		2	0	0.0	0	0					
1971	***************************************	1	0	0.0	0	0					
TOTA	LS	13	3	0.23	3	Ĩ					



## Bob Asher • 78

TACKLE • VANDERBILT • 2nd YEAR HT: 6-5 • WT: 250 • BORN: 6/13/48 • (D-2 FOR '70)

PRO: Asher missed the entire 1971 season when an old knee injury required surgery during training camp. He apparently recovered fully with intensive off-season work, and was consid-

ered a contender for a starting job in '72. "He has all the factors to be a great one," is the Cowboys' evaluation of Asher.

COLLEGE: A three-year regular at Vanderbilt, Bob made the

NEA All-America team.

PERSONAL: Asher is a native of Falls Church, Va., who lettered in football, basketball, track and tennis in high school. A bachelor. Bob's home now is Dallas.

## Lee Roy Caffey • 60

LINEBACKER TEXAS A&M 10th YEAR HT: 6-3 • WT: 240 • BORN: 6/3/41 • (D-7 FOR '63)

PRO: Caffey joined the Cowboys in 1971 in a trade with the Chicago Bears and wound up playing in his third Super Bowl. Lee Roy spent seven years with the Green Bay Packers, playing

in two Super Bowls and three NFL championship games. An All-Pro outside linebacker in 1966, he provided the Cowboys with valuable experience and depth through the 1971 stretch run. Caffey was a seventh-round draft choice of Philadelphia in 1963 and spent a year with the Eagles before being traded to Green Bay.

COLLEGE: Caffey and Dallas kicker Mike Clark were teammates

at Texas A&M and both went from college to the Philadelphia Eagles. PERSONAL: Lee Roy, his wife Dana Lou and their children Lee Ann (1/29/62), Jennifer Kay (9/7/66) and Bradley Craig (5/27/70) live in Dallas. He has ranching interests near his hometown of Thorndale, Tex.

CAFFEY'S PHILADELPHIA RECORDS Pass Interceptions No. Yds. Year 1963 ..... 1

CAF	EY'S GRE	EN BAY	RECORD	S
		terception		
Year	No.	Yds.	Avg.	TD
1964	1	44	44.0	0
1965	I	42	42.0	Ĩ
1966	3	62	20.7	i
1967	2	28	14.0	ó
1969	2	-ĩ	0.5	õ
TOTALS	9	177	19.7	2
CAREER				-
TOTALS	10	244	24 1	2

## Mike Clark • 83

TEXAS A&M 10th YEAR HT: 6-1 • WT: 205 • BORN: 11/7/40 • (FA FOR '63)

PRO: Both the Cowboys and Mike Clark were having their problems half-way through the 1971 season. Dallas had a 4-3 record and Clark

had just missed field goal attempts of 21, 42 and 29 yards in a 23-19 loss to the Chicago Bears. Coach Tom Landry then made some changes, and one of them was benching Clark in favor of rookie Toni Fritsch. Fritsch performed well in two games, but suffered an injury and Clark again was called upon. He was up

to the challenge, and his kicking helped the Cowboys to the title. "I was down mentally for about two days," says Clark. "It was the first time in nine years anything like that had happened to me. I spent a lot of time by myself. Then I decided it wasn't the end of the world, that I had to fight back. I stayed late after practice to prove to myself I could kick, and then I stopped worrying about it." Mike is No. 5 among active NFC scorers.

COLLEGE: Mike had never tried to kick a field goal until he went to Texas A&M, but became the regular kicker on the freshman team when the No. 1 man was knocked out breaking up a wedge on

a kickoff.

PERSONAL: Clark's hobby is flying, and he owns his own biplane. He's also a member of the Confederate Air Force, a group made up mostly of men who flew propeller-driven fighters and bombers in World War II. Mike, his wife Darlene and their two sons, Michael Kyle (10/13/67) and James Kristopher (10/4/71), live in Dallas where he is sales manager for All Sport, a distributor of recreational vehicles.

CLARK	C'S PHIL	ADELPHIA coring	A RECO	RDS	CLARK'S COWBOYS RECORDS Scoring					
Year		PAT	FG	DTC	v				10000	
	TD		FG	PTS	Year	TD	PAT	FG	PTS	
1963	0	29	7	50	1968	0	54	17	105	
CLAR	K'S PITT		RECOR	DS	1969	0	43	20	103	
	5	coring			1970	0	35	18	89	
Year	TD	PAT	FG	PTS	1971	0	47	13	86	
1964	0	28	13	67	TOTALS	0	179	68	383	
1965	0	19	11	52	CAREER			- 22	303	
1966	0	34	21	97	TOTALS	0	324	132	720	
1967	0	35	12	71		oonents'		Recoveries	,,,	
TOTALS	0	116	57	287	Year 1971	No.		Avg. Long	TD	
					17/1		U	0.0 0	0	



## Larry Cole · 63

DEFENSIVE END • HAWAII • 5th YEAR
HT: 6-4 • WT: 250 • BORN: 11/15/46 • (D-16 FOR '68)

PRO: When Larry recovered a Miami fumble in the Super Bowl, Cowboy fans felt they were seeing an old, familiar rerun. Cole recovered four fumbles during the regular season to lead the

team, and in four pro seasons he's covered eight enemy bobbles. "He can make the big play," says Defense Coach Ernie Stautner. "He just has a nose for the ball, something you can't teach." Cole's biggest plays have come against the Washington Redskins. He's scored three touchdowns against them, two on pass interceptions and one on a fumble recovery. Larry came to the Cowboys as a 16th-round draft choice in 1968, quickly caught the coaches' attention and became an "instant starter" when Willie Townes was injured. Cole has been a regular ever since. "Larry wants terribly to be good," says Tom Landry, "and he gets the very most out of his ability. He has the instincts of a defensive lineman."

COLLEGE: Larry was spotted by the Cowboys at the University of Hawaii, where he transferred after first attending the Air Force Academy.

PERSONAL: Larry, his wife Linda and their son Michael Anthony (11/3/70) live in Dallas where he is a sales and leasing agent for Vantage Co., commercial real estate developers. Larry also owns a degree in Civil Engineering from the University of Minnesota. He is a native of Granite Falls, Minn.

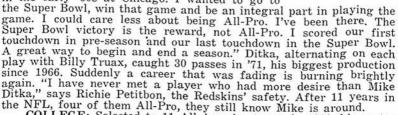
COLE'S COWBOYS RECORDS

	iss In	tercep	tions			Opponents' Fumble Recoveries							
Year	No.	Yds.	Avg.	Long	TD	Year	No.	Yds.		Long	TD		
1968	. 1	5	5.0	5	1	1968	. 2	21	10.5	21	1		
1969	. 1	41	41.0	41	1	1969	2	7	3.5	7	0		
TOTALS	. 2	46	23.0	41	2	1971	4	20	5.0	20	0		
						TOTALS	8	48	6.0	21	Ĩ		

## Mike Ditka • 89

TIGHT END • PITTSBURGH • 12th YEAR HT: 6-3 • WT: 213 • BORN: 10/18/39 • (D-1 FOR '61)

PRO: Let Ditka tell the story of his 1971 season: "I felt better mentally and physically, and my body was just as solid and trim as it was in the early '60s at Chicago. I wanted to go to



COLLEGE: Selected to 11 All-America teams in 1960, his senior year at Pittsburgh, Mike was a star at both offensive and defensive end. He also played some college basketball where he earned the

nickname "The Hammer."

PERSONAL: A native of Aliquippa, Pa., Ditka makes his home in Dallas with his wife Marge and their four children — Michael (8/21/61), Mark (12/15/62), Megan (11/1/64) and Matthew (12/22/66). Mike and Dave Edwards are owners of the popular Sportspage Club in Dallas.

DITKA'S CH	ICAGO I	RECORDS		DITE	A'S CO	WROYS	REC	ORDS	
Pass	Receivin	I D							
	Yds.		TD	V				1	TD
56	1,076								15
58	904		5		17				9
59	794	13.5	8		20				ĭ
75	897	12.0	5					£1	à
36	454	12.6	2		33	027	15.0	31	-
32	378	11.8	2		410	5715	13 9	51	42
LS 316	4,503	14.3	34	. O IALS				٠.	
ITKA'S PHIL	ADELPHIA	A RECOR	os .	Year			Ava	Long	TD
					140.	1 43.		11	. 0
No.	Yds.		TD		Kicko	# Dotu			•
26	274	10.5	2	Year				Long	TD
13	111		2		140.				0
LS 39	385	9.8	4			-0	. 5.0		•
	DITKA'S CH Pass No. 56 58 59 75 36 32 LS 316 LTKA'S PHILL Pass No. 26	Pass Receivin No. Yds. 56 1,076 58 904 75 897 75 897 36 454 32 378 LLS 316 4,503 ITKA'S PHILADELPHI, Pass Receivin No. Yds. 26 274	DITKA'S CHICAGO RECORDS  Pass Receiving No. Yds.  56 1,076 19.2  58 904 15.6  59 794 13.5  75 897 12.0  36 454 12.6  32 378 11.8  LS 316 4,503 14.3  ITKA'S PHILADELPHIA RECORI Pass Receiving No. Yds.  26 274 10.5  13 111 8.5	DITKA'S CHICAGO RECORDS   Pass Receiving   No. Yds.   Avg. TD   56   1,076   19.2   12   12   13.5   8   15.5   14.5   15.5	DITKA'S CHICAGO RECORDS   Pass Receiving   No. Yds.   Avg. TD   Year   1969	DITKA'S CHICAGO RECORDS   Pass Receiving   Pass Receiving   No. Yds. Avg. TD   Year   No. Yds.   No. Yds.	DITKA'S CHICAGO RECORDS   Pass Receiving No. Yds. Avg. TD   Year No. Yds.   Section   No. Yds.   No. Yds.	DITKA'S CHICAGO RECORDS   Pass Receiving No. Yds. Avg. TD   Year No. Yds. Avg. 56 1,076 19.2 12 1969   17 369 21.7	DITKA'S CHICAGO RECORDS   Pass Receiving   No. Yds. Avg. TD   Year   No. Yds. Avg. Long   56 1,076 19.2 12 1969   17 369 21.7 51   58 904 15.6 5 1970 8 98 12.3 26   27.4 10.5 2   10



## Dave Edwards • 52

LINEBACKER • AUBURN • 10th YEAR HT: 6-1 • WT: 225 • BORN: 12/14/39 • (FA FOR '62)

PRO: Edwards plays strongside linebacker for the Cowboys, battling the opponent's tight end on most plays. The Dallas coaches say he's one of the top players at that difficult, unpubli-

cized position. "It's phenomenal how steady Dave has been the last couple of years," says Cowboys Linebacker Coach Jerry Tubbs, "the way he's done his job week after week. He might not get a lot of ink, but you ask the tight ends around the league how tough he is and they'll tell you." Baltimore running back Norm Bulaich tells of a collision spearheaded by Edwards: "Dallas has a great set of linebackers. I remember running against them on the goal line and they knocked my head down into my stomach." Perhaps the highest compliment paid Edwards comes from Defense Coach Ernie Stautner: "The best thing you can say about Edwards is that he's a pro. He plays hurt and he still does an outstanding job. That's what a pro is."

COLLEGE: An All-Southeastern Conference end at Auburn in 1961, Dave was overlooked in the draft and signed with the Cowboys

as a free agent.

PERSONAL: Born in Columbia, Ala., Dave grew up in Abbeville, Ala. He and his wife Gail live in Dallas with their sons Chris (4/11/69) and Michael (10/6/70). Edwards teams with Mike Ditka in ownership of the Sportspage Club in Dallas.

EDWARDS' COWBOYS RECORDS

Opponen	ts' F	umble	Recov	eries			Pas	s In	tercep	tions		
Year			Avg.		TD	Year		No.	Yds.		Long	TD
1963	. 1	0	0.0	0	0	1963		. 1	17	17.0	17	0
1965	. 2	0	0.0	0	0	1964	***********	. 1	1	1.0	1	0
1966	. 2	23	11.5	19	0	1965		2	0	0.0	0	0
1967	. 3	0	0.0	0	0	1966	***********	. 1	12	12.0	12	0
1971	. 2	5	2.5	5	0	1967	************	. 3	34	11.3	26	- 1
TOTALS	. 10	28	2.8	19	0	1969		. 1	0	0.0	0	0
						1970		2	2	1.0	2	0
						1971		2	0	0.0	0	0
						TOTA	ALS	13	66	5.1	26	1

Field Goal Attempt Returns
Year No. Yds. Avg. Long TD
1965 I 0 0.0 0 0



## John Fitzgerald • 62

CENTER-GUARD • BOSTON COLLEGE • 2nd YEAR HT: 6-5 • WT: 250 • BORN: 4/14/48 • (D-4 FOR '70)

PRO: After spending the 1970 season on the taxi squad, Fitzgerald made the 40-man roster in 1971 and saw action at both center and guard. He also has played tackle and is considered a valuable

part of the Cowboys' future by Tom Landry and his staff.

COLLEGE: Fitzgerald was a standout lineman at the alma mater of Dallas Defense Coach Ernie Stautner — Boston College. That's also the school attended by Bill Thomas, the Cowboys' No. 1 draft choice in '72.

PERSONAL: John and his wife Sue make their off-season home in Sturbridge, Mass., not far from his hometown of Southbridge,

Mass.

## Toni Fritsch • 15

KICKER • 2nd YEAR HT: 5-7 • WT: 185 • BORN: 7/10/45 • (FA FOR '71)

PRO: Fritsch, a professional soccer player in Vienna, Austria, since his teen-age days, was signed by the Cowboys in the spring of 1971. He was activated for two games before being side-



was activated for two games before being sidelined by a leg injury, kicking the winning field goal with less than two minutes left in a 16-13 victory over St. Louis and kicking two field goals in a 20-7 win over Philadelphia. "I have soccer in my little finger," he said when he arrived in training camp. "I was six or seven years old when I touched the ball. American football I have never played." After becoming the Dallas fans' darling with his midseason kicking exploits, he said, "Every time I am on the field I say, I am the best.' You cannot make every kick, but you must believe you can. If you don't think so, better you should stay home."

PERSONAL: Toni, his wife Sonja and their children Hans (9/11/65) and Melissa Alexandra (6/15/72) have moved to Dallas although he retains business interests in Vienna. Toni was a star on the Austrian National and Rapid soccer teams, but had never kicked an American football until a Cowboy scouting delegation approached

him early in 1971.

#### FRITSCH'S COWBOYS RECORDS

Year TD PAT FG PTS 1971 ...... 0 2-2 5-8 17

#### PRONUNCIATION GUIDE

George Andrie (ANN-dree)
Tony Liscio (LISS-ee-o)
Roger Staubach (STAW-bock)
Tom Stincic (STIN-sick)
Pat Toomay (TOO-may)

Richard Amman (AM-an) John Babinecz (bab-a-NEZ) Jean Fugett (few-GET) Charles Zapiec (ZAY-peck)



#### Walt Garrison • 32

RUNNING BACK • OKLAHOMA STATE • 7th YEAR HT: 6-0 • WT: 205 • BORN: 7/23/44 • (D-5 FOR '66)

PRO: The Cowboys' No. 3 all-time rusher, Garrison was the team's leading pass receiver in 1971. No matter what the situation, he always seems to find a way to help the Dallas cause.

seems to find a way to help the Dallas cause. "Walt Garrison is always reliable," says San Francisco 49ers Coach Dick Nolan. "He's a 110 per cent player and always will be." Garrison spent the first three years of his career playing behind Don Perkins, became the starting fullback in 1969 and gained 818 yards. Then along came Duane Thomas, and since that time Coach Tom Landry has been juggling Garrison, Thomas and Calvin Hill at the two running back positions. Walt started the first 11 games in '71 before a deep leg bruise sidelined him against the New York Jets. Typically, Garrison described the injury with wry humor. "Let's see," he said. "If I was standing on a map of the United States, facing Canada, then it would be on the north side of my east leg." Thomas and Hill combined for more than 260 yards running and receiving against the Jets, and scored five touchdowns in a 52-10 victory. "I noticed the offense was lacking something out there," said Garrison, who spent the day on the bench. But Walt was ready when Hill was hurt in the NFC Championship showdown against the 49ers. He rushed for 52 yards, then came back two weeks later to rush for 74 and catch two passes in Super Bowl VI. All in a day's work for the running back Cowboys' Trainer Larry Gardner calls, "the toughest man I ever saw."

COLLEGE: Walt was a two-time All-Big Eight selection at Oklahoma State. He played in the East-West and Senior Bowl games, and signed with the Cowboys when they included a horse trailer as part of his bonus. "I probably wouldn't be here now if it hadn't been for that horse trailer," he says.

PERSONAL: A real-life cowboy, Garrison rides the professional circuit in the off-season as a calf roper and bulldogger. He also spends much of his time as a working cowboy on his father-in-law's ranch near his hometown of Lewisville, Tex. Walt, his wife Pam and their son Phillip Martin (6/5/69) live in Dallas.

ULLCA	DOIL T	*****	. P. T.T.			100						
				GAR	RISON	'S CC	WBOYS RECO	ORDS				
		Red	eiving					R	ushing			
Year			Yds.	Ava.	Long	TD	Year	No.	Yds.	Avg.	Long	TD
1966		2	18	9.0	17	0	1966	16	62	3.9	13	- 1
1967		2	17	8.5	14	ñ	1967	24	146	6.1	26	0
1968		7	111	15.9	53	ŏ	1968	45	271	6.0	26 22	5
1969		12	131	10.1	53 25 36	ŏ	1969	176	818	4.6	21	2
1970		21	205	9.8	21	2	1970	126	507	4.0	18	3
		77.0	396	9.9	30	1	1971	127	429	3.4	34	ĭ
1971					36 53	,	TOTALS		2232	4 3	34	12
TOTA	r2	85	878	10.3		3			LLJL	7.5		
						Kickof	f Returns					
Year		No.	Yds.	Ava	Long	TD	1969	1	2	2.0	2	0
1966		20	445	22.3	35	0	TOTALS	41	813	19.8	2 36	0
1967		20	366	18.3	36	ŏ	(*) <del>-</del> 0.00000000000000000000000000000000000		0.215.20			
		- 20	200		30							

## Cornell Green • 34

SAFETY • UTAH STATE • 11th YEAR HT: 6-3 • WT: 208 • BORN: 2/10/40 • (FA FOR '62)

PRO: It took Cornell Green the basketball player five seasons to make the NFL Pro Bowl as a cornerback. It took Cornell Green the cornerback two seasons to make the Pro Bowl as a



strong safety. Switching an all-star cornerback to safety was a move Tom Landry was able to make when the Cowboys acquired Herb Adderley prior to the 1970 season. Making an All-America basketball player into a pro football star was something Landry had to do in the Cowboys' talent-hungry early years. "Basketball was no hindrance," says Green, who played the game at Utah State. "You come into the league and everybody has it all to learn anyway, whether they know it or not." When he moved to strong safety in '70, after four All-Pro seasons at cornerback, Cornell quickly decided he liked the new position. "I have somebody to talk to now," he said, "the other safety. Used to be when I played cornerback, I only had the wide receiver to talk to. And sometimes he wouldn't talk to me." Green firmly established himself in 1971, capping his season with some spectacular saves in the Super Bowl and another trip to the Pro Bowl. "I think strong safety is Cornell's position now," said Landry. "I think he'll play several more years for us." There's another facet of Green's value to the Cowboys that is sometimes overlooked — his durability. He's never missed a game for Dallas, playing in 140 in a row.

COLLEGE: Skipping collegiate football to concentrate on basketball at Utah State, Cornell averaged more than 20 points a game in his three varsity seasons and was an All-American as a sophomore in 1960. He was a three-time All-Skyline Conference selection.

PERSONAL: For the second straight off-season, Cornell worked in the Cowboys scouting department and in club-community relations. Green was born in Oklahoma City, growing up in Richmond, Calif., where he was an all-star basketball and football player in high school. One of his four brothers, Pumpsie, was a major league baseball player. Cornell and his wife Betty have two sons, Randy (9/11/62) and Ronnie (3/7/67).

#### GREEN'S COWBOYS RECORDS

	Pas	s In	tercep	tions			Opponents' Fumble Recoveries	
Year		No.			Long	TD	Year No. Yds. Avg. Long	TD
1963		7	211	30.1	55	0	1963 1 20 20.0 20	1
1965	************	3	49	16.3	43	0	1965 2 9 4.5 5	Ī
1966	************	4	88	22.0	41	Ī	1966 1 0 0.0 0	0
1967	*************	7	52	7.4	28	0	1970 1 0 0.0 0	0
1968	************	4	74	18.5	55	1	TOTALS 5 29 5.8 20	2
1969		2	0	0.0	0	0	Kickoff Returns	
1970		- 1	59	59.0	59	0	Year No. Yds. Avg. Long	TD
1971		2	16	8.0	12	0	1969 2 0 0.0 0	0
TOTA	LS	30	549	18.3	59	2	1971 I 0 0.0 0	0
							TOTALS 3 0 0.0 0	0



## Bill Gregory • 77

DEFENSIVE TACKLE WISCONSIN 2nd YEAR HT: 6-5 • WT: 255 • BORN: 2/14/49 • (D-3 FOR '71)

PRO: Coach Tom Landry considered Gregory a "tremendous addition" to the 1971 Cowboys. When Jethro Pugh was sidelined with an appendix flareup the night before the Thanksgiving

Day game with the Los Angeles Rams, Gregory stepped in and did the job in victories over the Rams and New York Jets until Pugh could return. Gregory teams with Tody Smith and Pat Toomay to give the Cowboys a trio of fine young defensive line prospects.

COLLEGE: Gregory was Wisconsin's football captain for two

seasons and an All-Big Ten selection in 1970.

PERSONAL: Bill, a native of LeMarque, Tex., now lives in Dallas with his wife Bonnie.



## Cliff Harris • 43

**OUACHITA** 3rd YFAR SAFFTY HT: 6-0 • WT: 184 • BORN: 11/12/48 • (FA FOR '70)

PRO: The pride of Arkadelphia, Ark., continued to impress people in 1971, leading the Cowboys in kickoff and punt returns and regaining the starting free safety job he lost the year before when military duty interrupted his rookie season. Harris was

the NFL's fourth-leading kickoff returner, and described his hazardous job thusly: "I aim at something on the other end of the field — like a flag or a red cushion in the end zone seats — and set my course for it. Then I pick a hole, depending on the way my blocks fall. Of course, the blocking is the main thing. If I don't get it, I'm easy raw meat." "At safety," says Assistant Coach Bobby Franklin, "Cliff just has the knack of going for the ball. You can't teach that to anybody."

COLLEGE: Cliff played at little Ouachita (WASH-e-taw) Baptist College in Arkadelphia, where the Cowboys spotted him in some

game movies and signed him as a free agent.

PERSONAL: A native of Fayetteville, Ark., Cliff and his wife Linda now make their home in Dallas.

PRIS' COWROYS RECORDS

		н	AKKIS	COW	BOIS RECORDS				
Pass In	tercep	tions			Opponents' F	umble	Recov	eries	
Year No.			Long	TD	Year No.	Yds.	Avg.	Long	TD
1970 2	66	33.0	60	0	1970 3	31	10.3	31	0
1971 2	0	0.0	0	0	1971 3	-6	-2.0	6	0
TOTALS 4	66	16.5	60	0	TOTALS 6	25	4.2	31	0
Kicko	ff Retu	ırns			Punt	Retu	rns		
Year No.	Yds.	Avg.	Long	TD	Year No.	Yds.	Avg.	Long	TD
1970 7	22	22.0	22	0	1971 17	129	7.6	35	0
1971 29	823	28.4	77	0					
TOTALS 36	845	23.5	77	0					

## Bob Hayes • 22

WIDE RECEIVER • FLORIDA A&M • 8th YEAR HT: 5-11 • WT: 185 • BORN: 12/20/42 • (D-7, Future, '63)

PRO: In 1971, Hayes had what has become a typical season for him. Double-teamed much of the time, he caught 35 passes for 840 yards (a 24.0 average) and eight touchdowns. Meanwhile,



Roger Staubach was finding his other receivers open and led the NFL in passing. Says defensive back John Dockery of the Jets, "When that Hayes heads for your area, you'd better move like lightning or he'll make a fool out of you." With 72 career touchdowns, Hayes ranks eighth among active scorers in the NFC. The only non-kicker ranking above him is teammate Lance Alworth, who in three more seasons has scored 85 touchdowns. Hayes is the Cowboys' all-time leader in receiving, punt returning and scoring. The former Olympic champion, looking back on the days when he set world sprint records, says, "I'm faster now than I was then (9.1 in the 100). A sprinter doesn't reach his peak until he's 30." "Our receiving corps is built primarily around Bob," says Tom Landry. "He puts a lot of strain on the defense, forcing them to double or adjust to him. He is the key." Says Roger Staubach, "The guy is simply fantastic."

COLLEGE: The 1972 season holds unusual significance for Bob. Eight years ago this fall he won two gold medals in the Tokyo Olympics. "It was like the whole world was happy I had won," Hayes remembers. "It was beautiful. I guarantee you, there's no thrill quite like winning for your country." Bob mixed football with track at Florida A&M and his college coach, Jake Gaither, says: "What a lot of people don't know is that football was Bobby's first love. I don't think he'd have gone out for track if it meant giving up football."

PERSONAL: Bob, born in Jacksonville, Fla., and his wife Altamease have one daughter, Adrienne LaRori (12/31/68). They live in Dallas, where Bob is a sales representative for Braniff International.

			н	AIES.	COV	VBOYS RECORDS					
	R	ushing				KEGGKES	D.	ceiving	20		
Year		Yds.		Long	TD	V					
10/5		-8	-0.2	Long	יי	Year		Yds.		Long	TD
1011	4			- 11	1	1965	. 46	1003	21.8	82	12
1010	5	-1	-1.0	-1	0	1966	64	1232	19.3	95	13
	4	2	0.5	6	0	1967	49	998	20.4	64	10
	4	17	4.3	6	0	1968	-	909	17.2	54	10
1970	4	34	8.5	13	Ĩ	10/0		746	18.7	67	10
1971	3	18	6.0	11	ń	1070					.7
TOTAL		62	2.6	13	2			889	26.1	89	10
10171				13	2	1971	35	840	24.0	85	8
v	Punt			-60 mag		TOTALS	321	6617	20.6	95	67
Year	No.	Yds.		Long	TD	K	icko	ff Retu	irns		
1965	12	153	12.8	47	0	Year		Yds.		Long	TD
1966	17	106	6.2	18	0	1965	17	450	26.5	66	. 0
1967	24	276	11.5	69	ĩ	10/7	0.00			17	~
1968		312	20.8	90	•			17	17.0		Ū
0.2.2.2	18	179			-	1968	- 1	20	20.0	20	0
			9.9	50	U	1969	3	80	26.7	46	0
	15	116	7.7	34	0	1971	- 1	14	14.0	14	0
		5	5.0	5	0	TOTALS	23	581	25.3	66	ñ
TOTAL	.S102	1147	11.2	90	3	Opponent					~
		20000000	100011100	ೂಡೆ							TD
						1971	NO.		Avg.	rong	TD
								0	0.0		



#### Calvin Hill . 35

RUNNING BACK • YALE • 4th YEAR HT: 6-4 • WT: 227 • BORN: 1/2/47 • (D-1 FOR '69)

PRO: A knee injury kept Hill out of the lineup for half the 1971 season, making his statistical summary quite remarkable — 468 rushing yards, 19 pass receptions for another 244 yards,

and a total of 11 touchdowns. Calvin hurt the knee against the New York Giants in the fourth game of the season and didn't return to the lineup until game No. 12 against the New York Jets. Off-season surgery repaired cartilage damage. When Hill is healthy, he is as dangerous a runner as there is in the NFL. After only three seasons the big Ivy Leaguer ranks fourth among all-time Dallas rushers. "He keeps driving," says John Zook, the Atlanta defensive end. "You have to get fierce with him or he'll tear loose." Hill is equally dangerous as a receiver, according to teammate Chuck Howley. "He's the most difficult back I've ever had to cover," said the veteran linebacker after a few scrimmages against the Cowboys offense. "He's traveling a lot faster than he looks — he sort of lazies at you, and all of a sudden he's on you. He can move." Calvin tied a Dallas record in the opening game of the '71 season when he scored four touchdowns against Buffalo. "He's so big and fast," said Tom Landry, "sometimes it looks like he's stopped and he'll fall another four or five yards." A fierce competitor, Hill is noted for his reckless running style. "I hate to lose," he says. "It kills me. Since I was six years old I've only been on two teams that didn't win a championship."

COLLEGE: During Hill's three years at Yale, the team posted 4-5, 8-1 and 8-0-1 records as he accounted for more than 2,600 yards total offense. He also competed in track, long jumping 25-1½ and

triple jumping 51-54.

PERSONAL: Calvin and his wife Janet, a schoolteacher, live in Hill's native Baltimore area during the off-season. He works in Bethlehem Steel's Industrial Relations Department and also devotes a good deal of time to working with youth. "The superficial attraction football players have for young people opens doors for communication," Calvin says. "We hope that when they get to know us better, they will find different, deeper reasons for admiration."

		HILL'S	COWBOY	S RECORDS	H23 0175		
R	ushing				Receivi		
Year No.		Avg. Long	TD	Year	No. Yds		TD
1969 204	942	4.6 55	8	1969	20 232		0
1970153	577	3.8 20	4	1970	13 95	7.3 21	0
1971106	468	4.4 17	8	1971	19 244		3
TOTALS463	1987	4.3 55	20	TOTALS	52 571	11.0 28	3
Kicke	ff Retu	rns					
Year No.	Yds.	Avg. Long	TD				
1969 4	125	31.3 46	0 Passir	ng			100-07
Year	Att.	Comp.	Yds.	Pct.	Int.	Avg. Gn.	TD
1969	3	3	137	100.0	0	45.7	2
1970	. 4	1	12	25.0	0	3.0	0
1971	ï	Ó	0	0.0	1	0.0	0
TOTALS	8	4	149	50.0	1	18.6	2

## Chuck Howley • 54

LINEBACKER • WEST VIRGINIA • 14th YEAR HT: 6-2 • WT: 225 • BORN: 6/28/36 • (D-1 FOR '58)

PRO: The 1971 season was Chuck Howley's "lucky 13th," as he played on the first World Championship team of a long and distinguished career. As usual, he came up with the big plays



in the big games, including a spectacular interception and 41-yard return against Miami in the Super Bowl. The year before, in the 16-13 Super Bowl loss to Baltimore, he became the first member of a losing team to be named the game's Most Valuable Player. "Howley seems to be ageless," says Tom Landry. "You would expect him to fall off because of his age, but he keeps having better and better years." Chuck intercepted five passes in '71, his second best total ever, recovered three fumbles for the second year in a row and played in his sixth Pro Bowl. Quiet and reserved off the field, Howley offers this interesting look at the emotions of a 13-year NFL veteran: "I'm going through now what every old pro does. Most all the players I came into the league with are gone. I just don't have a lot in common with the youngsters we have now, so I don't socialize. Still, I think they need me on the field. I feel tremendously a part of this team. I think they know I'm a part of the team, whether we socialize or not. I prove it by what I do on the field."

COLLEGE: Howley lettered in football, wrestling, track, swimming and gymnastics at West Virginia. He was an All-America center in 1957 and a three-time All-Southern Conference choice as a guard, center and linebacker. He ran the 100 in 10.1 and was the conference one-meter diving champion.

PERSONAL: Chuck, a native of Wheeling, W. Va., lives in Dallas with his wife Nancy and their children Scott (8/16/62) and Robin (5/17/66). Howley operates his own dry cleaning center and uniform rental service.

## HOWLEY'S CHICAGO RECORDS Interceptions Year No. Yds. Avg. TD 1958 I 4 4 0

			HC	WLEY	'S CO	WBOYS REC	CORDS			
P	ass Ir	tercep	tions		(C)		pponents'	Fumble	Recoveri	20
Year	No.	Yds.	Avg.	Long	TD	Year			Avg. Lo	
1961	1	5	5.0	5	0	1962		0	0.0	0 0
1962	2	33	16.5	21	0	1963		ň	0.0	0 0
1963	2	3	1.5	3	0	1965		58		8 0
1964	2	27	13.5	21	0	1966		97		7 1
1967	1	28	28.0	28	1	1967		'n	0.0	0 0
1968	6	115	19.2	58	1	1968		ň	0.0	0 0
1969	2	37	18.5	28	0	1969		ŏ	0.0	0 0
1970	2	18	9.0	17	0	1070		36		6 0
1971	5	122	24.4	53	0	1071		ő	0.0	0 0
TOTALS	23	388	16.9	58	2	TOTAL		19!	13.6 9	7 Î
CAREER						CHTH PLANTER	Pur			
TOTALS	24	392	16.3	58	2	Year		. Yds.	Avg. Lo	na TD
	P	unting				1964			0.0	0 0
Year	No.	Yds.	Avg.	Long	TD	1966		30		0 0
1964	1	37	37.0	37	0	TOTAL	S 2	30		0 0



## Lee Roy Jordan • 55

AI ABAMA LINEBACKER 10th YEAR HT: 6-1 • WT: 221 • BORN: 4/27/41 • (D-1 FOR '63)

PRO: "I'm not a mean player," Jordan says, "I like to think I'm aggressive. If I take a fair shot at a man it reflects my dedication. I try to hit him as hard as I can because he would do the

same to me. That's what this game is about — hitting." The veteran middle linebacker completes a decade in the NFL this year despite being the smallest man at his position in the league. He makes up for his size with unrelenting aggressiveness. "If Jordan weighed as much as Dick Butkus," says Defense Coach Ernie Stautner, "they'd have to outlaw him from football." Jordan recovered three fumbles in 1971 and intercepted two passes to move into sixth place (ahead of Linebacker Coach Jerry Tubbs) on the list of all-time Dallas interception leaders.

COLLEGE: Jordan was named the nation's outstanding lineman his senior year at Alabama, capping his All-America season by making 31 tackles against Oklahoma in the 1963 Orange Bowl. While Alabama was preparing for a big game in '62, Coach Bear Bryant was asked about a flashy running back on the opposing team. "If he stays in bounds," said Bryant, "Lee Roy will get him."

PERSONAL: One of seven children, Lee Roy was born in Excel. Ala., where he starred as a high school fullback. Lee Roy is associated with Apollo Properties in Dallas. He and his wife, the former Mary "Biddy" Banks of Tuscaloosa, have two sons — David (12/8/65) and Patrick Lee (5/23/68).

	- 15		JORDAN'	s cow	BOYS RECOR	RDS
	Pass Inte	ercep	tions		Орр	onents'
Year			Avg. Long	TD	Year	No
	5.552.5			•	10/2	

	Pass	i In	tercep	tions			Opponents rumble Recoveries						
Year			Yds.		Long	TD	Year No. Yds. Avg. Lo	na TD					
1963	110000000000000000000000000000000000000	3	41	13.6	23	0	1963 1 0 0.0	0 0					
1964		1	3	3.0	3	0	1964 1 0 0.0	0 0					
1966		1	49	49.0	49	1	1966 1 28 28.0 2	8 0					
1967		3	85	28.3	40	1	1968 2 9 4.5	9 0					
1968	NOT THE RESERVE OF THE PARTY OF	3	17	5.7	7	0	1969 2 0 0.0	0 0					
1969		2	38	19.0	38	0	1970 1 0 0.0	0 0					
1970		ī	0	0.0	0	0	1971 3 0 0.0	0 0					
1971		2	34	17.0	23	0	TOTALS 11 37 3.4 2	8 0					
TOTA	LS	16	267	16.7	49	2	· · · · · · · · · · · · · · · · · · ·	Ö 5					



## D. D. Lewis • 50

MISSISSIPPI STATE LINEBACKER 4th YEAR HT: 6-1 • WT: 225 • BORN: 10/16/45 • (D-6 FOR '68)

PRO: As captain of the Cowboys' special teams, Dwight Douglas Lewis sets an example for the members of the squad whose job it is to set up Dallas kick returns or ruin the other

teams' kick return efforts. "He makes more tough plays on those

kicking teams than anybody you'll see," says Assistant Coach Bobby Franklin. "You have to go with abandon on those teams," says Lewis. "You have to have wild people. I have to admit it scares me a little." D. D.'s goal, of course, is to become a regular at linebacker for the Cowboys. He is confident he'll reach that goal. "I just think by staying in Dallas I'll be a starting linebacker on a championship team."

COLLEGE: Twice an All-Southeastern Conference choice, D. D. was Defensive Player of the Year in the conference and an NEA All-American as a senior. He played in the Senior Bowl, Blue-Gray and

College All-Star games.

PERSONAL: Asked if he was named after Generals Eisenhower and MacArthur, D. D. replied, "I don't think that's what my mother had in mind. I had 13 brothers and sisters, and we were running out of names. It was either Dwight Douglas or go to numbers." D. D., his wife Margaret and their daughter Christi (10/17/69) lived in Starkville, Miss., during the past off-season. He's a native of Knoxville, Tenn.

#### LEWIS' COWBOYS RECORDS

	Kicko	ff Ret	urns				C	рропе	nts' F	umble	Recov	eries	
Year	No.	Yds.	Avg.	Long	TD	1	Year	2/65		Yds.			TD
1971	1	15	15.0	15	0		1971 .				0.0	0	0
				P	ass Ir	tercep	tions						
		20	Year					Long	TD				
			1971		1	0	0.0	0	0				

## Tony Liscio • 64

TACKLE TULSA 9th YEAR HT: 6-5 • WT: 255 • BORN: 7/2/40 • (D-3 FOR '63)

PRO: "The whole key to the season was Tony Liscio's ability to step in and play the way he did," said Tom Landry after Super Bowl VI. After eight years with the Cowboys, Liscio went

to San Diego in the spring of '71 as part of the Lance Alworth deal. San Diego traded him to Miami just before the season started, and he decided to retire and return to his Dallas home. Nine games into the season the Cowboys suddenly found themselves without a healthy left tackle, and Landry put in an emergency call to Liscio. After three days' practice he started against the Washington Redskins and was a fixture in the Dallas offensive line the rest of the year. "Funny," says Liscio, "I was listening to the game one week and playing the next. I had accepted the fact I was out of football. I had become a fan." Back and leg injuries prompted Tony's original decision to retire, and there was some doubt he would return in '72.

COLLEGE: A three-year regular as an offensive and defensive tackle at Tulsa, Liscio twice earned All-Missouri Valley Conference

honors and captained the football team his senior year.
PERSONAL: Tony, a native of Pittsburgh, lives in Dallas with his wife Annette and their children Tony II (4/26/64), Michele (3/8/66) and Michael (9/2/69). He is associated with Equitable Real Estate in Dallas.



## Bob Lilly • 74

DEFENSIVE TACKLE • TEXAS CHRISTIAN • 12th YEAR HT: 6-5 • WT: 260 • BORN: 7/26/39 • (D-1 FOR '61)

PRO: Perhaps the best way to understand what Lilly means to the Cowboys is to listen to what opponents have to say about him. For instance — Baltimore guard Glenn Ressler: "He is

awesome in what he does to people. He is maybe the best tackle who ever played." Minnesota guard Ed White: "If he has any weaknesses, I don't know what they are." Miami guard Bob Kuechenberg: "Lilly is the best. He has exceptional speed and quickness. It's hard to believe a man that big can be that fast." Tom Landry, a man not given to idle praise, pulls out all the stops when he talks about Lilly. "If there's any one person who really exemplifies the Dallas Cowboys," says Landry, "it's Lilly. He leads us in everything we do. There won't be another Bob Lilly in my time. You're observing a man who will become a legend." An All-Pro seven times and a Pro Bowler nine times, Lilly has never missed a game for the Cowboys, playing in 154 in a row. Landry continually refers to Bob's enthusiasm for the game when asked the secret to the big man's success. Lilly himself spelled that out pretty well last year when he said, "I've loved football since I was in the ninth grade, thin, underweight and uncoordinated. I got beat up pretty good in those days. I loved it in high school when I wasn't any good. I loved it in college when I started to make progress. I love the competition and my teammates. That's what makes the game. People who don't play, don't understand."

COLLEGE: Lilly was an All-American and a two-time All-Southwest Conference selection at Texas Christian in nearby Fort Worth.

PERSONAL: Born in Throckmorton, Tex., Bob lived there until his family moved to Pendleton, Ore., for his senior year in high school. At Pendleton, Bob made All-State teams in football and basketball. Active in several Texas business ventures, Lilly lives in Dallas year-round. His children are Bob Jr. (7/19/62), Katharine (4/22/64) and Christienne (7/21/65).

#### LILLY'S COWBOYS RECORDS

	Opponent	s' F	umble	Recov	eries		Pass Interceptions						
Year	10.0	No.	Yds.	Avg.	Long	TD				tions			
1961			0	0.0	0	0	Year	No.	Yds.	Avg. Long	TD		
1962		i	Ō	0.0	0	0	1965	1	17	17.0 17	1		
1963	***************************************	- 1	42	42.0	42	1							
1964		3	4	1.3	4	0							
1965		2	41	20.5	41	0							
1966		1	0	0.0	0	0							
1968		1	0	0.0	0	0							
1969		2	9	4.5	9	1							
1971		1	7	7.0	7	1							
TOTA	LS	13	103	7.9	42	3							

#### Dave Manders • 51

CENTER • MICHIGAN STATE • 8th YEAR HT: 6-2 • WT: 250 • BORN: 2/20/41 • (FA FOR '62)

PRO: If anyone ever needs a perfect example of persistency paying off, Dave Manders is it. Signed as a free agent in 1962, he became discouraged and left training camp. Dave played



semi-pro football for two years, then came back to the Cowboys and made the 1964 team. He was a starter in 1965 and a Pro Bowler in 1966. Then he injured a knee, missed all of the 1967 season and spent most of '68 and '69 on the bench. Manders regained his starting job in 1970 and was a key part of the '71 World Championship drive. Through it all, he kept his sense of humor. "Somebody once asked my wife who played center for the Dallas Cowboys," he says. "She came and asked me." Cowboys Special Assistant Ermal Allen says, "When we're trying to tell if a player is really putting out, we compare him with Manders. We know Manders is always giving 100 per cent."

COLLEGE: Manders and Herb Adderley were teammates at Michigan State, where Dave was an honorable mention All-American as a senior.

PERSONAL: Dave, born in Milwaukee, lives in Dallas with his wife Betty and their children Mark (10/18/62), Mike (6/18/65) and Catherine Elizabeth (10/3/69). He is an account executive for Radio Station KBOX.

## Craig Morton • 14

QUARTERBACK • CALIFORNIA • 8th YEAR HT: 6-4 • WT: 214 • BORN: 2/5/43 • (D-1 FOR '65)

PRO: Morton, a two-year starter, gained added respect in 1971 for the way he handled himself after Roger Staubach was named the Cowboys' No. 1 quarterback at mid-season "The



Cowboys' No. 1 quarterback at mid-season. "The team comes first," Craig said. "I come second. There's no way I'm going to say or do anything that might disrupt our team." He kept his word, and a delicate situation proved no handicap as the Cowboys marched to their first World Championship. Staubach was shaken up in the Super Bowl, and it looked for a time as if he might have to leave the game. Tom Landry was asked afterwards if he had been worried. "No," was the quick reply. "You're never worried when you have a guy like Craig Morton ready to come in for you." Morton's passing arm, after operations following the '69 and '70 seasons, appeared to have regained full strength in '71. "It's something when a guy can come back off two operations," says Staubach. "But it's

really something when he can come back off two operations involving his arm. I don't think people realize what a tremendous amount Craig has gone through. If I'd had the problems he's had, I'd be a cook on a ship somewhere." Morton started only four games in 1971, but still wound up as the No. 7 passer in the NFC and No. 10 in the entire NFL. Looking ahead to '72, he said, "I'll be ready to play, and if I'm in there I'll win for the Cowboys. I haven't relaxed studying. I'm really just learning what this game is all about."

COLLEGE: An All-American at California in 1964, Morton was the nation's No. 2 NCAA passer that year. He turned down a baseball bonus to play pro football.

PERSONAL: Craig was raised in Campbell, Calif., where he was an All-State high school player in football, basketball and baseball and was offered major college scholarships in all three sports. A bachelor, he lives in Dallas.

#### MORTON'S COWBOYS RECORDS

			Passing				
Year	Att.	Comp.	Yds.	Pct.	Int.	Avg. Gn.	TD
1965	34	17	173	50.0	4	5.1	2
1966	27	13	225	48.1	1	8.3	3
1967	137	69	987	50.4	10	7.1	10
1968	85	44	752	51.8	6	8.9	4
1010	302	162	2619	53.6	15	8.7	2 i
1970	207	102	1819	49.3	7	8.8	ĪŚ.
1971	143	78	1131	54.5	8	7.9	7
TOTALS	935	485	7706	51.9	51	8.2	62
			Rushing				
		V	M - V.J.	A I	TD		

		tusning			
Year	No.	Yds.	Avg.	Lg.	TD
1965	3	8	-2.7	5	0
1966	7	50	9.1	12	0
1967	. 15	42	2.8	11	0
1968	. 4	28	7.0	12	2
1969	. 16	62	4.0	15	1
1970	. 16	37	2.3	11	0
1971	4	9	2.3	4	1
TOTALS	65	220	3.4	15	4



## Ralph Neely • 73

TACKLE • OKLAHOMA • 8th YEAR HT: 6-6 • WT: 265 • BORN: 9/12/43 • (D-2 FOR '65)

PRO: Neely's chance to taste victory in the Super Bowl for the first time was ruined at midseason when he suffered a broken leg in a motorcycle accident. The four-time Alf-Pro was side-

lined the rest of the season. "I don't ride motorcycles any more," Neely says. "I learned. I'm like the mule — hit me upside the head with a two-by-four and I get the message. I sold that bike four hours after I got out of the hospital." Neely spent the off-season getting his injured leg back into shape, the regimen including many sets of tennis. The Cowboys ferrently hoped for a full recovery by the big lineman who rates as one of the NFL's premier tackles. He made the switch from right tackle to left tackle in 1970, and was beginning to

feel at home in his new position when he was injured. "Some tackles are weightlifting fanatics," says Neely. "I'm a fanatic on technique. I want to be perfect."

COLLEGE: A two-time All-American at Oklahoma, Neely lettered three years and started all 20 games as a junior and senior.

PERSONAL: Ralph was born in Little Rock, Ark., but grew up in Farmington, N. M., where he starred as a high school football and basketball player. Ralph, his wife Diane and their children, Dale (12/31/66) and Dedra Ann (6/23/69), live in Dallas where he is active in oil and real estate investments.

## NEELY'S COWBOYS RECORDS Kickoff Returns

Year	No.	Yds.	Avg.	Long	TD
1966	2	18	9.0	13	0
1968	3	17	5.7	9	Õ
TOTALS	5	35	7.0	13	0

## John Niland • 76

GUARD • IOWA • 7th YEAR HT: 6-3 • WT: 245 • BORN: 2/29/44 • (D-1 FOR '66)

PRO: Niland enjoyed his second All-Pro season in 1971 and played in his fourth Pro Bowl. "My job is to hit the guy across the line on every play and drive him back as far as I can,"

he says. "It's that simple." Actually, Niland's approach is somewhat more cerebral than that. He prepares for a game as thoroughly as any player at any position, and his ability to communicate his thoughts has made him unusually well-known for an offensive lineman. He described the Dallas line's Super Bowl performance like this: "The music was there many times. It was all there, coming together. But it wasn't always perfect. Someday it will be and that will be the time to retire." The Wisconsin Football Writers Association presented Niland the Forrest Gregg Award for being the NFL's outstanding offensive lineman in "71.

COLLEGE: A three-year regular at Iowa, Niland was an All-American in his second year of playing guard after working at full-back as a sophomore. He played in the East-West and Hula bowls and the College All-Star game. John also was the university weight-lifting champ at Iowa.

PERSONAL: John was born in Quincy, Mass., and grew up in Amityville, L. I. He contributes the money he makes from speaking engagements to a scholarship fund that benefits college students from Amityville and other towns. "My parents were good to me but we didn't have much," says John. "The scholarships are just a little monetary way of doing what I can. I wish a Sam Huff or a Rosey Brown had talked to me when I was young. Athletes have no idea how important they are as heroes." John and his wife Iree live in Dallas where he is active in the real estate and public relations fields.



## Blaine Nye • 61

GUARD • STANFORD • 5th YEAR HT: 6-4 • WT: 251 • BORN: 3/29/46 • (D-5 FOR '68)

PRO: After two seasons as the Cowboys' starting right guard, Nye appears set for a solid career in the Dallas line. "He doesn't get as much publicity as the Wrights and Nilands and Neelys."

says Tom Landry, "but we think he is a solid football player and very important to our success." Much of the Cowboys' record rushing yardage in Super Bowl VI was gained behind the blocking of Nye and right tackle Rayfield Wright. It was quite a day for a young man who had his doubts about making it in the NFL. "After a couple of weeks of my rookie year I think they were about ready to ship me out," Nye says. "But they kept me around and I got my feet on the ground and stuck."

COLLEGE: Blaine was an offensive lineman as a sophomore at Stanford, but was moved to the defensive line for his junior and

senior years.

PERSONAL: A physics major, Blaine has a Masters Degree in that field from the University of Washington. He, his wife Annabelle and their children Melissa Madeline (2/6/68) and Blaine (12/21/69) make their off-season home in Menlo Park, Calif.



## Jethro Pugh • 75

DEFENSIVE TACKLE • ELIZABETH CITY STATE • 8th YEAR HT: 6-6 • WT: 260 • BORN: 7/3/44 • (D-11 FOR '65)

PRO: Playing alongside Bob Lilly for eight years is not the best way in the world to receive a great deal of personal attention, but Pugh nevertheless is beginning to come into his own.

"He's a great complement to Lilly," says Defense Coach Ernie Stautner. "He gives Bob more freedom, because no one man can block Jethro now." Pugh led the team in quarterback traps in 1971 with 17, despite the fact he missed two games with an attack of "interval appendicitis." The appendix was removed following the season, and Jethro was looking forward to establishing himself as one of the top defensive tackles in the league. "With experience, you play with a lot more confidence," he says. "There are only so many blocks they can use. After you've seen them all you get to the point where you can react without having to think about it." Tom Landry sees a bright future for Pugh. "He has been very good in the past few years," says Landry, "and now he seems to have gotten over the injury problems that bothered him in the past. He may come on to have an exceptional year."

COLLEGE: Pugh went to Elizabeth City State without a scholarship, but earned one after his freshman season and was an allconference tackle for two years. He also was his team's Most Valuable Lineman as a senior.

PERSONAL: Jethro, a native of Windsor, N. C., lives in Dallas with his wife Beverly and their children Jethro III (10/20/68) and Jethrolyn Jo (3/3/71). Jethro is active in community affairs and also is associated with Pepsi-Cola during the off-season.

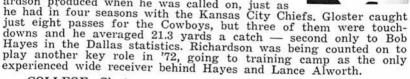
#### PUGH'S COWBOYS RECORDS

Oppone	nts' F	umble	Recov	reries			Into	ceptio			
Year	No.	Yds.	Avg.	Long	TD	Year		Yds.			TD
1969 1971 TOTALS		0	0.0	0	0	1970		0	0.0	0	0

## Gloster Richardson • 31

WIDE RECEIVER • JACKSON STATE • 6th YEAR HT: 6-2 • WT: 200 • BORN: 7/18/42 • (D-7 FOR '65)

PRO: "I've learned from experience," says Richardson, "when you get sent into the game you'd better be ready to produce." In 1971 Richardson produced when he was called on, just as



COLLEGE: Gloster was a two-time all-conference selection as a wide receiver for Jackson State.

PERSONAL: Gloster, his wife Betty and their daughter Glasetta (7/18/67) live in Chicago during the off-season. Gloster's brothers Willie and Tom have NFL experience and two other brothers played at Jackson State.

#### RICHARDSON'S KANSAS CITY RECORDS

	Pass	Receiv	ing		Rushing						
Year	No	. Yds.	Avg.	Long	TD	Year			Avg.		TD
1967	12		26.0	56	2	1968					10
1968	27	494	22.5	92	Ä	1700	***************************************	-3	-3.0	-3	0
1969	23	381	16.6	39	ž						
1970	5	171	34.2	61	2						
TOTA	LS 62	1358	21.9	92	12						

#### RICHARDSON'S COWBOYS RECORDS

#### **Pass Receiving**

Year I	No.	Yds.	Ava.	Long	TD	
1971	8	170	21.3		3	
CAREER			0.000		-	
TOTALS	70	1528	21.8	92	15	



#### Mel Renfro · 20

CORNERBACK • OREGON • 9th YEAR HT: 6-0 • WT: 190 • BORN: 12/30/41 • (D-2 FOR '64)

PRO: Renfro made it eight-for-eight last season — eight years in the NFL, eight years in the Pro Bowl. He also was named All-Pro for the fourth time, but it was his first time at corner-

back after three previous awards as a safety. "During the six years I was a free safety," Mel says, "I almost always was beat up after a game and sore for a couple of days later. Since I was switched to the corner in 1970, there have been Sundays when I go to the dressing room feeling like I haven't played at all. Still, cornerback is more difficult than free safety because it's almost always man-to-man. It's you and him all day." Renfro's most celebrated "you and him" confrontation came in Super Bowl VI, where he was matched up against Miami's Paul Warfield and The Play suggested by President Nixon. Warfield caught four passes for 39 yards, and Mel could relax. "You have to have nerves of steel at cornerback," he says. "You have to accept defeat. You're not going to shut your man out. You just have to forget it when you get beat and say, 'I'll get him the next time.'"

COLLEGE: One of Oregon's greatest athletes, Mel was an All-American at halfback and a trackman with bests of 9.6 in the 100, 13.8 in the high hurdles and 25-1134 in the long jump. He played in

the 1964 College All-Star game.

52

PERSONAL: The prematurely balding Renfro bought a toupee after the Super Bowl, and many of his teammates literally didn't recognize him. Even Tom Landry was impressed. "If I thought I could get a toupee as good as Mel's," Landry said, "I might go for it." Mel was born in Houston, grew up in Portland and now makes his off-season home near the Cowboys' training camp in Thousand Oaks, Calif. He and his wife Patricia have three children, Mel Jr. (1/25/64), Tony (3/29/65) and Cindy (3/14/68).

			REI	NFRO'S	s cow	VBOYS RECORDS
P	ass In	tercep				Punt Returns
Year		Yds.		Long	TD	Year No. Yds. Avg. Long TD
1964	7	110	15.7	39	1	1964 32 418 13.1 69 1
1965	2	92	46.0	90	1	1965 24 145 6.0 35 0
1966		57	28.5	33	0	1966 21 123 5.9 38 0
1967		38	5.4	30	0	1967 3 —1 —0.3 7 0
1968		5	1.7	5	0	1969 15 80 5.3 34 0
1969		118	11.8	41	0	1970 13 77 5.9 29 0
1970		3	0.8	3	0	TOTALS108 842 7.8 69 1
1971		11	2.8	7	0	Opponents' Fumble Recoveries
TOTALS	39	434	11.1	90	2	Year No. Yds. Avg. Long TD
		ff Retu				1965 2 1 0.5 1 0
Year	No.	Yds.	Avg.	Long	TD	1967 1 0 0.0 0 0
1964	40	1017	25.4	64	0	1968 1 6 6.0 6 0
1965	21	630	30.0	100	1	TOTALS 4 5 1.3 6 0
1966	19	487	25.6	87	1	
1967	-	112	22.4	30	0	Receiving
TOTALS		2246	26.4	100	2	Year No. Yds. Avg. Long TD
	R	ushing			22220	1966 4 65 16.3 42 (
Year	No.	Yds.	Avg	. Long	TD	

# Tody Smith • 85

DEFENSIVE END • SOUTHERN CALIFORNIA • 2nd YEAR HT: 6-5 • WT: 245 • BORN: 12/24/48 • (D-1 FOR '71)

PRO: Smith missed most of 1971 training camp before signing and spent the first seven games of the season on the Cowboys taxi squad. But when he joined the 40-man roster he quickly



convinced the Dallas coaches of his NFL future. After the season, Tom Landry said, "If Tody can gain sufficient experience quickly enough, he could challenge for a starting job in 1972." Smith had off-season surgery on a knee he injured while playing basketball, but was expected to be ready to go in plenty of time for the '72 campaign.

COLLEGE: An All-American at USC as a junior, Tody played only four games as a senior due to an ankle injury. The Cowboys felt the disappointing senior season was the only reason Smith was available when Dallas drafted 25th in the first round of the '71 player selections.

PERSONAL: Tody, a bachelor, lives in Marina Del Rey, Calif., in the off-season. He is the younger brother of the Baltimore Colts' Bubba Smith, and both played high school football for their dad, W. R. Smith, at Charlton-Pollard in Beaumont, Tex.

# Tom Stincic • 56

LINEBACKER • MICHIGAN • 4th YEAR HT: 6-4 • WT: 230 • BORN: 11/24/46 • (D-3 FOR '69)

PRO: Injuries and illness plagued Stincic throughout the 1971 season, but he remained the No. 1 backup man to Lee Roy Jordan at middle linebacker. Tom is the biggest Dallas linebacker

and one of the fastest. He also impressed the coaches by being one of the most determined participants in the Cowboys' off-season conditioning program in '72.

COLLEGE: Stincic was an All-Big Ten selection his last two years at Michigan, and captained the football team his second season.

PERSONAL: Tom married Carol Ann Simon of Scottsdale, Ariz., during the off-season. They make their home in Dallas.

# STINCIC'S COWBOYS RECORDS



# Roger Staubach • 12

QUARTERBACK • NAVY • 4th YEAR HT: 6-3 • WT: 197 • BORN: 2/5/42 • (D-10, Future, '64)

PRO: "I believe very strongly each time I step on the field that we're going to win, one way or another," says Roger Staubach. At midseason, 1971, the Cowboys were struggling with a

4-3 record. Tom Landry named Staubach his No. 1 quarterback and Dallas didn't lose again. In his first three seasons the Navy veteran started 17 games and the Cowboys won 16 of them. The lone exception was at St. Louis in 1970 when he left in the second quarter with Dallas behind 6-0 and the Cowboys went on to lose 20-7. In '71 he wound up as the No. 1 quarterback in the NFL, won the Bert Bell Award as the league's top player and was named the Most Valuable Player in the Super Bowl. "Roger Staubach just isn't a guy you tell he can't do something," says Mike Ditka. "There's no such word as can't to him. You tell him that, or figure he can't, and he'll go right out and prove you wrong." Says Landry, "Roger is learning every time he steps on the field. But he has great confidence in himself. He makes things happen." Staubach's running ability pulled the Cowboys out of many holes in '71, but scrambling is not considered an ideal trait for an NFL quarterback. "It's the wrong thing to go in there and think run," Staubach says. "I really want to stay in the pocket and control things. At times, though, running is a necessity, and if it's there I will take it."

COLLEGE: Staubach won the Heisman Trophy and the Maxwell Award as a junior at Navy, despite a shoulder injury that nearly required surgery early in the season. He also lettered in basketball and baseball, and captained the 1965 College All-Star squad.

PERSONAL: Roger's four-year hitch in the Navy, ending in 1969, included one year as a port officer in Vietnam. He's a native of Cincinnati who now lives in Dallas with his wife Marianne and their daughters Jennifer (6/21/66), Michelle (5/23/68) and Stephanie Marie (6/25/69). Roger is a real estate salesman for the Henry S. Miller Co. in Dallas and a member of the national advisory staff of Aurora Plastics. He also is very active in the Fellowship of Christian Athletes and is honorary national co-chairman of the National Hemophilia Society. He was named Sports Father of the Year in 1972.

STAURACH'S COWBOYS RECORDS

		STAUBACH'S C	OMBO	YS RE	CORD	5		
		P	assing					
Year	Att.	Comp.	Yds.	F	ct.	Int.	Avg. Gn.	TD
1969	47	23	421	4	9.0	2	9.0	- 1
1970	82	44	542	5	3.7	8	6.6	2
1971	211		882		9.7	4	8.9	15
TOTALS	340	193 2	845	5	6.6	14	8.4	18
TOTAL		R	ushing					
	Yes	r No.	Yds.	Avg.	Long	TD		
	196	9 15	60	4.0	19	1		
	197	0 27	221	8.2	25	0		
	197	1 41	343	8.4	31	2		
	TO	TALS 83	624	7.5	31	3		

# Don Talbert • 72

TACKLE • TEXAS • 9th YEAR HT: 6-5 • WT: 255 • BORN: 3/1/40 • (D-8, Future, '61)

PRO: Talbert returned for his third tour of duty with the Cowboys in 1971, coming to Dallas in a trade with the New Orleans Saints. He was drafted as a future in 1961, played his rookie



year with the Cowboys in '62, then spent two years in military service before returning for the 1965 season. He went to Atlanta in the '66 expansion draft and started for the Falcons and Saints before coming back to Dallas. He became the Cowboys' starting left tackle in the eighth game of the '71 season, after Ralph Neely was injured, but then suffered an ankle injury that limited him to spot duty through the Super Bowl.

COLLEGE: An All-America tackle at Texas, Talbert captained the 1961 Longhorn squad. He was named the Southwest Conference's outstanding lineman his senior season.

PERSONAL: Don is a bachelor who makes his year-round home in Dallas. His brother, Diron, is an ex-Texas Longhorn who now plays for the Washington Redskins. Two other brothers, Charles and Paul, also played football at Texas. Don was a football and basketball star in high school at Texas City.

# Duane Thomas • 33

RUNNING BACK • WEST TEXAS STATE • 3rd YEAR HT: 6-1 • WT: 205 • BORN: 6/21/47 • (D-1 FOR '70)

PRO: Thomas wasn't activated until the fourth game in '71, then led the Cowboys in rushing for the second straight season. He scored 11 touchdowns running and two receiving, and



topped off his year with a touchdown and a game-leading 95 yards rushing in the Super Bowl. He accomplished all that despite being shuttled between halfback and fullback depending upon the injury status of Calvin Hill and Walt Garrison. "He did his job better than anybody else," said teammate Billy Truax. "He really wants to prove he's the best runner in football," says Craig Morton. "Concentration—that's why he never messes up any plays." Says Duane, "I try to concentrate on just what I'm doing right then when I'm running. I don't worry about what I should have done the previous play." According to Miami's Mercury Morris, a teammate of Duane's at West Texas State, "This guy has the potential to be another Jim Brown and Gale Sayers combined." Thomas combines excellent speed (4.6 in the 40) and agility with power. "You can't get him by just

putting a shoulder on him," says St. Louis linebacker Larry Stallings. "You've got to grab and hold and wrestle him to the ground." In just two seasons Duane moved to sixth among all-time Dallas rushing leaders. He owns or shares four team records.

COLLEGE: In three years at West Texas, Duane rushed for 2,378 yards and a 6.0 average. His blocking paved the way for much of the yardage gained by West Texas teammate Mercury Morris.

PERSONAL: Duane is a former Dallas Lincoln High School football and track star who makes his home in Dallas.

## D. THOMAS' COWBOYS RECORDS

	Rushin							Kicko	ff Retu	ırns		
Year No 1970	. Yds I 803	5.3 4.5	47 56 56	5 11 16	1	ear 970 971 OTAL	s	No. 19 21	Yds. 416 64 480	Avg. 21.9 32.0 22.9	33 33 33	0 0 0
				Re	ceiving	F						
		Year 1970 1971 TOTALS	S	No. 10 13 23	Yds. 73 153 226		17 34 34	0 2 2				
				P	assing							
Year 1971		Att.	Co	mp.	Yds.		Pct. 0.0		Int. 0	Avg. 0.		TD 0



# Ike Thomas • 37

CORNERBACK • BISHOP COLLEGE • 2nd YEAR HT: 6-2 • WT: 193 • BORN: 11/4/47 • (D-2 FOR '71)

PRO: Thomas' professional debut came in the eighth game of the 1971 season when he moved up from the taxi squad to start in place of the injured Herb Adderley. He performed well in a

16-13 victory over St. Louis. Three weeks later he returned the opening kickoff 89 yards for a touchdown against the Los Angeles Rams. Nine days after that he returned the opening kickoff 101 yards for a touchdown against the New York Jets. "I still can't believe it," Ike says. "Every time I get a kick I'm thinking touchdown, but I never dreamed two like that in two games."

COLLEGE: An NAIA all-district cornerback at Bishop, Thomas started his collegiate days as a quarterback.

PERSONAL: Ike is a native of Hot Springs, Ark., who now makes his home in Dallas.

#### I. THOMAS' COWBOYS RECORDS

Kickoff Returns

Year No. Yds. Avg. Long TD
1971 7 295 42.1 101 2

# Pat Toomay • 67

DEFENSIVE END • VANDERBILT • 3rd YEAR HT: 6-5 • WT: 247 • BORN: 5/17/48 • (D-6 FOR '70)

PRO: A slender 230 pounds when he reported to the Cowboys in 1970, Toomay has built himself up to NFL size. He alternated with George Andrie at right defensive end through much of the 1971

season and teams with Tody Smith and Bill Gregory to give Dallas young players who, according to Tom Landry, "can step into our lineup eventually and maintain the excellent quality we have displayed in our defensive line in the past."

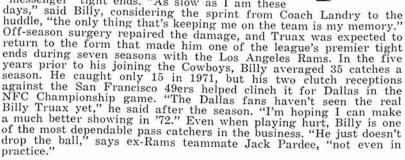
COLLEGE: Toomay was a three-year letterman at Vanderbilt and a teammate of Dallas offensive tackle Bob Asher. Pat played in the Blue-Gray game.

PERSONAL: A high school All-America quarterback at Thomas Edison in Alexandria, Va., Pat became a lineman in college. "I had two problems," he says. "I couldn't throw long, and I couldn't throw short." Pat and his wife Becky live in Dallas.

# Billy Truax • 87

TIGHT END • LOUISIANA STATE • 9th YEAR HT: 6-5 • WT: 235 • BORN: 7/15/43 • (D-2 FOR '64)

PRO: Despite being hobbled all season by leg injuries, Truax played the full year alternating with Mike Ditka as one of the Cowboys' "messenger" tight ends. "As slow as I am these



COLLEGE: Truax captained the LSU football team as a 20-yearold senior and earned All-Southeastern Conference honors. He played in the Senior and All-American bowls.

PERSONAL: Billy, his wife Nancy and their children Kimberly (5/26/65), Rick (8/9/67) and Christopher (4/2/69) now live year-round in Dallas. He was born in Gulfport, Miss., and was a four-sport athlete at Holy Cross High School in New Orleans.

## TRUAX'S LOS ANGELES RECORDS

#### TRUAX'S COWBOYS RECORDS

	Pass	Receiv	ina			Pass Receiving					46366
Year		Yds.		Long	TD	Year	No.			Long	TD
1965	6	108	18.0	59	1	1971	15	232	15.5	25	1
1966	29	314	10.8	21	0	CAREER					
1967	37	487	13.2	41	4	TOTALS	195	2409	12.4	54	17
1968	35	417	11.9	22	3						
1969	37	431	11.7	49	5						
1970	36	420	11.7	34	. 3						
TOTA	L5180	21//	12.1	59	16						



# Rodney Wallace • 71

GUARD • NEW MEXICO • 2nd YEAR HT: 6-5 • WT: 255 • BORN: 2/10/49 • (D-10 FOR '71)

PRO: Wallace was a defensive lineman when he reported to the Dallas camp in '71, but after a few weeks was switched to guard and quickly showed an aptitude for the position. "Wallace has

all the size and speed necessary to become a good offensive lineman," says Tom Landry. "He shows real potential."

COLLEGE: A defensive tackle in college, Wallace was named second team All-Western Athletic Conference as a senior.

PERSONAL: Rodney is a native of Pueblo, Colo., where he was an All-State football and basketball player at Central High. He spent the off-season following Super Bowl VI completing work on his degree at New Mexico.



# Mark Washington • 46

CORNERBACK • MORGAN STATE • 3rd YEAR HT: 5-10 • WT: 188 • BORN: 12/28/47 • (D-13 FOR '70)

PRO: A knee injury, kept Washington sidelined for most of 1971, but the Cowboys still believe he can develop into an outstanding cornerback. As a rookie in 1970, Mark returned a kickatouchdown against the Washington Redskins

back. As a rookie in 1970, Mark returned a kickoff 100 yards for a touchdown against the Washington Redskins, intercepted a pass and recovered a fumble — all while seeing only limited duty. COLLEGE: Mark was co-captain of the Morgan State football team as a senior. He intercepted six passes his senior year and had a career total of 15 interceptions.

PERSONAL: Mark, a native of Chicago, lives in Dallas with his wife Linda. He spent the past off-season working for the City of Dallas as a laboratory chemist studying the feasibility of recycling waste water for further use.

## WASHINGTON'S COWBOYS RECORDS

	Pass In	tercept	tions				0	pponer	ts' F	umble	Recov	eries	
Year 1970	No.	Yds.	Avg. 0.0	Long 0	TD		970		No.		Avg. 0.0		TD
					Kicko	ff Retu	rns						
			ear 970		No.	Yds. 242	Avg. 48.4	Long 100	TD				

# Charlie Waters • 41

SAFETY • CLEMSON • 3rd YEAR HT: 6-1 • WT: 193 • BORN: 9/10/48 • (D-3 FOR '70)

PRO: The third year of the Charlie Waters-Cliff Harris battle was expected to continue in 1972 as the two best friends resumed their duel for the starting free safety job. Waters took over

18

24

TOTALS ..... 2

18.0

12.0



from Harris in 1970 when Cliff was called to active duty in the Army, and Charlie led the team in interceptions. Harris regained his position early in the '71 season and Waters had to content himself with returning punts and kickoffs and helping out on the specialty teams. "Harris was the starter last year and did a good job," said Tom Landry, "but I know Waters isn't going to be happy sitting on the bench." Charlie was a quarterback and receiver in college, but during the '70 draft Scout Red Hickey said to Landry, "Tom, I'd take this boy and tell him to start backpedaling. He's a good athlete and he can play defense."

COLLEGE: Waters became Clemson's No. 3 all-time passcatcher in just 15 games as a receiver, grabbing 68 for 1,165 yards.

PERSONAL: Charlie and his wife Mary Ann live in Dallas, where he is a partner in an 800-acre motorcycle camp called On Any Sunday. Waters was an eight-letter athlete (football, baseball and basketball) in high school at North Augusta, S. C.

# WATERS' COWROYS RECORDS

			w	AIEKS	COM	BOYS RECOR	DS				
P	ass In	tercep	tions			Opponents' Fumble Recoveries					
Year 1970	No. 5	Yds.	9.0	Long 20	TD 0	Year 1970	No.	Yds.	Avg. Lo	ng TD 0 0	
TOTALS	7	37 82	18.5	30 30	0	A22	Punt	Retur			
Kickoff Returns						Year 1971	No.	Yds. 109	Avg. Los	ng TD	
Year 1970	No.	Yds.	Avg.	Long	TD	2,3,5,2,3,3,3,3,3,3,3,3,3,3,3,3,3,3,3,3,	•	1.70	A77.000 PF	- Was	



# Claxton Welch • 42

RUNNING BACK • OREGON • 4th YEAR HT: 5-11 • WT: 203 • BORN: 7/3/47 • (D-9 FOR '69)

PRO: With running backs like Walt Garrison, Calvin Hill and Duane Thomas ahead of him, Welch doesn't get many opportunities to show what he can do. But he's always ready when

called upon. "There just isn't time for them to mess with a guy who can't produce when the opportunity, no matter how small, presents itself," he says. "I prepare for every game just like I was going to start." Claxton had his busiest year in 1971, carrying 14 times for 51 yards and a touchdown, and his special team efforts paid off in a safety against the Chicago Bears.

COLLEGE: Welch was bothered by injuries at Oregon, but still

rushed for 525 yards in only six games his senior year.

PERSONAL: Claxton grew up in Portland, Ore., where he now makes his off-season home. He was a high school All-Stater in football and basketball.

## WELCH'S COWBOYS RECORDS

	Rushing						Kickoff Returns						
Year	,	No.			Long	TD	Year No. Yds. Avg. Long Tl	D					
1969	managaran (* )	6	21	3.5	6	0	1969 5 112 22.4 35	0					
1970		5	13	2.6	5	-1	1971 4 105 26.3 39	0					
1971		14	51	3.6	14	1	TOTALS 9 217 24.1 39	0					
TOTA	LS	25	85	3.4	14	2	Opponents' Fumble Recoveries						
		Rec	eiving	1			Year No. Yds. Avg. Long Tl	D					
Year	N	lo.	Yds.	Avg.	Long	TD	1971 2 1 0.5 1	0					
1971		1	-1	-1.0	-1	0							



# Ron Widby • 10

PUNTER • TENNESSEE • 5th YEAR HT: 6-4 • WT: 210 • BORN: 3/9/45 • (D-4 FOR '67)

PRO: Widby's four years with the Cowboys set a team longevity record for punters as he came up with another consistent performance in 1971. Ron averaged 41.6 yards per kick to rank

third in the NFC and eighth in the NFL with his second best seasonlong showing for Dallas. His long punt was 59 yards, but that didn't come close to the 84-yarder he booted as a rookie in 1968. "One day our equipment manager, Jack Eskridge, gave me a tip," says Ron. "He said Sam Baker used to say that anybody could kick with the wind, but that it was a real pro who learned how to kick against it. Ever since then, I have practiced every day only against the wind."

COLLEGE: Widby was the NCAA punting champion as a senior at Tennessee, where he also was an All-America basketball player. PERSONAL: Ron played a year of professional basketball, with

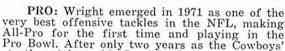
New Orleans of the ABA in 1967, and is a two-handicap golfer. He and his wife Joan and their sons Ronald Scott (11/5/68) and Michael Craig (5/20/71) live in Dallas where Ron sells advertising for Mac Percival Advertising Specialties (Percival is the Chicago Bears place-kicker).

WIDBY'S COWBOYS RECORDS

		Punting			
Year	No.	Yds.	Ava.	Long	Blk.
1968	59	2,415	40.9	84	0
1969	63	2.729	43.3	62	ō
1970	69	2.847	41.3	59	ĭ
1971	56	2,329	41.6	59	i
TOTA	LS247	10,320	41.8	84	2

# Rayfield Wright • 70

TACKLE • FORT VALLEY STATE • 6th YEAR HT: 6-6 • WT: 255 • BORN: 8/23/45 • (D-7 FOR '67)





starting right tackle Rayfield has, according to fellow lineman Ralph Neely, "gone out of sight." Neely adds, "There's nobody can touch him, and I've studied all the offensive tackles in our time." Miami defensive end Jim Riley says, "Rayfield Wright is the best offensive lineman I faced all year. Maybe the best I've ever played against." For three years, Wright was shuffled from tackle to tight end to defensive end and back to tackle. In 1970 he reached the point where a place had to be found for him, and Neely was moved to left tackle after four All-Pro years at the position that now belongs to Wright. "Rayfield is as good as you want to talk about," says Offensive Line Coach Jim Myers. "He is excellent, just excellent. If there's an offensive tackle in the league as good, I don't know about him. Rayfield is a great leader (offensive co-captain), an excellent young man, just everything." Wright is known for his positive attitude. "I feel I'm one of the top tackles," he says. "I'm not trying to brag, I just have a lot of confidence in myself. I want people to notice me as one of the best."

COLLEGE: Wright was a track, football and basketball letterman at Fort Valley State in Georgia, making All-Conference in the latter two sports. He played several positions on the football team, including defensive back. In track, he ran a 50 flat 440.

PERSONAL: Rayfield was born in Griffin, Ga., and now makes his home in Dallas with his wife Andrea and their son LaRay Adrian (3/25/72). Rayfield spent the off-season in a management training program with the National Bank of Commerce in Dallas.

### WRIGHT'S COWBOYS RECORDS

Rushing					Receiving							
Year			Yds.		Long	TD	Year	No.	Yds.	Avg.	Long	TD
1968		. 1	-10 -	-10.0	_	0	1968	. 1	15	15.0	15	- 1
							1969	. 1	12	12.0	12	0
							TOTALC	2	27	12 5	15	1

# THE ROOKIES





AMMAN

BABINECZ

AMMAN, RICHARD • Defensive End • Florida State
Ht: 6-5 • Wt: 234 • Born: 9/21/50 • D-10 for '72

Amman was a two-year starter for Florida State at defensive tackle, but was to be tried at defensive end in the Cowboys' camp. He impressed scouts with his speed, and was thought to have the frame to put on muscle for NFL competition. "Attitude, strength, hustle, size," were listed as Amman's major assets.

BABINECZ, JOHN • Linebacker • Villanova Ht:. 6-1 • Wt: 222 • Born: 7/27/50 • D-2B for '72

The Cowboys hoped Babinecz (pronounced Babi-NEZ) would be able to provide depth for their veteran corps of linebackers, and eventually move into a starting job. "He's a great competitor," said Cowboys Scout Red Hickey. "He's aggressive and tough, and he will pay the price to win." Babinecz spent much of his spare time in college working with crippled children in the Philadelphia area.

BATEMAN, MARV • Punter-Kicker • Utah
Ht: 6-4 • Wt: 213 • Born: 4/5/50 • D-3B for '72

Bateman led the nation in punting in both 1970 and 1971, averaging 48.1 yards per kick in '71. He also was a placekicker at Utah, hitting six of eight extra point attempts and four of 10 field goal tries in '71. He can punt left-footed as well as right-footed. "Left-footed I kick 35 to 40 yards," said Bateman.

BOLDEN, CHARLES • Defensive Back • Iowa Ht: 6-3 • Wt: 195 • Born: 1/19/49 • D-6 for '72

Bolden was something of a "sleeper" selection by the Cowboys. He played at Iowa for a couple of years, but was a member of the semi-pro Quad Cities team in 1971. Still, the scouts believed his size and 4.5-4.6 speed made him a good prospect as a defensive back.

COLEMAN, RALPH • Linebacker • North Carolina A&T
Ht: 6-4 • Wt: 216 • Born: 8/31/50 • D-8 for '72

Speed and agility were considered Coleman's biggest assets at North Carolina A&T. Probably the fastest linebacker drafted by the Cowboys, his big play ability was noted by the scouts. Coleman's college coach, Hornsby Howell, assists the Cowboys each summer in training camp at California Lutheran College in Thousand Oaks.

FUGETT, JEAN • Tight End • Amherst
Ht: 6-3 • Wt: 219 • Born: 12/16/51 • D-13 for '72

Fugett was the leading receiver and scorer for Amherst in 1971,







COLEMAN



KEARNEY



KELLER



LEONARD

catching 39 passes for 635 yards and nine touchdowns and earning Little All-America honors. He was one of, if not the, youngest players in NFL camps in '72 — just 20 when he reported to the Cowboys.

HARRIS, JIMMY • Wide Receiver • Ohio State
Ht: 5-10 • Wt: 180 • Born: 4/18/50 • D-12 for '72
Harris' sprinter speed (9.4 in the 100, 6.1 in the 60) convinced
the Cowboys to draft him despite his modest football statistics at
Ohio State where he caught nine passes for 200 yards in 1971.

KEARNEY, TIM • Linebacker • Northern Michigan Ht: 6-2 • Wt: 225 • Born: 11/5/50 • D-4A for '72

A three-year starter at Northern Michigan, Kearney hails from the same Kingsford, Mich., high school that sent Dave Manders to Michigan State and ultimately to the Cowboys. Kearney (pronounced KAR-ney) earned second team Little All-America honors in college. His aggressiveness was noted by Cowboys scouts. "He misses tackles sometimes trying to kill the ball carrier," read one report.

KELLER, MIKE

• Linebacker

• Michigan

Ht: 6-4

• Wt: 221

• Born: 12/13/49

• D-3A for '72

A defensive end at Michigan, Keller was to be given a shot at linebacker for the Cowboys. His size and speed made him well-suited for the latter position in the pros. Scouts praised Keller for "very good quickness, agility, balance, coordination and body control." Mike was a three-year college regular and a two-time All-Big Ten choice.

Ht: 6-4 • Wt: 244 • Born: 4/28/49 • D-11 for '72
Leonard was the Cowboys' second 1972 pick from his Greensboro,
N. C., school, and the Cowboys liked his size and quickness. He was
the only interior offensive lineman drafted by Dallas in '72.

LONGMIRE, SCOOTER

Ht: 6-1

Longmire was the only quarterback drafted by the Cowboys in 1972. Redshirted for a year after transferring from Michigan State, he passed for more than 1,700 yards and 14 touchdowns in two seasons at Utah. Longmire was drafted by the Cincinnati Reds after setting records in baseball and football in high school at Tracy, Calif.

McKEE, CHARLES • Wide Receiver • Arizona
Ht: 6-2 • Wt: 199 • Born: 2/2/50 • D-2C for '72
A big pass catcher with 4.6 speed, McKee's scouting report read,



McKEE



NEWHOUSE



B. THOMAS



WEST



ZAPIEC

"Great hands, makes everything look easy, very dangerous bomb threat, smart and can learn." McKee led Arizona in receiving and scoring in "71 with 43 receptions for 854 yards and five touchdowns, and had a career total of 24 touchdown receptions.

NEWHOUSE, ROBERT • Running Back • Houston
Hr: 5-10 • Wr: 202 • Born: 1/9/50 • D-2A for '72

"Based on pure running ability, we felt Newhouse was probably the best back in the draft," said the Cowboys' Red Hickey. "When it came to a choice between him and (No. 1 pick) Bill Thomas, we went with the big back, but we were mighty happy when Newhouse was still there in the second round." Newhouse rushed for 2,961 yards in his career at Houston, a 6.4 average, and scored 19 touchdowns. Asked if his height were a handicap, he replied, "I'm not going to grow an inch, but maybe I can play a little bigger than I am."

THOMAS, BILL • Running Back • Boston College
Ht: 6-2 • Wt: 225 • Born: 8/7/49 • D-1 for '72

"He's another big back like Duane Thomas and Calvin Hill," said Tom Landry. "He has comparable speed (4.6 in the 40) and he's strong." Thomas was bothered by injuries at Boston College, primarily a dislocated shoulder that sidelined him for all but four games of his junior season. His statistics were not overwhelming (598 rushing yards for a 5.0 average as a senior, 931 and 4.5 for his career), but the Cowboys felt his potential was worth a No. 1 pick.

WEST, ROBERT • Wide Receiver • San Diego State
Ht: 6-4 • Wt: 218 • Born: 10/3/50 • D-4B for '72

"When this fellow grabs the ball and turns upfield," said Red Hickey, "that secondary better be loose. He can really motor." West caught only 11 passes in 1971 for 265 yards (a 24.1 average) and two touchdowns, but his size and 4.6 speed convinced the Cowboys he was worth a closer look.

ZAPIEC, CHARLES • Linebacker • Penn State
Ht: 6-2 • Wt: 222 • Born: 7/1/49 • D-4C for '72

An offensive guard for two seasons at Penn State, Zapiec switched to linebacker in his senior year and that's where the Cowboys intended to use him. "We are always saying we want players who think in terms of 'we and us' rather than 'I and me,'" said Penn State Coach Joe Paterno. "That fits Zapiec perfectly." Zapiec (pronounced ZAY-peck) was a science major in college and a frequent member of the athletic honor roll.

# How The Cowboys Were Built

NOTE: There were 49 players active with the Cowboys in 1971. Here is a look at how those 49 were acquired.

# FROM THE DRAFT:

1961—Bob Lilly (1st, TCU).

1962-George Andrie (6th, Marquette). 1963-Lee Roy Jordan (1st, Alabama).

1964-Mel Renfro (2nd, Oregon); \*Bob Hayes (7th, Florida A&M); \*Roger Staubach (10th, Navy).

1965—Craig Morton (1st, California); Jethro Pugh (11th, Elizabeth City State).

1966-John Niland (1st. Iowa); Walt Garrison (5th, Oklahoma State).

1967—Rayfield Wright (7th, Fort Valley State). 1968—Blaine Nye (5th, Stanford); D. D. Lewis (6th, Mississippi State); Larry Cole (16th, Hawaii).

1969—Calvin Hill (1st, Yale); Richmond Flowers (2nd, Tennessee);

Tom Stincic (3rd, Michigan); Claxton Welch (9th, Oregon). 1970—Duane Thomas (1st, West Texas State); Margene Adkins (2nd, Henderson J.C.); Charlie Waters (3rd, Clemson); John Fitzgerald (4th, Boston College); Pat Toomay (6th, Vanderbilt); Joe Williams (12th, Wyoming); Mark Washington (13th, Morgan State).

1971—Tody Smith (1st, Southern California); Ike Thomas (2nd, Bishop); Bill Gregory (3rd, Wisconsin); Rodney Wallace

(10th, New Mexico).

\*—Drafted as a future.

# SIGNED AS FREE AGENTS:

1962-Cornell Green (Utah State).

1963-Dave Edwards (Auburn).

1964—Dave Manders (Michigan State). 1965-Dan Reeves (South Carolina).

1968-Ron Widby (Tennessee, August 1967).

1969-Reggie Rucker (Boston U.). 1970-Cliff Harris (Quachita).

1971-Toni Fritsch (Vienna, Austria); Forrest Gregg (SMU).

# **OBTAINED IN TRADES:**

1961—Chuck Howley (West Virginia, from Chicago Bears).

1965—Ralph Neely (Oklahoma, from Baltimore Colts). 1968—Mike Clark (Texas A&M, from Pittsburgh Steelers).

1969-Mike Ditka (Pittsburgh, from Philadelphia Eagles).

1970-Herb Adderley (Michigan State, from Green Bay Packers).

1971—Lance Alworth (Arkansas, from San Diego Chargers); Lee Roy Caffey (Texas A&M, from Chicago Bears); Tony Liscio (Tulsa, from San Diego Chargers); Gloster Richardson (Jackson State, from Kansas City Chiefs); Don Talbert (Texas, from New Orleans Saints); Billy Truax (Louisiana State, from Los Angeles Rams).

# **Cowboys All-Time Roster**

Adderley, Herb, CB, Michigan State, 1970-71 Adkins, Margene, WR, Henderson J.C., 1970-71
Alworth, Lance, WR, Arkansas, 1971
Andrie, George, DE, Marquette, 1962-71
Asher, Bob, T, Vanderbilt, 1970
Babb, Gene, LB-RB, Austin College, 1960-61
Baker, Sam, P-K, Oregon State, 1962-63
Barnes, Gary, WR, Clemson, 1963
Baynham, Craig, RB, Georgia Tech, 1967-69
Belden, Bob, QB, Notre Dame, 1969-70
Bercich, Bob, S, Michigan State, 1960-61
Bishop, Don, CB, City College of Los
Angeles, 1960-61
Boeke, Jim, T, Heidelberg, 1964-67 Augeies, 1760-61 Boeke, Jim, T, Heidelberg, 1964-67 Borden, Nate, DE, Indiana, 1960-61 Braatz, Tom, LB, Marquette, 1960 Bradfute, Byron, T, Southern Mississippi, 1960-61 Brock, Clyde, DT, Utah State, 1962-63 Brown, Otto, CB-S, Prairie View, 1969 Bullocks, Amos, RB, Southern Illinois, Bullocks, Amos, RB, Southern Illinois, 1962-64
Burkett, Jackie, LB, Auburn, 1968-69
Burkett, Bill, S, Chattanooga, 1960
Caffey, Lee Roy, LB, Texas A&M, 1971
Clark, Mike, K, Texas A&M, 1968-71
Clark, Mike, K, Texas A&M, 1968-71
Clark, Phil, CB-S, Northwestern, 1967-69
Clark, Phil, CB-S, Northwestern, 1967-67
Cole, Larry, DE, Hawaii, 1968-71
Colvin, Jim, DT, Houston, 1964-66
Cone, Fred, K, Clemson, 1960
Connelly, Mike, C, Utah State, 1960-67
Connad, Bobby Joe, WR, Texas A&M, 1969
Cronin, Gene, DE, Pacific, 1960
Cvercko, Andy, G, Northwestern, 1961-62
Davis, Donnie, WR, Southern, 1962
Davis, Donnie, WR, Southern, 1962
Davis, Sonny, LB, Baylor, 1961
Deters, Harold, K, North Carolina St., 1967
Dial, Buddy, WR, Rice, 1964-66
Dickson, Paul, T, Baylor, 1960
Diehl, John, DT, Virginia, 1965
Ditka, Mike, TE, Pittsburgh, 1969-71 Ditka, Mike, TE, Pittsburgh, 1969-71 Doelling, Fred, S, Pennsylvania, 1960 Donohue, Leon, G. San Jose State, 1965-67 Doran, Jim, WR, Iowa State, 1960-61 Douglas, Merrill, RB, Utah, 196! Dowdle, Mike, RB-LB, Texas, 1960-62 Dugan, Fred, WR, Dayton, 1960 Dunn, Perry Lee, RB, Mississippi, 1964-65 Dupre, L. G., RB, Baylor, 1960-61 East, Ron, DT, Montana State, 1967-70 Edwards, Dave, LB, Auburn, 1963-71 Falls, Mike, G. Minnesota, 1960-61 Fisher, Ray, T, Eastern Illinois, 1960 Fitzgerald, John, G-C, Boston College, Folkins, Lee, TE, Washington, 1962-64 Flowers, Richmond, S. Tennessee, 1969-71 Franckhauser, Tom, CB, Purdue, 1960-61 Frank, Bill, T. Colorado, 1964

Fritsch, Toni, K, Vienna, Austria, 1971 Frost, Ken, DT, Tennessee, 1961-62 Fry, Bob, T, Kentucky, 1960-64 Gaechter, Mike, S, Oregon, 1962-69 Garrison, Walt, RB, Oklahoma State, 1966-71 Gent, Pete, WR-TE, Michigan State, 1964-68 GIDDS, Sonny, QB, Texas Christian, 1963 Gonzaga, John, DE, no college, 1960 Granger, Charlie, T, Southern, 1961 Green, Allen, P-K, Mississippi, 1961 Green, Cornell, CB-S, Utah State, 1962-71 Gregg, Forrest, G-T, Southern Methodist, Gregory, Bill, DT, Wisconsin, 1971 Gregory, Glynn, WR-CB-S, Southern Methodist, 1961-62 Grottkau, Bob, G, Oregon, 1961 Guy, Buzz, G, Duke, 1960 Hagen, Halvor, C-G, Weber State, 1969-70 Hansen, Wayne, LB, Texas Western, 1960 Harris, Cliff, S. Ouachita, 1970-71 Harris, Jim, S. Oklahoma, 1961 Hayes, Bob, WR, Florida A&M, 1965-71 Hayes, Wendell, RB, Humboldt State, 1963 Hays, Harold, LB, Southern Mississippi, 1963-67 Healy, Don, DT, Maryland, 1960-61 Heinrich, Don, QB, Washington, 1960 Herchman, Bill, DT, Texas Tech, 1960-61 Hill, Calvin, RB, Yale, 1969-71 Homan, Dennis, WR, Alabama, 1968-70 Houser, John, C-G, Redlands, 1960-61 Howley, Chuck, LB, West Virginia, 1961-71 Howton, Bill, WR, Rice, 1960-63 Hoyem, Lynn, C-G, Long Beach State, 1962-63 Humphrey, Buddy, QB, Baylor, 1961 Husmann, Ed, DT, Nebraska, 1960 Isbell, Joe Bob, G. Houston, 1962-65 Johnson, Mike, CB, Kansas, 1966-69 Johnson, Mitch, G. UCLA, 1965 Jordan, Lee Roy, LB, Alabama, 1963-71 Kiner, Steve, LB, Tennessee, 1970 Kowalczyk, Walt, RB, Michigan State, 1960 Kupp, Jake, G. Washington, 1964-65 LeBaron, Eddie, QB, Pacific, 1960-63 Lewis, D. D., LB, Mississippi State, 1968-71 Lewis, Woodley, WR, Oregon, 1960 Lilly, Bob, DE-DT, Texas Christian, 1961-71 Liscio, Tony, T. Tulsa, 1963-64, 1966-71 Livingston, Warren, CB, Arizona, 1961-66 Lockett, J. W., RB, Central (Okla.) State, 1961-62 Logan, Obert, S. Trinity (Tex.), 1965-66 Long, Bob, LB, UCLA, 1962 Lothridge, Billy, P-QB, Georgia Tech, 1964 Maegle, Dick, S, Rice, 1961 Manders, Dave, C. Michigan State, 1964-66, 1968-71 Marsh, Amos, RB, Oregon State, 1961-64

1000

Mathews, Ray, WR, Clemson, 1960 McCreary, Bob, T, Wake Forest, 1961 McDaniels, David, WR, Mississippi Valley, 1968

McDonald, Tommy, WR. Oklahoma, 1964 McIlhenny, Don. RB. Southern Methodist.

Memmelaar, Dale, G. Wyoming, 1962-63 Meredith, Don. QB, Southern Methodist,

1960-68 Meyers, John, DT, Washington, 1962-63 Mooty, Jim, CB, Arkansas, 1960 Morton, Craig, QB, California, 1965-71 Murchison, Ola Lee, WR, Pacific, 1961 Neely, Ralph, G-T, Oklahoma, 1965-71 Niland, John, G, Iowa, 1966-71 Nolan, Dick, S, Maryland, 1962 Norman, Pettis, TE, J. C. Smith, 1962-70 Norton, Jerry, S., Southern Methodist, 1962 Nutting, Ed. T. Georgia Tech. 1963 Nye, Blaine, G. Stanford, 1968-71 Overton, Jerry, S. Utah, 1963 Patera, Jack, LB, Oregon, 1960-61 Perkins, Don, RB, New Mexico, 1961-68 Poimboeuf, Lance, K. Southwestern (La.).

Porterfield, Garry, DE, Tulsa, 1965 Pugh, Jethro, DT, Elizabeth City St., 1965-71

Putnam, Duane, G, Pacific, 1960 Randle, Sonny, WR, Virginia, 1968 Reese, Guy, DT, Southern Methodist, 1962-63

Reeves, Dan, RB, South Carolina, 1965-71 Renfro, Mel, CB-S, Oregon, 1964-71 Rentzel, Lance, WR, Oklahoma, 1967-70 Rhome, Jerry, QB, Tulsa, 1965-68 Richardson, Gloster, WR, Jackson State,

Ridgway, Colin, P-K, Lamar Tech, 1965 Ridlon, Jim, S. Syracuse, 1963-64 Roach, John, QB, Southern Methodist, 1964 Rucker, Reggie, WR, Boston U., 1970-71 Sandeman, Bill, DT, Pacific, 1966 Schoenke, Ray, T, Southern Methodist, 1963-64

Sherer, Dave, P. Southern Methodist, 1960 Shy, Les, RB, Long Beach State, 1966-69 Simmons, Dave, LB, Georgia Tech, 1968 Smith, J. D., RB, North Carolina A&T, 1965-66

1965-66
Smith, Jim Ray, G-T, Baylor, 1963-64
Smith, Jim Ray, G-T, Baylor, 1963-64
Smith, Tody, DE, Southern California, 1971
Staubach, Roger, QB, Navy, 1969-71
Stephens, Larry, DE, Texas, 1963-67
Stiger, Jim, RB, Washington, 1963-65
Stincic, Tom, LB, Michigan, 1969-71
Stokes, Sims, WR, Northern Arizona, 1967
Stynchula, Andy, DE, Penn State, 1968
Talbert, Don, DE-T, Texas, 1962, 1965, 1971
Thomas, Duane, RB, West Texas State, 1970-71

Thomas, Ike, CB, Bishop, 1971
Toomay, Pat, DE, Vanderbilt, 1970-71
Toomay, Willie, DE, Tulsa, 1966-68
Truax, Billy, TE, Louisiana State, 1971
Tubbs, Jerry, LB, Oklahoma, 1960-67
Van Raaphorst, Dick, K, Ohio State, 1964
Villanueva, Danny, P-K, New Mexico State, 1965-67

Walker, Malcolm, C, Rice, 1966-69 Wallace, Rodney, G, New Mexico, 197 Washington, Mark, CB, Morgan State, 1970-71

Waters, Charlie, S, Clemson, 1970-71 Wayt, Russell, LB, Rice, 1965 Welch, Claxton, RB, Oregon, 1969-71 Whitfield, A. D., RB, North Texas State,

Whittingham, Fred, LB, California Poly, 1969

Widby, Ron, P. Tennessee, 1968-71 Wilbur, John, T, Stanford, 1966-69 Williams, Joe, RB, Wyoming, 1971 Wisener, Gary, WR, Baylor, 1960 Wright, Rayfield, TE-T, Fort Valley St., 1967-71

Youmans, Maury, DE, Syracuse, 1964-65

# **Honor Roll by Colleges**

Alabama 2; Arizona 1; Arkansas 2; Auburn 2; Austin College 1; Baylor 6; Bishop 1; Boston U. 1; California 1; California Poly 1; Central, Okla., State 1; Chattanoga 1; City College of Los Angeles 1; Clemson 4; Colorado 2; Dayton 1; Duke 1; Eastern Illinois 1; Elizabeth City State 1; Florida A&M 1; Fort Valley State 1; Georgia Tech 4; Hawaii 1; Heidelberg 1; Henderson J.C. 1; Houston 2; Humboldt State 1; Indiana 1; Iowa State 1; Iowa 1; Jackson State 1; Johnson C. Smith 1; Kansas 1; Kentucky 1; Lamar Tech 1; Long Beach State 2; Louisiana State 1; Marquette 2; Maryland 3; Michiqan 1; Michigan State 5; Minnesota 1; Mississippi 2; Mississippi State 1; Mississippi Valley 1; Montana State 1; Morgan State 1; Naval Academy 1; Nebraska 1; New Mexico 2; New Mexico State 1; North Carolina A&T 1; North Carolina State 1; North Texas State 1; Northern Arizona 1; Northwestern 2; Notre Dame 1; Ohio State 1; Oklahoma State 1; Oklahoma 5; Oregon 6; Oregon State 2; Ouachita 1; Pacific, Calif. 5; Pacific, Ore. 1; Penn State 1; Pennsylvania 1; Pitsburgh 1; Prairie View 1; Purdue 1; Redlands 1; Rice 5; San Jose State 1; Southern Mississippi 2; Southern U. 2; Southern Mississippi 3; Vanderbilt 2; Virginia 2; Wake Forest 1; Washington 5; Weber State 1; West Texas State 1; West Virginia 1; Wisconsin 1; Wyoming 1; Yale 1.

# **Cowboys All-Time Draft**

## 1961 (Drafted 1st)

1. (A) NO CHOICE

Choice traded along with sixth choice to Washington for EDDIE LeBARON, QB, College of Pacific, 5-7. 160

1. (B) BOB LILLY

T, Texas Christian University, 6-5, 242 — Choice from Cleveland for first round pick in 1962.

2. E. J. HOLUB LB, Texas Tech, 6-4, 218 (went

3. STEW BARBER

G. Penn State, 6-3, 230 (went to

4. SONNY DAVIS E. Baylor, 6-2, 210.

5. NO CHOICE

Choice traded to San Francisco for GENE BABB, FB, Austin College, 6-3, 220.

6. NO CHOICE

Choice traded, along with first choice, to Washington for Le-BARON.

7. ART GILMORE

HB, Oregon State, 6-0, 200.

8. DON TALBERT T, Texas, 6-5, 220.

9. GLENN GREGORY HB, SMU, 6-2, 195.

10. NO CHOICE

Choice traded to Green Bay for FRED CONE, FB-K, Clemson, 5-11, 198.

11. NORRIS STEVENSON HB, Missouri, 6-1, 205.

12. LOWNDES SHINGLER QB, Clemson, 6-1, 205.

13. DON GOODMAN

HB, Florida, 6-0, 200. 14. BILL SHAW T, Georgia Tech, 6-3, 222 (went

to AFL). 15. JULIUS VARNADO

T, San Francisco State, 6-4, 220 (went to AFL). 16. JERRY STEFFEN

HB, Colorado, 6-0, 190.

17. EVEREIT CLOUD HB, Maryland, 6-0, 190.

18. RANDY WILLIAMS HB. Indiana, 6-3, 208.

19. LYNN HOYEM

C, Long Beach State, 6-4, 225. 20. JERRY MORGAN

QB, Iowa State, 6-3, 195.

## 1962 (Drafted 4th)

1. NO CHOICE Choice traded to Cleveland for first round pick in 1961 when Cowboys picked BOB LILLY.

2. SONNY GIBBS\* QB, TCU, 6-7, 225. 3. (A) NO CHOICE Choice to Chicago for DON MERE-DITH, QB, SMU, 6-3, 200.

3. (B) BOBBY PLUMMER G, TCU, 6-2, 235 — Choice from Cleveland for DUANE PUTNAM, G, College of Pacific, 6-0, 221.

4. NO CHOICE

Choice to San Francisco for BILL HERCHMAN, DT, Texas Tech, 6-1, 240

5. NO CHOICE Choice to Los Angeles for JIMMY HARRIS, DB, Oklahoma, 6-1, 184.

6. (A) DONNIE DAVIS

E, Southern University, 6-2, 235.

6. (B) GEORGE ANDRIE E, Marquette, 6-7, 247 — Choice and ALLEN GREEN from New York for FRED DUGAN.

7. NO CHOICE Choice to Los Angeles for JOHN HOUSER, G, Redlands U., 6-4,

8. KEN TUREAUD

245

B, Michigan, 6-1, 198.

9. NO CHOICE Choice to Baltimore for DON PERKINS, RB, New Mexico, 5-10,

10. JOHN M. LONGMEYER G, Southern Illinois, 6-3, 230.

11. LARRY HUDAS E, Michigan State, 6-4, 208.

12. NO CHOICE Choice to Green Bay for STEVE MEILINGER, E, Kentucky, 6-2.

13. ROBERT MOSES E, Texas, 6-3, 211.

230.

14. HAROLD HAYS\* G, Southern Mississippl, 6-3, 218.

15. GUY REESE

T, SMU, 6-5, 238. 16. ROBERT JOHNSTON

T, Rice, 6-4, 215. 17. RAY JACOBS

T, Howard Payne, 6-3, 265 (went to AFL).

18. DAVE CLOUTIER\* Maine, 6-0, 195 (went to

B, M AFL). 19. PAUL HOLMES

T, Georgia, 6-5, 220.

20. AMOS BULLOCKS B, Southern Illinois, 6-1, 197.

## 1963 (Drafted 6th)

1. LEE ROY JORDAN

LB, Alabama, 6-2, 210. 2. NO CHOICE

Choice traded, along with ninth choice, to Chicago for CHUCK HOWLEY, LB, West Virginia, 6-2,

3. JIM PRICE LB, Auburn, 6-3, 225.

4. WHALEY HALL\*

G, Mississippi, 6-3, 230.

5. NO CHOICE

Choice traded to New York for DICK NOLAN, DB, Maryland, 6-1.

6. NO CHOICE

Choice traded to Green Bay for JOHN SUTRO, 6-4, 245.

7. MARY CLOTHIER

Kansas, 6-4, 220. 8. NO CHOICE

Choice traded to Green Bay for LEE FOLKINS, E, Washington, 6-5. 220.

9. NO CHOICE

Choice traded to Chicago. 10. ROD SCHEYER

T, Washington, 6-2, 220.

11. RAY SCHOENKE SMU, 6-3, 225.

12. BILL PERKINS

B. Iowa, 6-2, 218 13. PAUL WICKER®

T, Fresno State, 6-5, 248.

14. LOU CLOCK LB, Boston College, 6-2, 225.

15. JERRY OVERTON

B. Utah. 16. DENNIS GOLDEN

T, Holy Cross, 6-4, 235. 17. ERNEST PARKS\*

G, McMurry, 6-4, 230 (went to AFL).

18. BILL FRANK T, Colorado, 6-4, 250.

19. JIM STIGER B. Washington, 5-11, 195.

20. TOMMY LUCAS E. Texas, 6-3, 218.

# 1964 (Drafted 4th)

1. NO CHOICE Choice traded to Pittsburgh for BUDDY DIAL, FL, Rice, 6-1, 195.

2. MEL RENFRO B, Oregon, 6-0, 195.

3. NO CHOICE

Choice traded to Los Angeles for BOB LONG and JOHN MEYERS.

4. PERRY LEE DUNN B, Mississippi, 6-2, 205.

5. NO CHOICE

Choice traded to Green Bay for GARY BARNES, Clemson, 6-4, 210

6. (A) BILLY LOTHRIDGE QB, Georgia Tech, 6-1, 188.

6. (B) JIM CURRY E, Cincinnati, 6-4, 215 — Choice from Cleveland for ANDY CVERC-

6. (C) JIMMY EVANS Texas Western, 6-1, 194 -

Choice from Green Bay for JERRY NORTON.

7. BOB HAYES\* WR, Florida A & M, 5-11, 189.

8. AL GEVERINK

B, UCLA, 6-2, 190. 9. JAKE KUPP

E. Washington, 6-3, 215.

10. ROGER STAURACH®

QB, Navy, 6-2, 190. 11. BOBBY CRENSHAW G, Baylor, 6-3, 230 (went to

12. JOHNNY NORMAN E, Northwestern Louisiana, 6-1,

13. JERRY RHOME QB, Tulsa, 6-0, 185.

14. JIM WORDEN LB, Wittenberg,

15. BILL VAN BURKLEO

B. Tulsa, 5-11, 185.

Pittsburgh, 6-2, 222. 17. HARRY ABELL E, Missouri, 6-3, 212 (went to AFL)

18. NO SELECTION

Player chosen not eligible. 19. H. D. MURPHY

B, Oregon, 6-0, 190. 20. JOHN HUGHES LB. SMU, 6-2, 220.

> 1965 (Drafted 5th)

1. CRAIG MORTON QB, California, 6-4

2. MALCOLM WALKER LB. Rice, 6-4, 245.

3. NO CHOICE

Choice traded to Green Bay (who traded it to New York) for JOHN ROACH, QB, SMU, 6-3, 205.

4. (A) JIM SIDLE B, Auburn, 6-2, 215.

4. (B) BOB SVIHUS T, USC, 6-4, 240 (went to AFL)

— Choice from Detroit for SONNY GIBBS

5. ROGER PETTEE LB, Florida, 6-4, 230.

6. SONNY UTZ RB, VPI, 5-11, 215.

7. BRIG OWENS

B, Cincinnati, 5-11, 183.

8. RUSSELL WAYT LB, Rice, 6-4, 235.

9. JIM ZANIOS FB, Texas Tech, 6-0, 215.

10. GAYLON McCOLLOUGH C. Alabama, 6-3, 215.

11. JETHRO PUGH T, Elizabeth City State, 6-6, 255.

12. ERNIE KELLERMAN QB, Miami (Ohio), 6-0, 175.

13. JACK SCHRAUB E, California, 6-6, 210.

14. GARY PORTERFIELD E, Tulsa, 6-3, 235.

15. GENE FOSTER B, Arizona State, 6-0, 195 (went to AFL).

DOUG McDOUGAL E, Oregon State, 6-4, 228.

17. MITCH JOHNSON T, UCLA, 6-4, 245.

18. MARTIN AMSLER T. Evansville, 6-5, 250

19. MARV RETTENMUND HB, Ball State, 5-10, 195 (did not play).

20. RON BARLOW®

T, Kansas State, 6-2, 230.

1966 (Drafted 5th)

1. JOHN NILAND

G, Iowa, 6-3, 245.

2. WILLIE TOWNES\* DE, Tulsa, 6-5, 265.

3. NO CHOICE Choice to San Francisco for LEON DONOHUE, G. San Jose State.

4. NO CHOICE

Choice to Baltimore for RALPH NEELY, T, Oklahoma, 6-6, 252. 5. (A) NO CHOICE

Choice to San Francisco for J. D. SMITH, RB, North Carolina A & T. 6-1, 206.

5. (B) WALT GARRISON
RB, Oklahoma State, 6-0, 209—
Choice from Baltimore thru Detroit for AMOS MARSH.

6. BOB DUNLEVY E, West Virginia, 6-4, 195.

7. ART ROBINSON Florida A & M, 6-0, 208. 8. DON KUNIT

RB. Penn State, 6-2, 200. 9. DARRELL ELAM

FL, West Virginia Tech, 6-2, 189. 10. MASON MITCHELL

RB, Washington, 6-1, 170. 11. AUSTIN DENNEY®

, Tennessee, 6-2, 225. 12. (A) LES SHY RB, Long Beach State, 6-1, 200

— Choice from Pittsburgh for LEE **FOLKINS** 

12. (B) CRAIG BAYNHAM\* RB, Georgia Tech, 6-1, 200.

13. RONNIE LAMB B. South Carolina, 6-2, 216.

14. LEWIS TURNER RB, Norfolk State, 6-2, 183. 15. MARK GARTUNG®

DT, Oregon State, 6-4, 255. 16. TOM PIGGEE

RB, San Francisco State, 5-11, 17. GEORGE ALLEN T, West Texas State, 6-7, 245 (went to AFL).

18. STEVE ORR

DT, Washington, 6-4, 230. 19. BYRON JOHNSON

E, Central Washington State, 6-5,

20. LOU HUDSON FL, Minnesota, 6-5, 220 (pro basketball).

> 1967 (Drafted 23rd)

1. NO CHOICE

Choice given along with second and two fifths, to Houston for RALPH NEELY, T, Oklahoma, 6-6, 265,

2. NO CHOICE NEELY trade.

3. PHIL CLARK

DB, Northwestern, 6-2, 207.

4. CURTIS MARKER G, Northern Michigan, 6-2, 253. 5. (A) NO CHOICE

Choice and JIM STEFFEN from Washington for BRIG OWENS, MITCH JOHNSON & JAKE KUPP: NEELY trade

5. (B) NO CHOICE Choice from Cleveland for JOE BOB ISBELL: NEELY trade.

5. (C) NO CHOICE Choice to Green Bay for HENRY GREMMINGER.

6. SIMS STOKES

E, Northern Arizona, 6-1, 198.
7. RAYFIELD WRIGHT T. Ft. Valley State, 6-7, 235.

8. STEVE LAUB

QB. Illinois Wesleyan, 6-1, 190. 9. BYRON MORGAN

DB, Findlay (Ohio), 6-3, 212.

RB, Tennessee A&I, 5-8, 210.

11. PAT RILEY

E, Kentucky, 205 (pro basketball).

12. HAROLD DETERS

K, North Carolina State, 6-0,

13. AL KERKIAN DE, Akron, 6-6, 235. 14. TOM BOYD

Tarleton State, 6-3, 250.

15. LEAVIE DAVIS DB, Edward Waters College (Flori-6-4, 210

16. PAUL BROTHERS HB, Oregon State, 6-1, 195 (went to Canada).

17. GEORGE ADAMS LB, Morehead State (Kentucky), 6-2, 218.

1968 (Drafted Alternately 20th. 19th. 21st)

1. DENNIS HOMAN ∆labama.

2. DAVID McDANIELS

E, Mississippi Valley, 6-4, 200. (A) NO CHOICE Choice to Minnesota for LANCE RENTZEL, Oklahoma.

3. (B) ED HARMON LB, Louisville, 6-4, 246 — Choice from Chicago for AUSTIN DEN-NEY and MAC PERCIVAL.

4. (A) NO CHOICE Choice to New Orleans for LARRY STEPHENS, Texas.

4. (B) JOHN DOUGLAS

LB, Missouri, 6-2, 215 — Choice from New York for JIM COLVIN, Houston 5. BLAINE NYE

G, Stanford, 6-4, 255.

6. D. D. LEWIS

LB, Mississippi State, 6-1, 210. 7. BOB TAUCHER

T, Nebraska, 6-4, 8. FRANK BROWN

DE. Albany (Ga.) State, 6-3, 249.

9. KEN KMIEC

DB, Illinois, 6-2, 187.

10. BEN OLISON FL. Kansas, 6-1, 170.

11. RON SHOTTS RB, Oklahoma, 6-0, 206 (did not play).

12. WILSON WHITTY

LB, Boston University, 6-3, 224. 13. CARTER LORD

TE, Harvard, 6-2, 214.

14. RON WILLIAMS DB, West Virginia, 6-2, 190 (pro basketball).

15. TOMMY LUNCEFORD

P, Auburn, 6-2, 202. 16. LARRY COLE

DE, Hawali, 6-5, 17. GEORGE NORDGREN RB, Houston, 6-0, 200.

# 1969 (Drafted Alternately 24th, 23rd, 22nd)

1. CALVIN HILL

RB, Yale, 6-3, 230. 2. RICHMOND FLOWERS Tennessee.

3. (A) TOM STINCIC LB, Michigan, 6-2, 226.

3. (B) HALVOR HAGEN DE, V Choice Weber State, 6-5, 250 --ice from San Francisco for HAROLD HAYS.

4. NO CHOICE Choice to New Orleans for DAVE SIMMONS.

5. (A) NO CHOICE Choice to Baltimore for ANDY STYNCHULA.

5. (B) CHUCK KYLE LB, Purdue, 6-1, 220 — Choice from Los Angeles for COY BACON.

6. RICH SHAW

FL, Arizona State, 6-4, 205. 7. LARRY BALES

WR, Emory & Henry, 5-11, 185. 8. ELMER BENHARDT

LB, Missouri, 6-2, 200. 9. CLAXTON WELCH

RB, Oregon, 5-11, 200. 10. STUART GOTTLIEB G, Weber State, 6-5, 250.

11. CLARENCE WILLIAMS DT, Prairie View A & M, 6-5,

12. BOB BELDEN QB, Notre Dame, 6-2, 210.

13. RENE MATISON WR, New Mexico, 6-0, 185.

14. GERALD LUTRI T, Northern Michigan, 6-4, 256.

15. BILL JUSTUS DB, Tennessee, 6-1, 180 (did not olay)

16. FLOYD KERR DB, Colorado State, 6-3, 195 (pro basketball).

17. BILL BAILEY DT, Lewis & Clark, 6-4, 260.

## 1970 (Drafted 23rd)

1. DUANE THOMAS RB, West Texas, 6-1, 220.

2. (A) BOB ASHER T, Vanderbilt, 6-5, 250 — Choice from Chicago for CRAIG BAYN-HAM and PHIL CLARK.

2. (B) MARGENE ADKINS WR. Henderson J. C., 5-10, 183. 3. (A) CHARLIE WATERS

CB, Clemson, 6-1, 193 — Choice from Houston through Cleveland for JERRY RHOME.

3. (B) STEVE KINER LB, Tennessee, 6-1, 220 - Choice JERRY from Cleveland for RHOME.

3. (C) DENTON FOX S. Texas Tech. 6-2.

4. JOHN FITZGERALD

T, Boston College, 6-4, 265. 5. NO CHOICE

Choice to St. Louis for BOBBY JOE CONRAD.

6. PAT TOOMAY DE, Vanderbilt, 6-5, 230.

7. DON ABBEY LB, Penn State, 6-2, 252 (did not pass physical).

8. JERRY DOSSEY

Arkansas, 6-4 9. ZENON ANDRUSYSHYN

K, UCLA, 6-2, 212. 10. PETE ATHAS

S, Dade J. C., 6-0, 186. 11. IVAN SOUTHERLAND DT, Clemson, 6-4, 246.

12. JOE WILLIAMS RB, Wyoming, 6-1, 193.

13. MARK WASHINGTON CB, Morgan State, 5-11, 183.

14. JULIAN MARTIN WR, North Carolina Central, 6-3, 190.

15. KEN DeLONG TE, Tennessee, 6-2, 223.

16. SEABERN HILL CB, Arizona State, 6-2, 195.

17. GLENN PATTERSON C. Nebraska, 6-3, 220.

# 1971 (Drafted 25th)

1. TODY SMITH DE, Southern California, 6-5, 250.

2. ISAAC THOMAS CB, Bishop, 6-2, 190.

3. (A) SAM SCARBER RB, New Mexico, 6-2, 235 --Choice from St. Louis for JOHN Choice fr WILBUR.

3. (B) BILL GREGORY DE, Wisconsin, 6-5, 240.

4. (A) JOE CARTER TE, Grambling, 6-3, 219 — Choice from New Orleans for WILLIE TOWNES.

4. (B) BUDDY MITCHELL

T, Mississippi, 6-5, 232. 5. RON KADZIEL

LB, Stanford, 6-3, 215. 6. STEVE MAIER

WR, Northern Arizona, 6-3, 192.

7. BILL GRIFFIN T-G, Catawba, 6-5, 250.

8. RON JESSIE WR, Kansas, 6-0, 183.

9. HONOR JACKSON WR, Pacific, 6-2, 190.

10. RODNEY WALLACE DT, New Mexico, 6-5, 260. 11. ERNEST BONWELL

LB, Lane College, 6-4, 225.

12. STEVE GOEPEL

QB, Colgate, 6-11/2, 200. 13. JAMES FORD

RB, Texas Southern, 6-0, 200.

14. TYRONE COUEY

DB, Utah State, 6-11/2, 194.

15. BOB YOUNG

TE, Delaware, 6-5, 250.

16. JOHN BRENNAN

T, Boston College, 6-21/2, 260.

17. JOHN BOMER

C, Memphis State, 6-3, 230.

# 1972 (Drafted 26th)

1. BILL THOMAS

RB, Boston College, 6-2, 225.

2. (A) ROBERT NEWHOUSE RB, Houston, 5-10, 202 — Choice from New England for HALVOR HAGEN and HONOR JACKSON.

2. (B) JOHN BABINECZ

LB, Villanova, 6-1, 222 — Choice from New Orleans for MARGENE ADKINS

2. (C) CHARLES MCKEE

WR, Arizona, 6-2, 199. 3. (A) MIKE KELLER LB, Michigan, 6-4, 221 — Choice from New England for HALVOR HAGEN and HONOR JACKSON. 3. (B) MARY BATEMAN

P-K, Utah, 6-4, 213. 4. (A) TIM KEARNEY

LB, Northern Michigan, 6-2, 225
— Choice from New Orleans for
JOE WILLIAMS. 4. (B) ROBERT WEST WR, San Diego State, 6-4, 218

— Choice from New England for
STEVE KINER.

4. (C) CHARLES ZAPIEC LB, Penn State, 6-2, 222— Choice from Detroit for RON JESSIE.

4. (D) NO CHOICE Choice to New Orleans for DON TALBERT.

5. NO CHOICE

Choice to San Diego for TONY LISCIO. CHARLES BOLDEN

DB, Iowa, 6-3, 195.

7. NO CHOICE Choice to Chicago for LEE ROY CAFFEY.

8. RALPH COLEMAN

LB, North Carolina A&T, 6-4, 216. 9. ROY BELL

RB, Oklahoma, 5-10, 208. 10. RICHARD AMMAN

DE, Florida State, 6-5, 234.

11. LONNIE LEONARD T-G, North Carolina A&T, 6-4,

12. JIMMY HARRIS

WR, Ohio State, 5-10, 180. 13. JEAN FUGETT

TE, Amherst, 6-3, 21
14. ALAN THOMPSON

RB, Wisconsin, 6-0, 225. 15. CARLOS ALVAREZ

WR, Florida, 5-10, 184. 16. GORDON LONGMIRE

QB, Utah, 6-1, 20 17. ALFONSO CAIN DT, Bethune-Cookman, 6-3, 271.

\*Drafted as future.

# **Cowboys on Radio**

Fifty-thousand watt clear channel KRLD in Dallas is the flagship station for the seven-state Cowboys Radio Network, largest in the NFL. More than 150 stations will carry the games in 1972.

The Cowboys Network broadcast team features Frank Glieber, Verne Lundquist and Al Wisk.

TEXAS - KWKC, Abilene; KPUR and KGNC-FM, Amarillo; KACT, Andrews; KOKE and KOKE-FM. Austin; KIOX, Bay City; KLVI and KBPO, Beaumont; KWGH, Big Lake; KBST, Big Spring; KBBB, Borger; KNEL, Brady; KSTB, Breckenridge; KBOR, Brownsville; KBWD, Brownwood; WTAW, Bryan; KGAS, Carthage: KDET, Center: KCTX, Childress: KSTA, Coleman: KVMC, Colorado City: KCOM, Comanche: KEYS, Corpus Christi; KAND, Corsicana: KBSN, Crane: KXIT, Dalhart: KDLK, Del Rio: KDDD and KDDD-FM, Dumas: KURV, Edinburg; KFJZ and KWXI, Fort Worth; KILE, Galveston; KGAF and KGAF-FM, Gainesville; KGTN and KGTN-FM, Georgetown; KGVL, Greenville; KCLW, Hamilton; KPAN and KPAN-FM, Hereford; KHBR and KHBR-FM, Hillsboro; KNUZ, Houston; KSAM, Huntsville; KMBL, Junction; KLEN and KLEN-FM, Killeen; KPUP, Kingsville; KPET, Lamesa; KVOZ and KOYE, Laredo; KLVT, Levelland; KZZN, Littlefield; KHER and KLUE, Longview; KLLL and KLLL-FM, Lubbock; KRBA, Lufkin; KMHT, Marshall; KNFM, Midland; KVKM, Monahans; KRAN, Morton; KIMP-FM, Mt. Pleasant; KEEE and KEFM-FM, Nacogdoches; KWBC, Navasota; KNBO, New Boston; KGNB and KNBT, New Braunfels; KBZB, Odessa; KNET, Palestine; KGRO, Pampa; KPLT, Paris; KIUN, Pecos; KEYE, Perryton; KVOP, Plainview; KPEP, San Angelo; KBAT, San Antonio; KRRV, Sherman; KSNY, Snyder; KBMF, Spearman; KDWT, Stamford; KSTV, Stephenville; KSST, Sulphur Springs; KXOX, Sweetwater; KTFS. Texarkana: KTUE, Tulia: KDOK and KNUE, Tyler; KBGO, Waco; KNIN, Wichita Falls.

ALABAMA - WJLD and WJLN, Birmingham.

ARKANSAS — KMLA-FM, Ashdown; KJWH, Camden; KDDA, Dumas; KBJT, Fordyce; KBHS, Hot Springs; KARN-FM, Little Rock; KYMA, Magnolia; KPCA, Marked Tree; KENA, Mena; KTLO-FM, Mountain Home; KZRK, Ozark; KPBA, Pine Bluff; KAMO, Rogers; KARV, Russellville.

LOUISIANA — KMLB, Monroe; KOKA, Shreveport.

NEW MEXICO — KDEF and KDEF-FM, Albuquerque; KSVP and KSVP-FM, Artesia; KAVE, Carlsbad; KRZE, Farmington; KYVA, Gallup; KSWS, Roswell; KAFE, Santa Fe.

OKLAHOMA — KADA, Ada; KMHW, Altus; KALV, Alva; KPRT, Anadarko; KVSO, Ardmore; KTBA, Broken Arrow; KWCO, Chickasha; KWPR, Claremore; KRHD, Duncan; KSEO, Durant; KADS, Elk City; KCRC, Enid; KCES, Eufaula; KTAT, Frederick; KOKC, Guthrie; KHEN and KHEN-FM, Henryetta; KTJS, Hobart; KBEL, Idabel; KSWO, Lawton; KMAD, Madill; KNED-FM, McAlester; KGLC, Miami; KBIX, Muskogee; KNOR, Norman; KNFB, Nowata; KVLH, Pauls Valley; KOKN, Pawhuska; WBBZ, Ponca City; KLCO and KLCO-FM, Poteau; KRBB, Sallisaw; KXOJ, Sapulpa; KGFF, Shawnee; KWEY, Weatherford; KWSH, Wewoka.

TENNESSEE — WLOK, Memphis.

# Dallas Cowboys 1972 Veteran Roster

NO.	NAME	POS.	HT.	WT.	AGE	YR.	COLLEGE
26	Adderley, Herb		6-1	200	33	12	Michigan State
19	Alworth, Lance	WR	6-0	180	32	11	Arkansas
66	Andrie, George	DE	6-6	250	32	11	Marquette
78	Asher, Bob	T	6-5	250	24	2	Vanderbilt
60	Caffey, Lee Roy	LB	6-3	240	31	10	Texas A&M
83	Clark, Mike	K	6-1	205	31	10	Texas A&M
63	Cole, Larry	DE	6-4	250	26	5	Hawaii
89	Ditka, Mike	TE	6-3	213	32	12	Pittsburgh
52	Edwards, Dave		6-1	225	32	10	Auburn
62	Fitzgerald, John	C	6-5	250	24	2	Boston College
15	Fritsch, Toni	K	5-7	185	27	2	None
32	Garrison, Walt	RB	6-0	205	28	7	Oklahoma State
34	Green, Cornell		6-3	208	32	11	Utah State
77	Gregory, Bill		6-5	255	22	2	Wisconsin
43	Harris, Cliff		6-0	184	23	3	<b>O</b> uachita
22	Hayes, Bob		5-11	185	29	8	Florida A&M
35	Hill, Calvin		6-4	227	25	4	Yale
54	Howley, Chuck		6-2	225	36	14	West Virginia
55	Jordan, Lee Roy		6-1	221	31	10	Alabama
50	Lewis, D. D.		6-1	225	26	4	Mississippi State
74	Lilly, Bob		6-5	260	33	12	Texas Christian
64	Liscio, Tony		6-5	255	32	9	Tulsa
51	Manders, Dave		6-2	250	31	8	Michigan State
14	Morton, Craig		6-4	214	29	8	California
73	Neely, Ralph	-	6-6	265	28	8	Oklahoma
76	Niland, John	_	6-3	245	28	7	lowa
61	Nye, Blaine		6-4	251	26	5	Stanford
75	Pugh, Jethro		6-6	260	28	8	Eliz. City State
20	Renfro, Mel		6-0	190	30	9	Oregon
31	Richardson, Gloster		6-2	200	30	6	Jackson State
85	Smith, Tody		6-5	245	23	2	Southern Calif.
12	Staubach, Roger		6-3	197	30	4	Navv
56	Stincic, Tom	-	6-4	230	25	4	Michigan
72	•		6-5	255	32	9	Texas
33	Talbert, Don		6-3 6-1	205	25	3	West Texas State
33 37	Thomas, Duane		6-2	193	24	2	Bishop
37 67	Thomas, Ike		6-2 6-5	247	24	3	Vanderbilt
	Toomay, Pat			247	29	9	Louisiana State
87	Truax, Billy		6-5 6-5	255	23	2	New Mexico
71	Wallace, Rodney			255 188	23 24	3	
46	Washington, Mark		5-10	193	24 23	3	Morgan State Clemson
41	Waters, Charlie		6-1		23 25	3 4	
42	Welch, Claxton		5-11	203		-	Oregon
10	Widby, Ron		6-4	210	27	5	Tennessee
70	Wright, Rayfield	T	6-6	255	27	6	Fort Valley State

# Dallas Cowboys 1972 Rookie Roster

						COLLEGE
NAME	POS.	HT.	WT.	AGE	HOW ACQ.	Florida State
Amman, Richard		6-5	234	21	D10-'72	Fairmont State
Argbrite, Michael	FL	6-2	175	22	FA	
Arreguin, Max		6-2	175	24	FA	Kansas State Villanova
Babinecz, John		6-1	222	22	D2B-'72	
Baker, Alfred	DB	6-3	208	22	FA	Jackson State
Barnes, Benny	DB	6-1	190	21	FA	Stanford
Bateman, Marv	P-K	6-4	213	22	D3B-'72	Utah
Berthold, John		5-7	156	24	FA	East Central Okla.
Bolden, Charles	. DB	6-3	200	23	D6-'72	lowa
Bowling, Mike	DL	6-7	250	23	FA	Arizona State
Brown, Clinton	DL	6-3	255	23	FA	Cal State-Hayward
Carter, Joe		6-3	219	24	D4A-'71	Grambling
Charlton, Leroy	DB	6-1	184	22	FA	Florida A&M
Coleman, Ralph		6-4	216	22	D8-'72	No. Carolina A&T
Daigneau, Maurice	QB	6-2	195	22	FA	Northwestern
Dixon, Jay		6-5	255	23	FA	Boston University
Dolezal, Gib		6-1	190	21	FA	Panhandle State
Dougherty, Jim		6-2	225	23	FA	Western Carolina
Fugett, Jean		6-3	219	20	D13-'72	Amherst
Gladen, Roy		5-11	173	23	FA	Austin College
Goodman, Brian	OL	6-2	250	22	FA	UCLA
Grant, John		5-11	190	22	FA	Morehouse
Griffin, Robin		5-11	185	22	FA	Syracuse
Harris, Jimmy		5-10	180	22	D12-172	Ohio State
Hoots, Jim		6-4	255	22	FA	Missouri Southern
Jackson, Moody		6-1	185	22	FA	New Mexico State
Jubb, Steve		6-6	255	23	FA	Stanford
Junker, Bruce	OT	6-5	260	22	FA	Wisconsin-Milwaukee
Kearney, Tim	UI	6-2	225	21	D4A-'72	Northern Michigan
Keller, Mike	1 R	6-4	221	22	D3A-'72	Michigan
Lane, Mose	DR	5-11	172	23	FA	Fort Valley State
Leonard, Lonnie	. Oi	6-4	244	23	D11-'72	No. Carolina A&T
Line, Bill	DI	6-7	260	24	FA	Southern Methodist
Longmire, Scooter	OB	6-1	205	23	D16-'72	Utah
McKee, Charles	WP	6-2	199	22	D2C-'72	Arizona
		6-1	230	22	FA	Bowling Green
Maupin, Dennis		6-4	247	25	FA	Stanford
Meyers, Bill		6-6	200	22	FA	Arkansas
Murphy, Vernon		5-10	202	22	D2A-'72	Houston
Newhouse, Robert		6-3	235	22	FA	Jackson State
Nichols, Bruce	DP	6-2	190	23	FA	Morgan State
Ogle, Gregory	DB	6-3	197	22	FA	Marshall
Orsini, Gary	00	5-11	210	22	FA	Fresno State
Phillips, Herbie	KB	6-3	255	22	FA	St. Cloud State
Quisling, Scott	OL	6-0	210	22	FA	Illinois
Robinson, Darrell	KD	6-2	200	22	FA	Georgia
Robinson, Mixon		6-2	225	22	FA	Oregon State
Sherbert, Jim		5-9	158	22	FA	Iowa State
Shoemake, Reginald	R*F	6-1	190	23	FA	New Mexico State
Smith, Bobby		6-5	250	24	FA	Columbia
Starke, George	1E	6-2	225	23	D1-'72	Boston College
Thomas, Bill	AD	6-0	208	22	FA	California
Todd, Timothy	KP	6-4	235	22	FA	East Carolina
Truslow, Grover	0	6-3	205	21	FA	Murray State
Watts, Stan	K	6-4	218	21	D4B-'72	San Diego State
West, Robert	44 K	5-11	175	22	FA	Alabama
Williams, Steve	ם ע	6-2	222	23	D4C-'72	Penn State
Zapiec, Chuck	LD	0-7	222	73	. 540-72	

# Cowboys on the Road

# (Team and Publicist's Itinerary) (Subject to Slight Changes)

CHICAGO — COLLEGE ALL-STARS (Friday, July 28, 8 P.M. CDT).

Arrive via United charter Thursday. Stay at Executive House (phone: 312/346-7100).

Publicist—Arrives Tuesday at Executive House.

- LOS ANGELES (Saturday, Aug. 12, 7:30 P.M. PDT). Arrive at Coliseum via bus from Thousand Oaks. Depart Saturday night via American charter for Dallas. (This game concludes training camp at Thousand Oaks.)

  Publicist—Available upon request, but will work out of Thousand Oaks.
- NEW ORLEANS (Saturday, Aug. 19, 8 P.M. CDT). Arrive via Braniff charter Friday. Stay at Marriott (phone: 504/581-1000). Publicist—Arrives Tuesday at Marriott.
- KANSAS CITY (Saturday, Sept. 2, 8 P.M. CDT). Arrive via Braniff charter Friday. Stay at Hilton Inn (phone: 816/421-1800). Publicist—Arrives Tuesday at Hilton Inn.
- NEW YORK GIANTS (Sunday, Sept. 24, 1 P.M. EDT). Arrive via Braniff charter Saturday. Stay at Essex House (phone: 212/247-0300).

Publicist—Arrives Monday at Essex House.

- MILWAUKEE GREEN BAY (Sunday, Oct. 1, 1 P.M. CDT). Arrive via Braniff charter Saturday. Stay at Milwaukee Holiday Inn Central (phone: 414/344-7600). Publicist—Arrives Tuesday at Holiday Inn Central.
- BALTIMORE (Sunday, Oct. 15, 4 P.M. EDT). Arrive via Braniff charter Saturday. Stay at Baltimore Hilton (phone: 301/752-1100).

  Publicist—Arrives Tuesday at Baltimore Hilton.
- WASHINGTON (Sunday, Oct. 22, 4 P.M. EDT). Arrive via Braniff charter Saturday. Stay at Key Bridge Marriott (phone: 703/524-6400).

  Publicist—Arrives Tuesday at Key Bridge Marriott.
- SAN DIEGO (Sunday, Nov. 5, 1 P.M. PST). Arrive via Braniff charter Saturday. Stay at Sheraton Inn (phone: 714/291-6400).

  Publicist—Arrives Monday at Sheraton Inn.
- PHILADELPHIA (Sunday, Nov. 19, 1 P.M. EST). Arrive via Braniff charter Saturday. Stay at Philadelphia Marriott (phone: 215/667-0200).

  Publicist—Arrives Tuesday at Philadelphia Marriott.
- ST. LOUIS (Sunday, Dec. 3, 3 P.M. CST). Arrive via Braniff charter Saturday. Stay at Bel Air East (phone: 314/621-7900). Publicist—Arrives Tuesday at Bel Air East.
  - Cowboys will stay at Holiday Inn Regal Row the night before all home games -

# PHILADELPHIA EAGLES

Sept. 17 at Dallas Nov. 19 at Philadelphia

Broad St. and Pattison Ave.
Philadelphia, Pa. 19148
President — Leonard H. Tose
Publicity — Jim Gallagher
Office Phone — 215/463-2500
Home Phone — 215/279-7989
Colors — Kelly Green and White

Veterans Stadium — 65,358 Cap.





KHAYAT

BRADLEY

1971 Record — Won 6, Lost 7, Tied 1; All-Time Record — Won 197, Lost 262, Tied 20.

Head Coach — Eddie Khayat (second season); Assistants — Jimmy Carr, Brad Ecklund, Tom Fears, Joe Moss, John Rauch, Jess Richardson.

# - SERIES HISTORY -

Year	Site	Winner-Score	Att.	Year	Site	Winner-Score	Att.
1960	Dallas	Phil., 27-25	18,500	1966	Dallas	Dallas, 56-7	69,372
1961	Dallas	Phil., 43-7	25,000	1966	Phil.	Phil., 24-23	60,658
1961	Phil.	Phil., 35-13	60,127	1967	Phil.	Phil., 21-14	60,740
1962	Dallas	Dallas, 41-19	18,645	1967	Dallas	Dallas, 38-17	55,834
1962	Phil.	Phil., 28-14	58,070	1968	Phil.	Dallas, 45-13	60,858
1963	Phil.	Phil., 24-21	60,671	1968	Dallas	Dallas, 34-14	72,083
1963	Dallas	Dallas, 27-20	23,694	1969	Phil.	Dallas, 38-7	60,658
1964	Dallas	Phil., 17-14	55,972	1969	Dallas	Dallas, 49-14	71,509
1964	Phil.	Phil., 24-14	60,671	1970	Phil.	Dallas, 17-7	59,728
1965	Dallas	Phil., 35-24	56,249	1970	Dallas	Dallas, 21-17	55,736
1965	Phil.	Dallas, 21-19	54,714	1971	Phil.	Dallas, 42-7	65,358
				1971	Dallas	Dallas, 20-7	60,178
							72Y - 77

#### 1971 Results (6-7-1) 14 Cincinnati 38 ° Dallas 42 3 °S. Francisco 31 °Minnesota 13 10 Oakland 23 °N.Y. Giants 17 \*Denver Washington Dallas 20 37 St. Louis 20 13 °Washington 20 23 Detroit 20 19 °St. Louis 41 N.Y. Giants 28 221 TOTALS 303 \*Home Game

# 1972 Schedule Sept. 17—@ Dallas Sept. 24—Cleveland Oct. 2—N.Y. Giants Oct. 8—@ Wash. Oct. 15—Los Angeles Oct. 22—@ K. City Oct. 29—@ N. O. Nov. 5—St. Louis Nov. 12—@ Houston Nov. 19—Dallas Nov. 26—@ Giants Dec. 3—Washington Dec. 10—Chicago Dec. 17—@ St. L.

# 1971 TEAM LEADERS

Att.	Yds.	Avg.	TD
Ronnie Bull	351	3.7	0
Lee Bouggess 97	262	2.7	2
Tom Woodeshick 66	188	2.8	0
Albert Davis 47	163	3.5	1
PASSING			

			Comp.	Yds.	TD	Int.
	Liske	.269	143 55	1,957 576	11	15
KICK	Arrington	118	55	5/6	-	3

RECEIV	ING		
	No.	Yds.	TD
Harold Jackson	47	716	3
Ben Hawkins	37	650	4
	24	170	- 1
Harold Carmichael	20	288	0
Gary Ballman	13	238	0

# **NEW YORK GIANTS**

# Sept. 24, at New York Dec. 17 at Dallas

10 Columbus Circle
New York, N. Y. 10019
President — Wellington T. Mara
Publicity — Ed Croke
Office Phone — 212/582-7272
Home Phone — 914/631-1631
Colors — Red, White and Blue
Yankee Stadium — 62,892 Cap.





WEBSTER

JOHNSON

1971 Record — Won 4, Lost 10; All-Time Record — Won 325, Lost 222, Tied 29.

Head Coach — Alex Webster (fourth season); Assistants — Jim Garrett, Matt Hazeltine, Jim Katcavage, Y. A. Tittle, Emlen Tunnell, Joe Walton, Ray Wietecha.

## — SERIES HISTORY — (Dallas Leads Series 12-7-2)

Year	Site	Winner-Score	Att.	Year	Site	Winner-Score	Att.
1960	New York	Tie, 31-31	55,033	1965	New York	Dallas, 38-20	62,871
1961	Dallas	New York, 31-10	41,500	1966	Dallas	Dallas, 52-7	60,010
1961	New York	Dallas, 17-16	60,254	1966	New York	Dallas, 17-7	62,735
1962	Dallas	New York, 41-10	45,668	1967	Dallas	Dallas, 38-24	66,209
1962	New York	New York, 41-31	62,694	1968	Dallas	New York, 27-21	72,163
1963	New York	New York, 37-21	62,889	1968	New York	Dallas, 28-10	62,617
1963	Dallas	New York, 34-27	29,635	1969	Dallas	Dallas, 25-3	58,964
1964	Dallas	Tie, 13-13	33,225	1970	Dallas	Dallas, 28-10	57,236
1964	New York	Dallas, 31-21	63,031	1970	New York	New York, 23-20	62,938
1965	Dallas	Dallas, 31-2	59,366	1971	Dallas	Dallas, 20-13	68,378
				1971	New York	Dallas, 42-14	62,815

1971 Results	1972 Schedule
(4-10)  3 "Washington 30 21 St. Louis 20 3 Dallas 20 7 "Baltimore 31 7 Philadelphia 23 0 "Minnesota 17 35 "San Diego 17 21 Atlanta 17 13 Pittsburgh 17 7 "St. Louis 24 7 Washington 23 14 "Dallas 42 28 "Philadelphia 41	Sept. 17—@ Detroit Sept. 24—Dallas Oct. 2—@ Phila. Oct. 8—New Orleans Oct. 15—@ S. F. Oct. 22—St. Louis Oct. 29—Washington Nov. 5—Denver Nov. 12—@ Wash. Nov. 19—@ St. L. Nov. 26—Phila. Dec. 3—@ Cinn.
228 TOTALS 362	Dec. 10-Miami
°Home Game	Dec. 17—@ Dallas

# 1971 TEAM LEADERS

RUSH	IING			
Bobby Duhon Tucker Frederickson Rocky Thompson Charlie Evans Ron Johnson	. 64 . 54 . 48	344	Avg 3.7 3.8 3.3 3.6 4.9	. TD 0 1 5
PASS	ING			
Att. (	226 41	Yds. 2,567 477		Int. 21 3
RECEI	VING			
Bob Tucker Joe Morrison	No. 59 40 27	Yds 791 411 297		<b>TD</b> 4

..... 24

266

426

0

4

Bobby Duhon ...... 25

Tucker Frederickson 21

Rich Houston

# GREEN BAY PACKERS

Oct. 1 at Milwaukee 1265 Lombardi Ave. Green Bay, Wisc. 54303 President — Dominic Oleiniczak Publicity - Chuck Lane Office Phone — 414/494-2351 Home Phone - 414/435-3332 Colors - Green and Gold Milwaukee County Stadium - 47,823 Capacity Lambeau Field (Green Bay) - 56,263 Capacity





DEVINE

BROCKINGTON

1971 Record - Won 4, Lost 8, Tied 2; All-Time Record - Won 386, Lost 235, Tied 32.

Head Coach - Dan Devine (second season); Assistants - Red Cochran, Don Doll, Rollie Dotsch, Dave Hanner, Burt Gustafson, Hank Kuhlmann, John Polonchek

# - SERIES HISTORY -

# (Green Bay Leads Series 6-1)

Year	Site	Winner-Score	Att.	Year	Site	Winner-Score	Att.
1960	Green Gay	G. Bay, 41-7	32,294	1967	Green Bay	G. Bay, 21-17	50.861
1964	Dallas	G. Bay, 45-21	44,975	1968	Dallas	G. Bay, 28-17	74,604
1965	Mil.	G. Bay, 13-3	48,311	1970	Dallas	Dallas, 16-3	67.182
1966*	Dallas	G. Bay, 34-27	75,504				201722

\*NFL Championship Game

1971 Results (4-8-2) 40 °N.Y. Giants 42 34 °Denver 13 20 °Cincinnati 17 28 Detroit 31 3 °Minnesota 24 13 Los Angeles 30 14 °Detroit 14 17 Chicago 14 0 Minnesota 3 21 Atlanta 28 21 °New Orleans 29 16 St. Louis 16 31 °Chicago 10 6 Miami 27	1972 Schedule Sept. 17—@ Cleve. Sept. 24—Oakland Oct. 1—Dallas (Mil.) Oct. 8—Chicago Oct. 16—@ Detroit Oct. 22—Atl. (Mil.) Oct. 29—Minnesota Nov. 5—S. F. (Mil.) Nov. 12—@ Chicago Nov. 19—@ Houston Nov. 26—@ Wash. Dec. 3—Detroit
274 TOTALS 298	Dec. 10—@ Minn.
°Home Game	Dec. 17—@ N. O.

## 1971 TEAM LEADERS

	RUS	HING			
		Att.	Yds.	Avg	. TD
John Brockingt	on	216	1,105	5.1	4
Donny Anderso	n	186	757	4.1	5
Dave Hampton			303	4.5	2
	PAS	SING			
	Att.	Comp.	Yds.	TD	Int.
Scott Hunter	143		1 210		17

Bart Starr ......

Zeke Bratkowski 37

ski 37	7 19	244
REC	CEIVING	
	No.	Yds.

24

286 0

244 4

	No.	Yds.	10
Caroll Dale	31	598	4
Rich McGeorge	27	463	4
Donny Anderson	26	306	1

# PITTSBURGH STEELERS

# Oct. 8 at Dallas

300 Stadium Circle Pittsburgh, Pa. 15212

President — Arthur J. Rooney
Publicity — Ed Kiely
Office Phone — 412/323-1200
Home Phone — 412/242-0534

Colors — Gold and Black Three Rivers Stadium — 50,000 Cp.

Three Rivers Stadium — 50,000 C





NOLL

GREENE

1971 Record — Won 6, Lost 8; All-Time Record — Won 223, Lost 355, Tied 32.

Head Coach — Chuck Noll (fourth season); Assistants — Bud Carson, Bob Fry, Dick Hoak, Babe Parilli, George Perles, Lou Riecke, Charley Sumner, Lionel Taylor.

# — SERIES HISTORY — (Dallas Leads Series 9-7)

Year 1960 1961	Site Dallas Dallas	Winner-Score Pitts., 35-28 Dallas, 27-24	Att. 30,000 23,500 17.519	Year 1964 1965 1965	Site Dallas Pitts.	Winner-Score Dallas, 17-14 Pitts., 22-13	Att. 35,271 37,804
1961 1962 1962 1963	Pitts. Dallas Pitts. Pitts.	Pitts., 37-7 Pitts., 30-28 Dallas, 42-27 Pitts., 27-21	19,478 19,478 23,106 19.047	1966 1966 1967	Dallas Dallas Pitts. Pitts.	Dallas, 24-17 Dallas, 52-21 Dallas, 20-7 Dallas, 24-21	57,293 58,453 42,185
1963 1964	Dallas Pitts.	Pitts., 24-19 Pitts., 23-17	24,136 35,594	1968 1969	Dallas Pitts.	Dallas, 28-7 Dallas, 10-7	39,641 55,069 24,990

1971 Results	1972 Schedule
(6-8) 15 Chicago 17 1 *Cincinnati 10 21 *San Diego 17 17 Cleveland 27 16 Kansas City 38 23 *Houston 16 21 Baltimore 34 26 *Cleveland 9 21 Miami 24 17 *N.Y. Giants 13 10 *Denver 22	Sept. 17—Oakland Sept. 24—@ Cinn. Oct. 1—@ St. Louis Oct. 8—@ Dallas Oct. 15—Houston Oct. 22—New Eng. Oct. 29—@ Buffalo Nov. 5—Cincinnati Nov. 12—Kansas City Nov. 19—@ Cleve.
3 Houston 29 21 Cincinnati 13 14 °Los Angeles 23 246 TOTALS 292	Nov. 26—Minnesota Dec. 3—Cleveland Dec. 10—@ Houston
*Home Game	Dec. 17—@ S. Diego

# 1971 TEAM LEADERS

#### 

#### 

RECEIV	ING		
D 61 111	No.	Yds.	TD
Ron Shanklin	49	652	6
John Fuqua	49	427	1
Dave Smith	47	663	5
Preston Pearson	20	246	2
Bob Adams	20	160	0

# **BALTIMORE COLTS**

Oct. 15 at Baltimore
600 North Howard Street
Baltimore, Md. 21201
President — Steve Rosenbloom
Publicity — Ernie Accorsi
Office Phone — 301/685-6400
Home Phone — 301/666-9297
Colors — Royal Blue, White
and Silver
Memorial Stadium — 60,238 Cap.





McCAFFERTY

UNITAS

1971 Record — Won 10, Lost 4; All-Time Record — Won 155, Lost 101, Tied 5.

Head Coach — Don McCafferty (third season); Assistants—Dick Bielski, Bob Boyd, Hank Bullough, John Idzik, Red Miller, John Sandusky.

# - SERIES HISTORY -

# (Baltimore Leads Series 4-1)

Year	Site	Winner-Score	Att.	Year	Site	Winner-Score	Att.
1960	Dallas	Balt., 45-7	25,500	1967	Balt.	Balt., 23-17	60.238
1966≎	Miami	Balt., 35-3	65,569	1969	Dallas	Dallas, 27-10	63,191
			COMMON ACTIONS	1970**	Miami	Balt., 16-13	80.055

<sup>\*</sup>Playoff Bowl

<sup>\*\*</sup>Super Bowl Jan. 17, 1971

1971 Results	1972 Schedule
(10.4) 22 °N.Y. Jets 0 13 °Cleveland 14 23 New England 3 43 Buffalo 0 31 N.Y. Giants 7 3 Minnesota 10 4 °Pittsburgh 21 24 °Los Angeles 17 14 N.Y. Jets 13 14 Miami 17 37 Oakland 14 24 °Buffalo 0 14 °Miami 3	Sept. 17—St. Louis Sept. 24—N.Y. Jets Oct. 1—@ Buffalo Oct. 8—San Diego Oct. 15—Dallas Oct. 22—@ Jets Oct. 29—Miami Nov. 6—@ N. Eng. Nov. 12—@ S. F. Nov. 19—@ Cinn. Nov. 26—New Eng. Dec. 3—Buffalo
17 °N. England 21 313 TOTALS 140	Dec. 10—@ K. City
*Home Game	Dec. 16—@ Miami

## 1971 TEAM LEADERS

RU	SHING			
	Att.	Yds.		
Norm Bulaich		743	4.9	8
Tom Matte	175	607	3.5	8
Don Nottingham	92	388	4.2	8 5 2
Don McCauley	58	246	4.2	2
PA	SSING			
At	t. Comp.	Yds.	TD	Int.
Earl Morrall167	84	1,210	7	13
John Unitas 176	92	942	3	8

RECEIV	ING		
	No.	Yds.	TD
Tom Mitchell	34	402	0
Tom Matte	30	267	0
Ray Perkins	24	419	4
Norm Bulaich	25	229	2
Eddie Hinton	25	536	2

# WASHINGTON REDSKINS

# Oct. 22 at Washington Dec. 9 at Dallas

P. O. Box 17247
Dulles International Airport
Washington, D. C. 20041
President — Edward B. Williams
Publicity — Joe Blair
Office Phone — 703/471-9100
Home Phone — 301/589-6773
Colors — Burgundy and Gold
RFK Memorial Stadium
— 53,041 Capacity





ALLEN

JURGENSEN

1971 Record — Won 9, Lost 4, Tied 1; All-Time Record — Won 196, Lost 209, Tied 21.

Head Coach — George Allen (second season); Assistants — Boyd Dowler, Ralph Hawkins, Marv Levy, Ted Marchibroda, Mike McCormack, Joe Sullivan, LaVern Torgeson, Charlie Waller, Charley Winner. — SERIES HISTORY —

(Dallas Leads Series 13-8-2)

Year	Site	Winner-Score	Att.	Year	Site	Winner-Score	Att.
1960	Wash.	Wash., 26-14	21,142	1966	Wash.	Dallas, 31-30	50,927
1961	Dallas	Tie, 28-28	17,500	1966	Dallas	Wash., 34-31	64,198
1961	Wash.	Wash., 34-24	21,451	1967	Wash.	Dallas, 17-14	50,566
1962	Dallas	Tie, 35-35	15,730	1967	Dallas	Wash., 27-20	75,538
1962	Wash.	Dallas, 38-10	49,888	1968	Wash.	Dallas, 44-24	50,816
1963	Wash.	Wash., 21-17	40,101	1968	Dallas	Dallas, 29-20	66,076
1963	Dallas	Dallas, 35-20	18,838	1969	Wash.	Dallas, 41-28	50,474
1964	Dallas	Dallas, 24-18	25,158	1969	Dallas	Dallas, 20-10	56,924
1964	Wash.	Wash., 28-16	49,219	1970	Wash.	Dallas, 45-21	50,415
1965	Dallas	Dallas, 27-7	61,577	1970	Dallas	Dallas, 34-0	57,936
1965	Wash.	Wash., 34-31	50,205	1971	Dallas	Wash., 20-16	72,000
				1971	Wash.	Dallas, 13-0	53,041

1971 Results (9-4-1)	1972 Schedule
24 St. Louis 17 30 N.Y. Giants 3 20 Dallas 16 22 *Houston 13 20 *St. Louis 0 20 Kansas City 27 24 *N. Orleans 14 7 *Philadelphia 7 15 Chicago 16 0 *Dallas 13 20 Philadelphia 13	Sept. 18—@ Minn. Sept. 24—St. Louis Oct. 1—@ N. Eng. Oct. 8—Philadelphia Oct. 15—@ St. L. Oct. 22—Dallas Oct. 29—@ Giants Nov. 5—@ N.Y. Jets Nov. 12—N.Y. Giants Nov. 20—Atlanta
23 °N.Y. Giants 7 38 Los Angeles 24	Nov. 26-Green Bay
13 °Cleveland 20	Dec. 3-@ Phila.
276 TOTALS 190	Dec. 9-@ Dallas
*Home Game	Dec. 17-Buffalo

# 1971 TEAM LEADERS RUSHING

Att.

Yds. Avg. TD

948 3.7 635 4.1

Tommy Mason	31	85	2.7	0
PAS	SING			
	Comp.	Yds.	TD	Int.
Billy Kilmer306	166	2,221	13	13
S. Jurgensen 28	16	170	0	2
RECE	IVING			
	No.	Yds		TD
Roy Jefferson	47	701		4
Boyd Dowler	26	352		0
Charley Taylor	24	370		4
Charley Harraway	20	121		0
Jerry Smith	16	227		1
Larry Brown	16	176		2

# **DETROIT LIONS**

# Oct. 30 at Dallas

1401 Michigan Avenue Detroit, Mich. 48216

President — William Clay Ford
Publicity — Lyall Smith
Office Phone — 313/965-6644
Home Phone — 313/646-1345
Colors — Honolulu Blue and Silver
Tiger Stadium — 54,418 Capacity





SCHMIDT

LANDRY

1971 Record — Won 7, Lost 6, Tied 1; All-Time Record — Won 236, Lost 217, Tied 23.

Head Coach — Joe Schmidt (sixth season); Assistants — Leeman Bennett, Jim David, Chuck Knox, Jim Martin, Bill McPeak, John North, Dick Voris.

# - SERIES HISTORY -

## (Dallas Leads Series 3-1)

Year	Site	Winner-Score	Att.	Year	Site	Winner-Score	Att.
1960	Detroit	Detroit, 23-14	43,272	1968	Dallas	Dallas, 59-13	61,382
1963	Dallas	Dallas, 17-14	27,264	1970≎	Dallas	Dallas, 5-0	73,167

<sup>\*</sup>Divisional Playoff Game

	(7-6-1)		1972 Schedule
13 34 41 31 31 23 14 24 13 28 32 20	°Minnesota New England °Atlanta °Green Bay Houston °Chicago Green Bay Denver °Los Angeles Chicago °Kansas City	3 21	Sept. 17—Giants Sept. 24—Minn. Oct. 1—@ Chicago Oct. 8—@ Atlanta Oct. 16—Green Bay Oct. 22—San Diego Oct. 30—@ Dallas Nov. 5—Chicago Nov. 12—@. Minn. Nov. 19—N. Orleans Nov. 23—N.Y. Jets
27	San Francisco	31	Dec. 3—@ Gr. Bay Dec. 10—@ Buffalo
341 *Ho	TOTALS 2 me Game	286	Dec. 17—@ L. A.

# 1971 TEAM LEADERS RUSHING

		AII.	ius.	MYG	
Steve Owens		246	1,035	4.2	8
Altie Taylor		174	736	4.3	
Greg Landry		76	530	6.9	3
Mel Farr		22	64	2.9	0
	PAS	SING			
	Att.	Comp	. Yds.	TD	Int
Greg Landry .:	261	136	2,237	16	13
Bill Munson	38	21	216	1	- 1
F	ECE	IVING			
		No.	Yds	5.	TD
Steve Owens		32	350		2
Charlie Sanders	20000	31	502		5
Larry Walton			491		5
Altie Taylor		26	270		3
Earl McCulloug	h	21	552		3

# SAN DIEGO CHARGERS

Nov. 5 at San Diego
P. O. Box 20666
San Diego, Calif. 92120
President — Eugene V. Klein
Publicity — Jerry Wynn
Office Phone — 714/280-2111
Home Phone — 714/286-2338
Colors — Blue, Gold and White
San Diego Stadium — 53,230 Cap.





SVARE

HADL

1971 Record — Won 6, Lost 8; All-Time Record — Won 97, Lost 62, Tied 9.

Head Coach — Harland Svare (second season); Assistants — George Dickson, Forrest Gregg, Rick Redman (player-coach), Bob Schnelker, Ron Waller, Willie Wood, Walt Yowarsky.

### - SERIES HISTORY -

This is the first regular season meeting between the Chargers and Cowboys. The Chargers defeated the Cowboys, 20-10, in a 1970 pre-season game.

1971 Results (6-8)		1972 Schedule
21 °Kansas City 0 °Oakland 17 Pittsburgh	14 34 21 31 20 3 21 35 17 34 31 14 17 49	Sept. 17—@ S. F. Sept. 24—Denver Oct. 1—@ Oakland Oct. 8—@ Balt. Oct. 15—@ Miami Oct. 22—@ Detroit Oct. 29—Kansas City Nov. 5—Dallas Nov. 13—Cleveland Nov. 19—@ K. City Nov. 26—Houston Dec. 3—Oakland
311 TOTALS	341	Dec. 10-@ Denver
*Home Game		Dec. 17—Pittsburgh

# 1971 TEAM LEADERS RUSHING

Mike Garrett Jeff Queen Mike Montgome Leon Burns	гу	95 60	Yds. 591 318 226 223		4
	PAS	SING			
John Hadl Marty Domres	Att. 431	Comp. 233 7	Yds. 3,075 97	21	Int. 25 3
I	RECE	IVING			
Gary Garrison Billy Parks Mike Garrett Mike Montgome Pettis Norman Jeff Queen Jerry LeVias	эгу .	41 28 27	Yd 888 609 281 371 358 270 265	3	6 4 3 2 1 3

# ST. LOUIS CARDINALS

Nov. 12 at Dallas Dec. 3 at St. Lauis

200 Stadium Plaza St. Louis, Mo. 63102 President - Charles W. Bidwell, Jr. Publicity - Joe Rhein Office Phone 314/421-0777 Home Phone — 618/233-1431 Colors — Cardinal Red. White and Black

Busch Stadium — Capacity 50,492





HOLLWAY

WILSON

1971 Record - Won 4, Lost 9, Tied 1; All-Time Record - Won 239, Lost 323. Tied 34.

Head Coach - Bob Hollway (second season); Assistants - Bill Austin, Lew Carpenter, Chuck Drulis, Paul Lanham, Bob Leach, Bill Thornton, Larry Wilson (player-coach).

# - SERIES HISTORY -(St. Louis Leads Series 10-9-1)

Year	Site	Winner-Score	Att.	Year	Site	Winner-Score	Att.
1960	St. Louis	St. Louis, 12-10	23,128	1965	Dallas	Dallas, 27-13	38,499
1961	Dallas	St. Louis, 31-17	20,500	1966	St. Louis	Tie, 10-10	50,673
1961	St. Louis	St. Louis, 31-13	15,384	1966	Dallas	Dallas, 31-17	76,965
1962	Dallas	St. Louis, 28-24	16,027	1967	Dallas	Dallas, 46-21	68,787
1962	St. Louis	St. Louis, 52-20	14,201	1968	St. Louis	Dallas, 27-10	48,296
1963	Dallas	St. Louis, 34-7	36,432	1969	Dallas	Dallas, 24-3	62,134
1963	St. Louis	Dallas, 28-24	12,695	1970	St. Louis	St. Louis, 20-7	50,780
1964	Dallas	St. Louis, 16-6	36,605	1970	Dallas	St. Louis, 38-0	69,323
1964	St. Louis	Dallas, 31-13	28,253	1971	St. Louis	Dallas, 16-13	50,486
1965	St. Louis	St. Louis, 20-13	32,034	1971	Dallas	Dallas, 31-12	66,672

#### 1971 Results 1972 Schedule (4-9-1)Sept. 17-@ Balt. °Washington 24 Sept. 24-@ Wash. 17 °N.Y. Jets 10 Oct. 1-Pittsburgh °N.Y. Giants 21 20 Oct. 8-@ Minnesota 26 Atlanta Washington 20 Oct. 15-Washington 14 °S. Francisco 26 Oct. 22-@ Giants Buffalo 23 28 Oct. 29-Chicago 13 ° Dallas 16 Nov. 5-@ Phila. 17 San Diego 20 ° Philadelphia 37 Nov. 12-@ Dallas N.Y. Giants Nov. 19-N.Y. Giants \*Green Bay 16 16 Nov. 27-@ Miami Philadelphia 19 Dec. 3-Dallas 12 Dallas 31 Dec. 10-Los Angeles 231 TOTALS 279 \*Home Game Dec. 17-Phila.

#### 1971 TEAM LEADERS

F	RUS	HING			
		Att.	Yds.	Avg	. TD
MacArthur Lane		150	592	3.9	3
Cid Edwards			316		4
Johnny Roland			278		
Roy Shivers		55	202	3.7	1
,	PAS	SING			
	Att.	Comp.	Yds	. TD	Int.
Jim Hart2		110	1,62	6 8	
Pete Beathard I	41	60	1,03	0 6	12

RECEI	VING		
	No.	Yds.	TD
John Gilliam	42	837	3
MacArthur Lane	29	298	0
Jackie Smith	21	379	4
Mel Gray	18	534	4
Johnny Roland	15	108	0

# SAN FRANCISCO 49'ERS

# Nov. 23 at Dallas

1255 Post St., Suite 300
San Francisco, Calif. 94109
President — Lou Spadia
Publicity — George McFadden
Office Phone — 415/771-1149
Home Phone — 415/941-7625
Colors — 49er Gold and Scarlet
Candlestick Park — 61,115 Cap.





NOLAN

BRODIE

Att. Yds. Avg. TD

1971 Record — Won 9, Lost 5; All-Time Record — Won 183, Lost 156, Tied 15.

Head Coach — Dick Nolan (fifth season); Assistants — Chet Franklin, Mike Giddings, Don Heinrich, Doug Scovil, Jim Shofner, Dick Stanfel, Paul Wiggin.

# — SERIES HISTORY — (Series Tied 3-3-1)

Year	Site	Winner-Score	Att.	Year	Site	Winner-Score	Att.
1960	Dallas	San Fran., 26-14	10,000	1969	Dallas	Tie, 24-24	62,348
1963	San Fran.	San Fran., 31-24	29,563	1970*	San Fran.	Dallas, 17-10	59,625
1965	Dallas	Dallas, 39-31	39,677	1971**	Dallas	Dallas, 14-3	66,311
1967	San Fran	San Fran 24-16	27 182				CHICAGO AND DECEMBER.

<sup>\*</sup>Divisional Playoff Game

<sup>\*\*</sup>NFC Championship Game

1971 Results (9-5) 17 Atlanta 20 38 New Orleans 20 31 Philadelphia 3 13 °Los Angeles 20 13 °Chicago 0 26 St. Louis 14 27 *New England 10 13 Minnesota 9 20 °New Orleans 26 6 Los Angeles 17 24 N.Y. Jets 21 17 °Kansas City 26 24 °Atlanta 3 31 °Detroit 27 300 TOTALS 216 *Home Game	1972 Schedule Sept. 17—San Diego Sept. 24—@ Buffalo Oct. 1—@ N. Orleans Oct. 8—@ L. Angeles Oct. 15—N.Y. Giants Oct. 22—New Orleans Oct. 29—@ Atlanta Nov. 5—G.B. @ Mil. Nov. 12—Baltimore Nov. 19—@ Chicago Nov. 23—@ Dallas Dec. 4—Los Angeles Dec. 16—Minnesota
nome Game	Dec. 10-Willingsota

# 1971 TEAM LEADERS

Vic W	Willard Vashingtor Schreibe	1			4.0 4.2 5.3	3
		PAS	SING			
		Att.	Comp.	Yds.	TD	Int.
John	Brodie	387	208	2,642	18	24
Steve	Spurrier	4	- 1	46	0	0
		RECE	IVING			

1/20211	1110		
	No.	Yds.	TD
Ted Kwalick	52	664	5
Gene Washington		884	4
Vic Washington		317	4
Ken Willard	27	202	1
Doug Cunningham		188	0
Dick Witcher	18	250	3



# The 1971 Season At A Glance

# Cowboys 49, Bills 37 At Buffalo, September 19

	-			
Dallas Buffalo	7	21	7	14 49
Cowboys-Hill 2 run	(C	lark_	kick	)
Bills—Moses 73 pass kick).				
Bills-Simpson 6 run (	Gut	hrie	kick)	١
Cowboys—Hayes 76 (Clark kick).				
Cowboys—Garrison 3			ark k	ick).
Bills-Guthrie 40 field				
Bills—Briscoe 75 pass kick).	fro	m SI	aw	(Guthrie
Cowboys-Hill 3 run (	Cla	rk k	ick).	
Bills—Briscoe 23 pas blocked).	s fi	rom	Sha	w (kick
Cowboys-Rucker 19 (Clark kick).	рa	ss 1	rom	Morton
Cowboys-Hill I run (	Cla	rk ki	ick).	
Cowboys-Hill I run !	Cla	rk ki	ick).	
Bills—I. Hill 26 pass	fron	n Sh	aw	(Guthrie

#### **Team Statistics**

kick). Attendance—46.206.

	Cowboys	Bills
First Downs	19	18
Net Yards Gained	371	40!
Net Yards Rushing	160	66
Net Yards Passing		335
Passes	10-14	18-30
Passes Intercepted By .	3	0
Punts, Average		3-33.7
Pumbles, Fumbles Lost.	2-1	1-1
Penalties, Yards		8-95

#### Rushina

Cowboys—Hill, 22 for 84, 4 touchdowns; Garrison, 16 for 78, 1 touchdown; Reeves, 1 for 7; Ditka, 1 for minus 9.

Bills-Simpson, 14 for 25, 1 touchdown; Patrick, 7 for 30; Shaw, 1 for 11.

#### Passing

Cowboys-Morton, 10 of 14 for 221 yards, 2 touchdowns.

Bills—Shaw, 18 of 30 for 353 yards, 4 touchdowns, 3 interceptions.

#### Receiving

Cowboys—Hill, 4 for 43; Hayes, 2 for 91, 1 touchdown; Ditka, 2 for 35; Garrison, 1 for 33; Rucker, 1 for 19, 1 touchdown.

Bills—Jones, 5 for 58; Briscoe, 3 for 113, 2 touchdowns; White, 3 for 52; R. Chandler, 2 for 16; Patrick, 2 for 11; Moses, 1 for 73, 1 touchdown; 1. Hill, 1 for 26, 1 touchdown; Simpson, 1 for 4.

# Cowboys 42, Eagles 7 At Philadelphia, September 26

7 14 -- 42

Dallas ..... 0 21

Philadelphia	0 0 0 7 — 7
Cowboys-Hill I run	(Clark kick)
kick).	umble return (Clark
Clark Kicki.	4 pass from Morton
Cowboys—Richardson ton (Clark kick)	16 pass from Mor-
Cowboys—Morton 2 i	no (Ciseb biob)
Eagles—Nelson 101 Fo Attendance—65,358.	G return (Feller kick).

## **Team Statistics**

	Cowboys	Eagles
First Downs	23	12
Net Yards Gained	370	i70
Net Yards Rushing	150	32
Net Yards Passing	219	138
rasses	10 20	14-36
Passes Intercepted By	7	3
Punts, Average	2-42.5	4-41.3
Fumbles, Fumbles Loss	l I-I	1-1
Penalties, Yards	11-120	8-73

## Rushing

Cowboys—Hill, 21 for 80, I touchdown; Welch, 5 for 27, I touchdown; Williams, 8 for 26; Garrison, 8 for 15; Morton, I for 2, I touchdown.

Eagles—Bull, 5 for 8; Bouggess, 9 for 7; Bailey, 3 for 7; Arrington, 1 for 6; Hawkins, 1 for 4.

#### Passing

Cowboys—Morton, 15 of 22 for 188 yards, 2 touchdowns, 2 interceptions; Reeves, 2 of 3 for 24 yards; Staubach, 2 of 4 for 23 yards, 1 interception.

Eagles—Liske, 11 of 29 for 132 yards, 6 interceptions; Arrington, 3 of 7 for 28 yards, 1 interception.

### Receiving

Cowboys—Garrison, 7 for 56, 1 touchdown; Richardson, 3 for 43, 1 touchdown; Hill, 3 for 38; Ditka, 3 for 34; Hayes, 2 for 50; Williams, 1 for 14.

Eagles—Bouggess, 4 for 42; Jackson, 4 for 31; Ballman, 2 for 35; Hawkins, 2 for 30; Bull, 1 for 11; Carmichael, 1 for 11.

# Cowboys 16, Redskins 20 At Dallas, October 3

Dallas	0	9	0	7 16
Washington	7	7	3	3 20
Redskins-Harraway 5	7 ru	n (K	nigh	t kick).

h

Cowboys-Clark 22 field goal. Redskins-Jefferson 50 pass from Kilmer (Knight kick). Cowboys-Clark 9 field goal. Cowboys-Clark 27 field goal. Redskins-Knight 25 field goal. Redskins-Knight 32 field goal. Cowboys-Hill I run (Clark kick). Attendance-72,000.

#### **Team Statistics**

	Cowboys	Redskins
First Downs	20	14
Net Yards Gained		285
Net Yards Rushing		200
Net Yards Passing	185	85
Passes	17-35	5-10
Passes Intercepted By		0
Punts, Average	5-42.6	3-51.0
Fumbles, Fumbles Lost.		3-2
Penalties, Yards	5-35	3-15

#### Rushing

Cowboys-Hill, 19 for 65, 1 touchdown; Garrison, 5 for 13; Hayes, 2 for 7; Morton, 2 for 3; Alworth, 1 for minus 6.

18 Redskins-Harraway, 18 for 111, 1 touchdown; Brown, 21 for 81; Mason, 1 for 6; Kilmer, 1 for 2.

#### Passing

Cowboys-Morton, 11 of 26 for 124 yards; Staubach, 6 of 9 for 103 yards. Redskins-Kilmer, 5 of 10 for 94 yards, I touchdown, I interception.

#### Receiving

Cowboys-Garrison, 5 for 44; Ditka, 4 for 45; Hayes, 3 for 69; Hill, 3 for 29; Alworth, 1 for 24; Richardson, 1 for 16. Redskins-Jefferson, 2 for 67, I touchdown; Taylor, 2 for 17; Smith, I for 10.

# Cowboys 20, Giants 13 At Dallas, October 11

Dallas New York	3 3	10	7	0 — 20 7 — 13
Cowboys-Clark 42 f	ield	goal.		
Giants-Gogolak 35 Cowboys-Clark 41 f	iold iold	goal.		
Giants-Gogolak 20	field	goal.		
Cowboys—Truax 4 [Clark kick].	pass	fror	n :	
Cowboys—Hayes 48 (Clark kick).				
Giants—McNeil 24 (Gogolak kick).	pass	fron	n T	arkenton

# **Team Statistics**

Attendance-68,378.

C.	owboys	Giant
First Downs	21	18
Net Yards Gained	393	332

Net Yards Rushing 21	4 67
Net Yards Passing 17	
Passes 11	
Passes Intercepted By 0	1
Punts, Average2-	47.0 5-42.8
Fumbles, Fumbles Lost 7-	5 5-5
Penalties, Yards 6-	

#### Rushing

Cowboys—Thomas, 9 for 60; Reeves, 8 for 58; Hill, 12 for 48; Staubach; 6 for 23; Garrison, 6 for 19; Morton, 1 for 4; Williams, 3 for 2.

Giants-Duhon, II for 28; Morrison, 7 for 27; Tarkenton, I for 10; Coffey, 2 for

#### Passina

Cowboys—Staubach, 8 of 17 for 106 yards, 1 touchdown; Morton, 3 of 5 for 79 yards, 1 touchdown; Reeves, 0 of 1, I interception.

Giants-Tarkenton, 26 of 46 for 294 yards, I touchdown.

#### Receiving

Cowboys—Truax, 5 for 76, 1 touchdown; Hayes, 4 for 99, 1 touchdown; Thomas, 1 for 11; Garrison, 1 for minus 1.
Giants—Duhon, 9 for 111; McNeil, 5 for 69, 1 touchdown; Tucker, 5 for 54; Morrison, 3 for 18; Houston, 2 for 41; Coffey,

2 for 1.

# Cowboys 14, Saints 24 At New Orleans, October 17

kee kick). Saints—Durkee 36 field goal. Saints—Manning 13 run (Durkee kick)

Cowboys-Richardson 41 pass from Staubach (Clark kick) Cowboys-Hayes 16 pass from Staubach

(Clark kick) Saints—Manning 2 run (Durkee kick). Attendance—83,088.

#### **Team Statistics**

	Cowboys	Saints
First Downs	20	10
Net Yards Gained	300	157
Net Yards Rushing	96	108
Net Yards Passing	204	49
Passes	17-34	6-15
Passes Intercepted By .	1	3
Punts, Average		7-41.6
Fumbles, Fumbles Lost.		1-1
Penalties, Yards	5-58	7-63

#### Rushing

Cowboys—Thomas, 16 for 58; Garrison, 11 for 19; Staubach, 2 for 12; Reeves, 1 for 4; Welch, 1 for 3. Saints—Manning, 7 for 52, 2 touchdowns; Baker, 12 for 35; Ford, 10 for 19;

Granger, 2 for 2.

## Passing

Cowboys-Morton, 10 of 24 for 113 yards, 2 interceptions; Staubach, 7 of 10 for 117 yards, 2 touchdowns, 1 intercep-

Saints-Manning, 6 of 15 for 83 yards, I touchdown, I interception.

#### Receiving

Cowboys—Alworth, 5 for 46; Garrison, 3 for 54; Hayes, 3 for 30, 1 touchdown; Truax, 2 for 38; Pitka, 2 for 23; Richardson, 1 for 41, 1 touchdown; Thomas, 1 for

Saints-Dodd, 2 for 28; Abramowicz, 2 r 26; Baker, 1 for 29, 1 touchdown; for 26; Baker, Granger, I for 0.

# Cowboys 44, Patriots 21

# At Dallas, October 24

Dallas New England	· · · · · · ·	.10	24	0	10 -	- 44
New England		. /	U	U	14 -	— Z
Cowboys—Thomas	56	run	(Cla	rk l	(ick)	
Cowboys—Clark I	6 fi	eld o	goal.			
Patriots—Nance I	run	1Gd	gola	k k	ick).	
Cowboys—Stauba	ch 2	run	(Cla	ırk	kick)	
Cowboys-Clark I	7 fi	eld d	goal.			
Cowboys—Hayes (Clark kick).	35	pass	fro	m	Staul	oach
Cowboys—Hayes (Clark kick).	28	pass	fro	m	Staul	oach
Cowboys-Clark I	2 fi	eld o	oal.			
Patriots—Vataha (Gogolak kick).				m	Plun	kett
Cowboys-William	s 2	run	(Cla	rk l	(ick)	
Patriots—Beer 31 golak kick).	pas	s fro	m P	lunk	ett	Go-
Attendance-65,70	8.					

#### **Team Statistics**

	Cowboys	<b>Patriots</b>
First Downs	. 20	17
Net Yards Gained	. 406	259
Net Yards Rushing	168	76
Net Yards Passing	. 238	183
Passes		16-29
Passes Intercepted By		0
Punts, Average		6-41.5
Fumbles, Fumbles Lost.		2-2
Penalties, Yards	. 5-58	4-59

#### Rushing

Cowboys—Garrison, 15 for 70; Thomas, 7 for 61, 1 touchdown; Staubach, 2 for 15, 1 touchdown; Welch, 2 for 12; Reeves, 4 for 7; Williams, 3 for 7, 1 touchdown; Alworth, 1 for minus 4.

Patriots—Nance, 9 for 27, 1 touchdown; Garrett, 7 for 22; Plunkett, 2 for 15; Maitland, 4 for 11; Gladieux, 2 for 1.

#### Passing

Cowboys-Staubach, 13 of 21 for 197 yards, 2 touchdowns; Morton, 3 of 4 for 44 yards.

Patriots-Plunkett, 16 of 29 for 228

yards, 2 touchdowns, I interception.

#### Receivina

Cowboys—Hayes, 3 for 83, 2 touch-downs; Williams, 2 for 45; Alworth, 2 for 38; Adkins, 2 for 24; Ditka, 2 for 20; Garrison, 2 for 1; Truax, 1 for 19; Thomas, 1 for 12; Welch, 1 for minus 1.

Patriots—Vataha, 7 for 107, 1 touch-down; Moss, 2 for 24; Beer, I for 31, I touchdown; Gladieux, I for 25; Sykes, I for 15; Sellers, I for 12; Bryant, I for 11; Garrett, 1 for 6; Nance, 1 for minus 3.

# Cowboys 19, Bears 23 At Chicago, October 31

Dallas Chicago 10 Cowboys-Thomas 3 run (Clark kick). Bears—Douglass 9 run (Percival kick). Bears—Percival 44 field goal. Bears-Percival 38 field goal. Cowboys-Safety B. Green tackled in end zone by Welch Bears—Percival 35 field goal. Cowboys—Clark 10 field goal. Bears-Gordon 28 pass from Douglass (Douglass run). Cowboys-Richardson 45 pass from Mor-

#### Team Statistics

ton (Clark kick). Attendance-55,049

	Cowboys	Bears
First Downs	26	7
Net Yards Gained	481	194
Net Yards Rushina	139	76
Net Yards Passing	342	811
Passes	27-47	7-19
Passes Intercepted By .	1	4
Punts, Average	3-48.3	6-37.8
Fumbles, Fumbles Lost	4-3	2-1
Penalties, Yards	7-80	2-io

#### Rushina

Cowboys-Thomas 18 for 65, I touchdown; Garrison, 12 for 50; Staubach, 4 for 24.

Bears—Shy, 23 for 62; Grabowski, 3 for 7; Pinder, 1 for 5; Douglass, 5 for 3, 1 touchdown; Tucker, 1 for minus 1.

### Passing

Cowboys—Morton, 20 of 36 for 257 yards, I touchdown, 3 interceptions; Staubach, 7 of II for 87 yards, I interception. Bears—Douglass, 7 of 19 for 140 yards, I touchdown, I interception.

## Receiving

Cowboys—Alworth, 5 for 67; Garrison, 5 for 29; Hayes, 4 for 62; Ditka, 4 for 52; Thomas, 3 for 19; Adkins, 2 for 29; Reeves, 2 for 22; Richardson, 1 for 45, 1 touchdown; Truax, 1 for 19.

Bears—Gordon, 3 for 58, 1 touchdown;

Farmer, 2 for 59; Shy, 1 for 16; Tucker, 1 for 7.

## Cowboys 16, Cardinals 13 At St. Louis, November 7

Dallas	3	0	3	10 16
Cowboys—Fritsch 27 f Cardinals—Bakken 41	ield	i goa	ıl.	•
Cardinals—Williams (Bakken kick).	11	pass	fr	om Hart
Cowboys—Fritsch 14 f Cowboys—Ditka 4 p	ielo	goa fro	ıl. m	Staubach

(Reeves run). Cardinals—Bakken 36 field goal. Cowboys—Fritsch 26 field goal.

Attendance—50,486.

#### **Team Statistics**

	Cowboys	Cardinals
First Downs	20	11
Net Yards Gained	372	228
Net Yards Rushing		36
Net Yards Passing	199	192
Passes	20-31	12-23
Passes Intercepted By	0	0
Punts, Average	4-38.5	4-39.2
Fumbles, Fumbles Lost	h 0-0	2-1
Penalties, Yards		5-53

#### Rushing

Cowboys—Thomas, 26 for 101; Staubach, 7 for 60, Garrison, 5 for 12. Cardinals—Roland, 6 for 17; Lane, 4 for 10; Edwards, 4 for 5; Shivers, 2 for 4.

#### Passing

Cowboys—Staubach, 20 of 31 for 199 yards, I touchdown.
Cardinals—Hart, 12 of 23 for 227 yards, I touchdown.

#### Receiving

Cowboys—Alworth, 8 for 89; Garrison, 5 for 49; Ditka, 3 for 13, 1 touchdown; Richardson, 2 for 25; Truax, 2 for 23, Cardinals—Gilliam, 3 for 67; Lane, 3

Cardinals—Gilliam, 3 for 67; Lane, 3 for 61; Williams, 2 for 48, 1 touchdown; Smith, 2 for 37; Roland, 2 for 14.

## Ccwboys 20, Eagles 7 At Dallas, November 14

Dallas	3	7	7	3 2
Philadelphia		0	0	7 —
Cowboys-Fritsch 23	field	god	ıl	
Cowboys—Thomas I	run (	Frit	ch k	ick).
Cowbovs—Thomas 13	run	{ }- [ ]	rscn	KICK).
Cowboys-Fritsch 46	field	god	11. -1.3	
Eagles-Liske I run	Felle	r Ki	CK).	
Attendance—60,178.				

#### **Team Statistics**

C	owboys	Eagles
First Downs Net Yards Gained		14 286

Net Yards Rushing	179	44
Net Yards Passing	129	242
Passes	14-29	23-39
Passes Intercepted By	2	0
Punts, Average	6-45.8	5-41.6
Fumbles, Fumbles Lost	!-!	3-3
Penalties, Yards	10-115	7-104

#### Rushing

Cowboys—Staubach, 6 for 90; Thomas, 17 for 57, 2 touchdowns; Garrison, 15 for 32; Reeves, 2 for 0.

Eagles—Arrington, 2 for 14; Baker, 5 for 12; Woodeshick, 3 for 6; Bailey, I for 4; Davis, I for 3; Hawkins, I for 3; Bull, 4 for 1; Liske, I for I, I touchdown.

#### Passing

Cowboys—Staubach, 14 of 28 for 176 yards; Thomas, 0 of 1.
Eagles—Liske, 13 of 21 for 167 yards, 1 interception; Arrington, 10 of 18 for 91 yards, 1 interception.

#### Receiving

Cowboys—Alworth, 4 for 59; Hayes, 3 for 46; Garrison, 3 for 7; Ditka, 2 for 28; Truax, 1 for 22; Thomas, 1 for 14. Eagles—Jackson, 8 for 81; Carmichael, 4 for 74; Hawkins, 4 for 61; Baker, 3 for 22; Bull, 2 for 8; Kramer, 1 for 10; Davis, 1 for 2.

## Cowboys 13, Redskins 0 At Washington, November 21

Dallas 7 0 3 3 — 13
Washington 0 0 0 0 — 0
Cowboys—Staubach 29 run (Clark kick).
Cowboys—Clark 26 field goal.
Cowboys—Clark 48 field goal.
Attendance—53,041.

#### Team Statistics

	Cowboys	Redskins
First Downs	16	15
Net Yards Gained	279	232
Net Yards Rushing	146	65
Net Yards Passing	133	167
Passes	. 11-21	19-32
Passes Intercepted By	2	0
Punts, Average	4-38.0	4-43.2
Fumbles, Fumbles Lost	2-1	0-1
Penalties, Yards	6-30	3-50

#### Rushing

Cowboys—Thomas, 20 for 53; Staubach, 5 for 49, 1 touchdown; Garrison, 10 for 38; Hill, 2 for 6.

Redskins—Brown, 11 for 27; Harraway, 9 for 27; Jurgensen, 1 for 11.

#### Passing

Cowboys—Staubach, 11 of 21 for 151 yards.

Redskins—Kilmer, 10 of 16 for 118 yards, 1 interception; Jurgensen, 9 of 16 for 76 yards, 1 interception.

#### Receiving

Cowboys—Garrison, 4 for 48; Hayes, 2 for 40; Truax, 2 for 27; Alworth, 1 for 25; Ditka, 1 for 8; Reeves, 1 for 3.

Redskins—Dowler, 5 for 52; Harraway, 4 for 16; Jefferson, 3 for 51; Brown, 3 for 41; Mason, 3 for 30; McNeil, 1 for 4.

### Cowboys 28, Rams 21 At Dalias, November 25

Dall	as	7	7	7	7 — 28
Los	Angeles	14	0	7	0 21

Cowboys--- I. Thomas 89 kickoff return (Clark kick)

Rams-Smith I run (Ray kick).

Attendance—66.595.

Rams-Klein 33 pass from Gabriel (Ray

Cowboys-Hayes 51 pass from Staubach (Clark kick).

Cowboys-Alworth 21 pass from Staubach (Clark kick).

Rams-Curran 2 pass from Gabriel (Ray kick). Cowboys-D. Thomas 5 run (Clark kick).

#### **Team Statistics**

	Cowboys	Rams
First Downs		21
Net Yards Gained		301
Net Yards Rushing	112	74
Net Yards Passing	166	227
Passes		20-35
Passes Intercepted By	1	0
Punts, Average		4-51.0
Fumbles, Fumbles Lost		5-2
Penalties, Yards	. 4-25	3-35

#### Rushing

Cowboys-Thomas, 14 for 49, 1 touch-down; Staubach, 6 for 33; Garrison, 13 for 30.

Rams—Ellison, 13 for 30; Smith, 7 for 25, 1 touchdown; Josephson, 7 for 16; Gabriel, 4 for 4; Rentzel, 2 for minus 1.

#### Passing

Cowboys-Staubach, 8 of 14 for 176 yards, 2 fouchdowns.

Rams—Gabriel, 20 of 34 for 234 yards, 2 touchdowns, 1 interception; Rhome, 0 of L

#### Receiving

Cowboys—Garrison, 3 for 71; Alworth, 2 for 34, 1 touchdown; Thomas, 2 for 20; Hayes, 1 for 51, 1 touchdown.

Rams—Snow, 5 for 77; Josephson, 5 for 35; L. Smith, 4 for 32; Klein, 3 for 50, 1 touchdown; Rentzel, 1 for 41; Curran, 1 for 2, 1 touchdown; Ellison, 1 for minus 3.

### Cowboys 52, Jets 10 At Dallas, December 4

Cowboys-I. Thomas Int. bickoff return	Dallas New York	28 0	10	7	7 — 52 0 — 10
(Clark Rick)					

Cowboys—Hill 27 pass from Staubach (Clark kick).

Cowboys-Hill 27 pass from Staubach (Clark kick).

Cowboys—D. Thomas 3 run (Clark kick).
Cowboys—Hill 9 run (Clark kick).
Jets—Howfield 35 field goal.
Cowboys—Clark 45 field goal.
Cowboys—D. Thomas 18 pass from Staubach (Clark kick). Jets-Nock | pass from Davis (Howfield kick).

Cowboys-Alworth 20 pass from Morton (Clark kick). Attendance—66,689.

#### **Team Statistics**

	Cowboys	Jets
First Downs Net Yards Gained Net Yards Rushing Net Yards Passing	. 439 . 218	12 149 130 19
Passes Passes Intercepted By Punts, Average Fumbles, Fumbles Lost Penalties, Yards	. 3 . 2-23.0	6-20 0 3-41.3 4-3 2-20

#### Rushing

Cowboys—Thomas, 14 for 112, 1 touchdown; Hill, 11 for 62, 1 touchdown; Williams, 7 for 32; Welch, 4 for 9; Staubach, I for 3.

Jets-Davis, 3 for 37; Riggins, 13 for 36; Harkey, 9 for 31; Booxer, 2 for 12; Nock, 2 for 8; McClain, 1 for 6.

#### Passing

Cowboys—Staubach, 10 of 15 for 168 yards, 3 touchdowns; Morton, 4 of 6 for 75 yards, I touchdown.

Jets-Davis, 5 of 15 for 7 yards, 1 touchdown, 2 interceptions; Namath, 1 of 5 for 20 yards, 1 interception.

#### Receiving

Cowboys—Hill, 4 for 80, 2 touchdowns; Ditka, 4 for 64; Alworth, 3 for 54, 1 touchdown; Hayes, 1 for 19; Thomas, 1 for 18, 1 touchdown; Truax, 1 for 8. Jets-Riggins, 3 for 2; Maynard, 1 for 20; Caster, 1 for 4; Nock, 1 for 1, 1 touchdown.

## Cowboys 42, Giants 14 At New York, December 12

Dallas .....14 14 14 0 -- 42 New York ..... 0 7 --- 14 Cowboys-Hayes 46 pass from Staubach (Clark kick)

Cowboys-Thomas 3 run (Clark kick). Cowboys-Hill 10 pass from Staubach (Clark kick).

Cowboys-Hayes 85 pass from Staubach (Clark kick).

Giants-Hermann 6 pass from Tarkenton

(Gogolak kick).

Cowboys.—Thomas 7 run (Clark kick).
Cowboys.—Hill 4 run (Clark kick).
Giants.—Athas 37 interception return (Gogolak kick).

Attendance-62,815.

### **Team Statistics**

	Cowboys	Giants
First Downs Net Yards Gained Net Yards Rushing Net Yards Passing Passes Passes Intercepted By Puntls, Average Fumbles, Fumbles Los'	23 439 197 242 12-22 2 4-35.5	17 247 64 183 25-43 2 6-41.5 5-2
Passes Intercepted By Punts, Average	2 4-35.5 h 1-1	2 6-41.5

#### Rushing

Cowboys—Thomas, 16 for 94, 2 touch-downs; Hill, 13 for 89, 1 touchdown; Hayes, 1 for 11; Reeves, 1 for 3; Welch, 2 for 0.

Giants—Thompson, 8 for 35; Coffey, 5 for 16; Johnson, 1 for 10; Morrison, 2 for 3; Frederickson, 2 for 0.

#### Passing

Cowboys—Staubach, 10 of 14 for 232 yards, 3 touchdowns; Morton, 2 of 6 for 30 yards, 1 interception; Hill, 0 of 1, 1 interception; Reeves, 0 of 1.

Giants—Tarkenton, 17 of 29 for 151 yards, 1 touchdown, 2 interceptions; Johnson, 8 of 14 for 74 yards.

#### Receiving

Cowboys—Hayes, 4 for 154, 2 touchdowns; Hill, 4 for 50, 1 touchdown; Ditka, 2 for 32; Alworth, 2 for 26.

Giants—Hermann, 7 for 91, 1 touch-down; Thompson, 6 for 37; Tucker, 5 for 54; Morrison, 5 for 35; Coffey, 2 for 8.

### Cowboys 31, Cardinals 12 At Dallas, December 18

DallasSt. Louis	7	14	0	10 —	31 12
Cowboys—Thomas Cowboys—Thomas	53 run	(Clar	rk k	ick). ck).	
Cardinals—Bakken Cowboys—Thomas	RIA TEAL	00	aı.		ach
(Clark kick). Cardinals—Bakken					
Cardinals—Bakken Cardinals—Bakken	23 110	a go	aı.		
Cowboys—Clark 2	4 field	goal			

Cowboys-Thomas 3 run (Clark kick). Attendance-66,672.

#### **Team Statistics**

Co	wboys	Cardinals
First Downs	18	14
Net Yards Gained		215
Net Yards Rushing	205	88
Net Yards Passing	118	127
Passes	10-16	12-43
Passes Intercepted By	1	1
Punts, Average	4-38.5	5-36.4
Fumbles, Fumbles Lost	4-3	5-1
Penalties, Yards	8-60	2-20

#### Rushing

Cowboys—Thomas, 18 for 83, 3 touchdowns; Garrison, 11 for 53; Hill, 6 for 34; Staubach, 2 for 24; Ditka, I for II. Cardinals—Edwards, 20 for 65; Gilliam, 1 for 12; Roland, 5 for II.

#### Passing

Cowboys—Staubach, 10 of 16 for 147 yards, 1 touchdown, 1 interception. Cardinals—Hart, 11 of 36 for 141 yards, 1 interception; Beathard, 1 of 7 for 2 yards.

#### Receiving

Cowboys—Thomas, 3 for 61, 1 touchdown; Hayes, 3 for 46; Alworth, 1 for 25; Ditka, 1 for 6; Garrison, 1 for 5; Hill, 1

For 4. Cardinals—Gilliam, 4 for 49; Gray, 2 for 49; Hyatt, 2 for 24; Roland, 2 for 11; Edwards, 2 for 10.

### 1971 Team **Statistics**

Cowboys	Opponents
288 First Downs	200
135First Downs Rushing	
144 First Downs Passing	
9First Downs by Pena	lty16
5,035 Total Offensive Yarda	ge3,468
905Total Offensive Play	
5.6Average Gain Per Ple	ay4.2
2,249Net Rushing Yarda	ge
512Total Rushing Plays	353
4.4Average Gain Per R	ush3.2
2.786Net Passing Yarda	ge2,324
32-251 Traps-Yards Lost	43-336
361-206-14 AttCompInt	421-209-26
7.1Average Gain Per P	ass5.0
56-41.6 Punts-Average .	65-41.5
1Punts Had Blocked	iI
30-21 Fumbles-Lost	40-25
94-952 Penalties-Yards	61-647

# Dallas Cowboys Final 1971 Statistics

DECIII	TS (11-3)	-				
Cowboys	13 (11-3)	Орр.	Pio	ıyer Ne	CEIVING D. Yds. Av	- I- TD
(W) 49 At Buffal		6,206) 37		rrison 4	o. Yds. Av 0 396 9.	g. <b>Lg. TD</b> 9 36 1
(W) 42 At Philad	elphia (6	5,358) 7	' Ha	ves 31	5 840 24	
(L) 16 WASHIN (W) 20 N. Y. GI		2,000) 20	Alv	worth 30 ka 30	4 487 14.	3 26 2
[W] 20 N. Y. GI	ANIS 16	8,378}  3 3,088) 24	Dit	ka 30	360 12.	0 29 I
(W) 44 NEW EN	AI CINEDIO	3,088) 24 5,708) 21	, 1111 Tr.,	i [!	9 244 12. 5 232 15.	
(L) 19 At Chica	an (5	5,049) 23		Thomas 1	5 232 15. 3 153 11.	
(W) 16 At St. Lo	uis (5	0,486) 13	Ric	:hardson 1	B 170 21.	
(W) 20 PHILADE	LPHIA (6	0,178} 7	Ad	kins	4 53 13.	3 23 0
(W) 13 At Washi (W) 28 LOS ANG	ngton (5	3,041) 0		lliams		
(W) 28 LOS ANG	S 16	6,595} 21 6,689) 10	Kee	eves	3 25 8.	3 11 0
(W) 42 At N. Y.	Giants (6	2,815) 14	TO	TALS 20	1/171; Welci	7 85T 22
(W) 31 ST. LOUI:	5 (6	6,672) 12	OP	Others: Rucker TALS 20 P. TOT. 20	2660 12.	7 75T 15
sco	DRING	_				S
Player TD Clark 0		G Pis.		WBOYS	6 139 72	
D. Thomas13	47-47 13 0-0 0	-25 86 -0 78	UP	LOMEMI2	2 59 32	69—222
Hill11		-0 /8 -0 66	Pla		FF RETURNS o. Yds. Av	
			Ha	rris 29	o. Yds. Av	g. Lg. TD
Fritsch 0	2-2 5	·8 i7	ı.	Thomas	7 295 42.	1 101T 2
Other TDs: Rich	ardson 3, A	Alworth 2,	(	Others: Welch	4/105; Ditka	3/30: D.
Garrison 2, Stauba	ch 2, I. Thor	nas 2 <u>.</u> Dit-	The	omas 2/64; Wa	ters 1/18; L	ewis 1/15:
Ka I, LIIIY I, MOTT	On I, Rucke	г I, Iruax	Ha	yes 1/14; Willi	ams_1/12;_(	Preen 1/0.
Hayes 8 Fritsch 0 Other TDs: Rich Garrison 2, Stauba, ka 1, Lilly 1, Mort 1, Welch 1, Willian TOTALS 50	15 I. 50-50 IR	-33 404*	OP.	rris 2 Thomas 2 Others: Welch 2 Omas 2/64; Wayes 1/14; Willi TALS 5 P. TOT. 70	J 13/6 27.	5 101T 2
OPP. TOT25	24-25 16	-23 222	٥.	PUNT	RETURNS	0 52 0
*Includes safety	by Welch, P	AT run by	Pla	ver No	Yds Ava	Lg. FC TD
Reeves.			Ha	rris	129 7.6	35 8 0
Clark FGs: 42M,	48M, 48M,	22, 9, 27,	Wa	ters 9	109 12.1	42 5 0
Clark FGs: 42M, 42, 41, 41M, 50M, 42M, 29M, 10, 43M	10, 17, 45M	, 12, 21M, 48, 47M	fro	Others: Adkins	4/5; Hayes	1/5; Ren-
45, 24. Opp. FGs: 40, 36, 44, 38, 35, 41, 35, 35M, 23M, 33, RUS	, 20, 31W,	70, 77141,	10	I/FC.	248 8.0	42 I4 0
Opp. FGs: 40,	49M, 25, 3:	2, 35, 20,	OP	P. TOT 26	231 8.9	42 14 0 43 15 0
36, 44, 38, 35, 41,	47M, 36, 2	22M, 31M,		INTED	CEPTIONS	
35, 35M, 23M, 33,	29, 23, 35, SHING	45M.	Pla	yer N derley N wley N ofro	o. Yds. Avg	. Lg. TD
Player Att.	Yds. Avg	. Lg. TD	Ho	deriey	182 30.3	46 0
D. Thomas	793 4.5		Rer	nfro 2	1 11 20	53 0
Hill106	468 4.4		Wa	ters	37 185	7 0 30 0
Garrison127	429 3.4		301	Qan	2 34 17.0	23 0
Staubach 41	343 8.4		Gre	een	2 16 8.0	7.5
Reeves 17 Williams 21	79 4.6 67 3.2		1/0	thers: Edwards	2/0; Harris	2/0; Lewis
Welch14	51 3.6		1/0			
Hayes3	18 6.0		OP.	TALS 26 P. TOT. 14 OPP. FUMB	1 304 217	53 0 60 I
Morton 4	9 27			OPP. FUMB	LE RECOVE	SIES
Ditka 2	2 1.0		FIG	yer j	No. Yds. Av	a. la TD
Ditka 2 Alworth 2 TOTALS 512	-10 -5.0 2249 4.4		Col	le	4 20 5.	0 20 0
OPP. TOT. 353	1144 3.2		rie	Others: Howley 3/—6; Edwar wis 2/0; Lilly 1 0; Hayes 1/0; F	3/0; Jordan	,3/0; Har-
PUI	ITING	. 371 0	Lev	wis 2/0. Lilly 1	735 2/5; W	elch 2/5;
Player No. 1	íds. Avg.	Lg. Blk.	1/0	Haves 1/0: P	ugh 1/0: W	allace 1/0
Widby56	329 41.6	59 I				20 0
OPP. TOT65	2697 41.5	58 1	OP	P. TOT	21 75 3.	
		P	ASSING			
B1	_			_ Avg. G	ain	
Player Att. Staubach211	Comp.		raps/Lost	Pct. Per A	tt. Lg.	Int. TD
Morton143	126 78	1882 1131	23/175 9/76	59.7 8.9 54.5 7.9	85T	4 15
Reeves 5	, °	24	0/0	54.5 7.9 40.0 4.8		8 7 1 0
D. Thomas I	Ō	0	0/0	0.0 0.0		0 0
Hill	Ō	0	0/0	0.0 0.0		ĭ
TOTALS361	206	3037	32/251	57.1 8.4	85T	14 22
OPP. TOT421	209	2660	43/336	49.6 6.3	75T	26 15

## **Divisional Playoff**

BLOOMINGTON, Minn., Dec. 25 — The teams with the two best records in the NFL, Dallas and Minnesota, met on the Vikings' turf on Christmas Day and the opportunistic Cowboys qualified for the National Conference title game with a 20-12 victory.

Minnesota was a team that had capitalized on opponents' mistakes all year in building an 11-3 record. But this time the Cowboys recovered a Viking fumble and intercepted four passes en route to their

eighth straight victory.

Mike Clark kicked a 26-yard field goal 9:06 into the game for a 3-0 Cowboys lead. At halftime it was 6-3, Dallas, and the Cowboys put it

away with two touchdowns in the third quarter.

First, Duane Thomas, the game's leading rusher with 66 yards in 21 carries, followed John Niland's block for a 13-yard scoring run. Then Roger Staubach, who completed 10 of 14 passes for 99 yards with no interceptions, found Bob Hayes in the back of the end zone for a nine-vard touchdown pass.

a lillie-yard toucher	Cowboys 2	O VILI	nac 12			
	COMBOYS A	O, VIKI	nys i =	•	_	2
Dallas	3	3	14	U		_
Minnesota	_	3	0	9	_	1
Cowboys — Clark 26	field goal.					
Vikings — Cox 27 fie	ld goal.					
Cowboys — Clark 44	field goal.					
Cowboys - D. Thom	as 13 run (C	lark kı	CKI.	Liak)		
Cowboys — Hayes 9	pass from	raubac	n (Clark	V Dage		
Vikings — Safety Sta	ubach tacki	ed in ei	10 ZONE D	yrage		
Vikings — Voigt 6 pa	ss from Cuc	zzo (C	OX KICK).			
Attendance — 49,10	0.					
	TEAM S	TATIST	IC2			

TEAM S	Cowboys	Vikings
First Downs	10	17
Net Yards Gained	183	311
Net Yards Rushing	98	101
Net Yards Passing	85	210
Passes	10-14	19-38
Passes Intercepted By	4	0
Punts, Average	7-37.0	4-43.5
Fumbles, Fumbles Lost	0-0	1-1
Penalties, Yards	2-10	2-18
RU:	SHING	

Cowboys - D. Thomas, 21 for 66; Hill, 14 for 28; Garrison, 2 for 2; Staubach, 2 for 2. Vikings - Jones, 15 for 52; Lee, 3 for 28; Osborn, 6 for 13; Lindsey.

I for 6: Grim, I for 2.

#### PASSING

Cowboys — Staubach, 10 of 14 for 99 yards, 1 touchdown. Vikings — Cuozzo, 12 of 22 for 124 yards, 1 touchdown, 2 interceptions; Lee, 7 of 16 for 86 yards, 2 interceptions.

#### RECEIVING

Cowboys — Hayes, 3 for 31, 1 touchdown; Alworth, 2 for 33; Ditka, 2 for 18; Hill, 2 for 14; D. Thomas, 1 for 3.

Vikings — Washington, 5 for 70; Grim, 4 for 74; Voigt, 4 for 46, 1 touchdown; Reed, 4 for minus-3; Lindsey, 1 for 25; White, 1 for minus-2.

0 2

## **National Conference Finals**

DALLAS, Jan. 2 — A big play by an old pro provided the key as the Cowboys stopped the San Francisco 49ers, 14-3, to bring the NFC championship to Dallas for the second straight year.

Defensive end George Andrie, a 10-year veteran, intercepted a second-quarter John Brodie pass at the 49ers' nine-yard line and rumbled to the two. Calvin Hill scored on his second thrust from there and a scoreless tie suddenly became a 7-0 Dallas advantage.

A 20-yard field goal by Bruce Gossett in the third quarter cut the Cowboys' lead to 7-3.

Roger Staubach then directed an 80-yard, 14-play drive culminating in Duane Thomas' two-yard touchdown run with 5:43 elapsed in the final period. That made it 14-3, and the Dallas "Doomsday Defense" kept things under control the rest of the way. The Cowboys headed for Super Bowl VI in New Orleans to meet the Miami Dolphins.

#### Cowboys 14, 49ers 3

San Francisco	0	0	3	0	_	3
Dallas	0	7	Ō	•	_	14
Cowboys Hill I run	(Clark k	ick).	-	•		17
49ers - Gossett 20 fie	ld goal.					
Cowboys - D. Thomas	2 run (C	lark kiel	c).			
Attendance - 66,311.						

#### TEAM STATISTICS

	49ers	Cowboys
First Downs	9	16
Net Yards Gained	239	244
Net Yards Rushing	61	172
Net Yards Passing	178	72
Passes	14-30	9-18
Passes Intercepted By	0	3
Punts, Average	6-38.1	6-45.0
Fumbles, Fumbles Lost	0-0	2-1
Penalties, Yards	1-12	2-30

#### RUSHING

49ers — V. Washington, 10 for 58; Willard, 6 for 3. Cowboys — Staubach, 8 for 55; Garrison, 14 for 52; D. Thomas, 15 for 44, 1 touchdown; Hill, 9 for 21, 1 touchdown.

#### PASSING

49ers — Brodie, 14 of 30 for 184 yards, 3 interceptions. Cowboys — Staubach, 9 of 18 for 103 yards.

#### RECEIVING

49ers — G. Washington, 4 for 88; Kwalick, 4 for 52; V. Washington, 3 for 28; Willard, 1 for 6; Witcher, 1 for 6; Cunningham, 1 for 4.

Cowboys — Truax, 2 for 43; Hayes, 2 for 22; Alworth, 1 for 17; Reeves, 1 for 17; D. Thomas, 1 for 7; Ditka, 1 for 5; Garrison, 1 for minus-8.

## Super Bowl VI

NEW ORLEANS, Jan. 16 - The Cowboys never took the pressure off the Miami Dolphins in a 24-3 triumph that marked the first

World Championship for the 12-year-old team from Dallas.

A rushing attack that piled up 252 yards complemented two touchdown passes by Roger Staubach - the game's MVP - as the Cowboys won their 10th straight game. Duane Thomas ran for 95 yards in 19 carries and Walt Garrison picked up 74 yards in 14 rushes.

Just as he did in Super Bowl V, Mike Clark got the Cowboys started with a field goal. But this one, from nine yards out late in

the first quarter, gave Dallas a lead it never relinquished.

Staubach's seven-yard scoring pass to Lance Alworth put the Cowboys on top at halftime, 10-3. Duane Thomas scored on a three-yard run in the third period and Staubach connected with Mike Ditka on a seven-yard touchdown pass in the last quarter to wrap it up.

The Dallas defense, led by Bob Lilly up front, Chuck Howley at linebacker and Mel Renfro in the secondary, limited Miami to 185 yards total offense. The Dolphins' league-leading running attack was

held to 80 yards.

u to oo yarus.	Cowboys	24. Doin	hins 3			
Dallas		7	7	-	_	
Miami		3	0	0	_	3
Cowboys — Clark 9 Cowboys — Alwort Dolphins — Yeprem Cowboys — D. Thor Cowboys — Ditka 7 Attendance — 81,0	h 7 pass fron ian 31 field nas 3 run (C ' pass from S 35.	goal. Iark kic taubach	k). (Clark		).	
	TEAM :	STATIST	ICS			

IEAM 3	INITIO	
	Cowboys	Dolphins
First Downs	23	10
Net Yards Gained	352	185
Net Yards Rushing	252	80
Net Yards Passing	100	105
Passes	12-19	12-23
Passes Intercepted By	i	0
Punts, Average	5-37.2	5-40.0
Fumbles, Fumbles Lost	1-1	2-2
Penalties, Yards	3-15	0-0
Tellerines, Taras		

RUSHING

Cowboys - D. Thomas, 19 for 95, I touchdown; Garrison, 14 for 74; Hill, 7 for 25; Staubach, 5 for 18; Ditka, 1 for 17; Hayes, 1 for 16; Reeves. 1 for 7.

Dolphins - Kiick, 7 for 40; Csonka, 9 for 40; Griese, 1 for 0.

### PASSING

Cowboys - Staubach, 12 of 19 for 119 yards, 2 touchdowns. Dolphins - Griese, 12 of 23 for 134 yards, 1 interception.

#### RECEIVING

Cowboys - D. Thomas, 3 for 17; Alworth, 2 for 28, 1 touchdown; Ditka, 2 for 28, 1 touchdown; Hayes, 2 for 23; Garrison, 2 for 11; Hill, 1 for 12.

Dolphins - Warfield, 4 for 39; Kiick, 3 for 21; Csonka, 2 for 18;

Fleming, I for 27; Twilley, I for 20; Mandich, I for 9.

# Cowboys Leaders By Years

1961     *Perkins, Don     200     815     4.1     47     4       1962     Perkins, Don     222     945     4.3     35     7						
1960     Dupre, L. G.     104     362     3.5     18     3       1961     *Perkins, Don     200     815     4.1     47     4       1962     Perkins, Don     222     945     4.3     35     7       1963     Perkins, Don     149     614     4.1     19     7       1964     Perkins, Don     174     768     4.4     59     6	20 6 5 10 5 7 6 6					
1961     *Perkins, Don     200     815     4.1     47     4       1962     Perkins, Don     222     945     4.3     35     7       1963     Perkins, Don     149     614     4.1     19     7       1964     Perkins, Don     174     768     4.4     59     6	6 5 10 5 7 6 6					
1962     Perkins, Don     222     945     4.3     35     7       1963     Perkins, Don     149     614     4.1     19     7       1964     Perkins, Don     174     768     4.4     59     6	5 10 5 7 6 6					
1963 Perkins, Don 149 614 4.1 19 7 1964 Perkins, Don 174 768 4.4 59 6	10 5 7 6					
1964 Perkins, Don	5 7 6 6					
10/F Builting Day 177 /00 20	7 6 6					
	6 6					
1966 Reeves, Dan	6					
1967 Perkins, Don						
1968 Perkins, Don	^					
1969 *Hill, Calvin 204 942 4.6 55 8	-					
1070 *Thomas Duane     51 903 F3 4=	2					
1071 Thomas Duano 175 703 47	-					
1971 Homas, Duane 173 773 4.6 56 11 11,	7					
PASSING NFL/						
Year Player Att. Comp. Pct. Yds. TD Int. Ra	Ċ					
1960 LeBaron, Eddie 225 111 49.3 1,736 12 25						
1961 LeBaron, Eddie 236 120 50.8 1,741 14 16	8 9					
1962 LeBaron, Eddie 166 95 57.2 1.436 16 0	3					
1963 Meredith, Don 310 167 53.9 2,381 17 18 1	Õ					
1964 Meredith, Don 323 158 48.9 2,143 9 16	5					
1965 Meredith, Don 305 141 46.2 2,415 22 13	8					
1966 Meredith, Don 344 177 51.5 2,805 24 12 1967 Meredith, Don 255 128 50.2 1,834 16 14	4					
10/0 1/1 0	8					
1040 Mouton Costs 202 142 524 6440 21	2					
1070 Martan Casia 207 102 403 1010	5					
1971 Staubach, Roger 211 126 59.7 1,882 15 4 1/						
, , , , , , , , , , , , , , , , , , , ,	ı					
RECEIVING NFL						
Year Player No. Yds. Avg. Long TD Rar	_					
1960 Doran, Jim	ì					
1961 Howton, Billy 56 785 14.0 53 4	6					
1962 Howton, Billy 49 706 14.4 69 6	5					
Clarke, Frank 47 1,043 22.2 66 14 1	8					
	3					
	3					
1044 Harris Pul. 144 1 222	3					
10/7 D. ( ) L	4					
1049 Partial Language	6					
1949 Pontal Lanca 42 040	3					
1970 Hayes, Bob						
1971 Garrison, Walt 40 396 9.9 36 1 23/1						

	PU	NTING			Had	NFL/ NFC
Year	Player	No.	Avg.	Long	Blocked	
1960	Sherer, Dave	57	42.5	67	I	7
1961	*Green, Allen		36.7	53	1	14
1962	Baker, Sam		45.4	72	Ó	3
1963	Baker, Sam		44.2	64	ō	7
1964	*Lothridge, Billy	62	40.3	75	ī	15
1965	Villanueva, Danny		41.8	58	ò	io
1966	Villanueva, Danny		39.2	58	Ĭ	13
1967	Villanueva, Danny		40.4	57	ó	9
1968	Widby, Ron		40.9	84	ŏ	ź
1969	Widby, Ron		43.3	62	ő	2
1970			41.3	59	ĭ	10/2
1971	Widby, Ron	07	41.6	59	i	8/3
1771	Widby, Ron	30	41.0	37		NFL/
		ORING			_	NFC
Year	Player	TD	PAT	FG	Tot.	Rank
1960	Cone, Fred	0	21	6	39	27
	Dupre, L. G	5	0	0	30	37
1961	Clarke, Frank	9	0	0	54	22
1962	Baker, Sam	0	50	14	92	6
		14	0	0	84	7
1963	Baker, Sam	0	38	9	<b>6</b> 5	14
		0 1	0	0	60	15
1964	*VanRaaphorst, Dick	0	28	14	70	13
	Perkins, Don	6	0	0	36	36
1965	Villanueva, Danny	0	37	16	85	10
		13	0	0	78	11
1966	Villanueva, Danny	0	56	17	107	2
		16	0	0	96	6
1967		11	0	0	66	16
1968	Clark, Mike	0	54	17	105	2
		2	0	0	72	13
1969	Clark, Mike	0	43	20	103	2
		13	0	0	78	9
1970	Clark, Mike	Ō	35	18	89	12/8
		Ĭ	Ö	Ö		7/16
1971	Clark, Mike	Ō	47	13	86	13/7
		3	Ô	Ō	78	16/8
	momas, Duane	•	•	•		NFL/
	KICKOF	F RETUI	RNS			NFC
Year	Player No.	Yds.	Avg.	Long	TD	Rank
1960	Franckhauser, Tom26	526	20.2	46	0	19
1961	*Marsh, Amos 26	667	25.7	79	0	13
1962	Marsh, Amos 29	725	25.0	101	1	10
1963	*Stiger, Jim	432	24.0	66	0	12
1964	*Renfro, Mel 40	1,017	25.4	65	Ŏ	7
1965	Renfro, Mel 21	630	30.0	100	Ĭ	4
	*Hayes, Bob 17	450	26.5	66	ò	7
1966	Renfro, Mel 19	487	25.6	87	Ĭ	9
1967	Garrison, Walt 20	366	18.3	36	ò	23
1968		590	25.7	40	ŏ	7
1969	Baynham, Craig 23	283	21.6	30	Ö	29
1707	*Flowers, Richmond II	203	71.0	30	U	7.1

							NFL/
							NFC
Year	Player _	No.	Yds.	Avg.	_		Rank
1970	*Thomas, Duane		416	21.9	33	0	23/10
1971	Harris, Cliff	29	823	28.3	77	0	4/4
		FIELE	GOALS				NFL/ NFC
Year	Player	A	tt. Mad	e	Avg.	Long	Rank
1960	Cone, Fred		13 6		.462	45	12
1961	Bielski, Dick		9 6		.667	42	13
1962	Baker, Sam				.519	53	3
1963	Baker, Sam				.450	53	12
1964	*VanRaaphorst, Dick				.483	43	8
1965	Villanueva, Danny	3	27 16		.593	41	7
1966	Villanueva, Danny		31 17		.586	37	8
1967	Villanueva, Danny		23 9		.391	34	14
1968	Clark, Mike				.586	50	7
1969 1970	Clark, Mike				.555	47	5
1970	Clark, Mike Clark, Mike				.667 .520	43 48	7/4
17/1	Clark, Mike		15 15		.520	40	19/9
		PIINT	RETURNS				NFL/ NFC
Year	Player	No.	Yds.	Avq.	Long	TD	Rank
1960	Butler, Bill		131	10.1	46	0	2
1961	*Marsh. Amos		7 i	5.1	19	ŏ	14
1962	Lockett, J. W.		45	5.6	17	ŏ	14
1963	*Stiger, Jim		141	10.1	45	ŏ	
1964	*Renfro, Mel		418	13.1	69	Ī	3
1965	Renfro, Mei	24	145	6.0	35	0	9
1966	Hayes, Bob	17	106	6.2	18	0	7
1967	Hayes, Bob		276	11.5	69	į	2
1968	Hayes, Bob		312	20.8	90	2	I
1969	Hayes, Bob		179	9.9	50	0	3
1970	Hayes, Bob	15	116	7.7	34	0	20/7
1971	Harris, Cliff	17	129	7.6	35	0	11/4
		INTER	CEPTIONS				NFL/
Year	Player	No.	Yds.	Avq.	Long	TD	NFC Rank
1960	Bishop, Don		13	4.3	13	0	25
1700	Franckhauser, Tom	. 3	iĭ	3.7	. 3	ŏ	25 25
1961	Bishop, Don		172	21.5	5 <b>7</b>	ŏ	25
1962	Bishop, Don		134	22.3	44	ŏ	9
1963	Green, Cornell		211	30.1	55	ŏ	6
1964	*Renfro, Mel		110	15.7	39	Ĩ	4
1965	Green, Cornell		49	16.3	43	0	27
	Livingston, Warren	3	5	1.7	5	0	27
	*Logan, Obert		5	1.7	3	0	27
1966	Green, Cornell		88	22.0	41	Ţ	21
1967	Green, Cornell		52	7.4	28	0	7
	Renfro, Mel	7	38	5.4	30	0	9
1968	Howley, Chuck	6	115	19.2	58	1	11
1969	Renfro, Mel		118	11.8	41	0	1
1970	*Waters, Charlie		45 182	9.0 30.3	20 46	0	16/9
1971	Adderley, Herb	6	102	30.3	40	U	9/4

## **Cowboys Statistical History**

(ALL FIGURES ARE PER GAME AVERAGE)

OFFENSE												
	1960	1961	1962	1963	1964	1965	1966	1967	1968	1969	1970	1971
No. Rushes	-25.8	29.6	31.0	30.0	31.1	29.7	33.6	34.1	34.3	38.0	37.3	36.6
Yards Rushing	87.4	103.0	145.7	128.2	120.8	114.9	151.6	135.7		162.6	164.3	160.6
Yards Passing	175.3	190.1	205.I	176.3	143.8	170.5	215.9	199.9		203.3	174.6	199.0
Total Yards	262.8	320.0	350.9	304.5	264.6	285.4	367.5	335.6		365.8	338.9	359.6
Pass Attempts	29.5	30.1	27.1	26.8	28.9	25.9	29.5	29.8	28.5	25.4	21.2	25.8
Pass Comp		15.4	14.3	14.3	13.7	12.0	15.3	15.0	15.5	13.5	10.6	14.7
Had Int	2.8	1.9	1.2	1.5	1.7	1.3	1.0	2.0	1.3	1.3	1.1	1.0
Pct. Comp	46.0	50.9	52.6	53.3	47.5	46.4	51.8	50.4	54.4	53.2	50.2	57.1
TD Passes	1.4	1.6	2.2	1.4	0.7	1.8	1.9	2.0	1.8	1.5	1.3	1.6
First Downs	15.0	17.1	17.6	17.7	16.4	15.1	20.5	18.6	21.2	19.6	16.4	20.6
Points Scored		16.9	28.4	21.8	17.9	23.2	31.8	24.4	30.8	26.4	21.4	29.0
Touchdowns	1.9	2.1	3.6	2.9	2.1	2.9	4.0	3.2	3.9	1.6	2.5	3.6
FG Attempts	1.1	1.7	1.9	1.4	2.1	1.9	2.2	1.6	2.0	2.6	1.9	2.4
FGs Made	0.5	0.5	1.0	6.0	1.0	1.1	1.2	0.6	1.2	1.4	1.3	1.3
No. Punts	5.0	4.4	4.1	5.1	5.6	5.2	4.6	4.8	4.2	4.5	4.9	4.0
Punting Avg	41.3	36.7	45.4	44.2	38.9	41.3	39.2	40.4	40.9	43.3	41.3	41.6
Fumbles	1.8	3.3	2.3	2.1	2.8	2.2	1.6	1.9	1.5	2.0	2.1	2.1
Fumbles Lost	1.4	1.5	1.4	1.1	1.4	1.2	0.7	1.0	1.0	0.9	0.9	1.5
Penalties	5.2	3.4	4.4	4.8	6.9	5.6	5.9	5.8	5.5	5.8	6.2	6.7
Yards Penalized .	50.0	30.5	45.6	44.8	68.0	50.7	58.9	56.1	53.6	60.0	66.7	68.0
Yds. Lost Att.												
to Pass	23.7	18.4	17.4	23.6	35.9	26.4	22.0	21.0	17.8	26.1	21.1	17.2
Times Trapped				3.1	4.9	3.9	3.0	3.0	2.4	1.8	2.8	2.3
				-		CE				_		
				— DI	EFEN	SE -						
	1960	1961	1962	— DI	1964	1965	1966	1967	1968	1969	1970	1971
No. Rushes		1961 32.4	1962 27.6		1964 31.3	1965 30.1	25.4	24.2	26.4	22.4	29.6	1971 25.2
No. Rushes Yds. Rushing	37.3			1963	1964 31.3 107.4	1965 30.1 103.1	25.4 84.0	24.2 77.2	26.4 85.3	22.4 75.0	29.6 118.3	25.2 81.7
	37.3 186.8	32.4	27.6	1963 32.5	1964 31.3 107.4 160.4	1965 30.1 103.1 196.3	25.4 84.0 170.1	24.2 77.2 199.3	26.4 85.3 174.1	22.4 75.0 189.8	29.6 118.3 159.0	25.2 81.7 166.0
Yds. Rushing	37.3 186.8 177.5	32.4 154.4	27.6 107.9	1963 32.5 149.6	1964 31.3 107.4 160.4 267.9	1965 30.1 103.1 196.3 299.4	25.4 84.0 170.1 254.1	24.2 77.2 199.3 276.5	26.4 85.3 174.1 259.5	22.4 75.0 189.8 265.5	29.6 118.3 159.0 277.3	25.2 81.7 166.0 247.7
Yds. Rushing Yds. Passing	37.3 186.8 177.5	32.4 154.4 173,6	27.6 107.9 262.4	1963 32.5 149.6 230.8	1964 31.3 107.4 160.4	1965 30.1 103.1 196.3 299.4 30.3	25.4 84.0 170.1 254.1 32.6	24.2 77.2 199.3 276.5 34.4	26.4 85.3 174.1 259.5 30.6	22.4 75.0 189.8	29.6 118.3 159.0	25.2 81.7 166.0
Yds. Rushing Yds. Passing Total Yards Pass Att.	37.3 186.8 177.5 364.3	32.4 154.4 173.6 328.0	27.6 107.9 262.4 370.3	1963 32.5 149.6 230.8 380.4	1964 31.3 107.4 160.4 267.9	1965 30.1 103.1 196.3 299.4 30.3 14.6	25.4 84.0 170.1 254.1 32.6 15.1	24.2 77.2 199.3 276.5 34.4 18.6	26.4 85.3 174.1 259.5	22.4 75.0 189.8 265.5	29.6 118.3 159.0 277.3	25.2 81.7 166.0 247.7
Yds. Rushing Yds. Passing Total Yards	37.3 186.8 177.5 364.3 32.8	32.4 154.4 173.6 328.0 23.3	27.6 107.9 262.4 370.3 31.2	1963 32.5 149.6 230.8 380.4 28.8	1964 31.3 107.4 160.4 267.9 26.9 12.3 1.7	1965 30.1 103.1 196.3 299.4 30.3 14.6 1.3	25.4 84.0 170.1 254.1 32.6 15.1 1.2	24.2 77.2 199.3 276.5 34.4 18.6 2.1	26.4 85.3 174.1 259.5 30.6 15.7	22.4 75.0 189.8 265.5 32.7 16.8 1.8	29.6 118.3 159.0 277.3 28.5 13.8 1.7	25.2 81.7 166.0 247.7 30.1 14.9
Yds. Rushing Yds. Passing Total Yards Pass Att. Passes Comp. Opp. Had Int.	37.3 186.8 177.5 364.3 32.8 13.3	32.4 154.4 173.6 328.0 23.3 12.0	27.6 107.9 262.4 370.3 31.2 16.6	1963 32.5 149.6 230.8 380.4 28.8 14.4	1964 31.3 107.4 160.4 267.9 26.9 12.3	1965 30.1 103.1 196.3 299.4 30.3 14.6 1.3 48.4	25.4 84.0 170.1 254.1 32.6 15.1 1.2 46.4	24.2 77.2 199.3 276.5 34.4 18.6 2.1 53.9	26.4 85.3 174.1 259.5 30.6 15.7	22.4 75.0 189.8 265.5 32.7 16.8	29.6 118.3 159.0 277.3 28.5 13.8	25.2 81.7 166.0 247.7 30.1 14.9
Yds. Rushing	37.3 186.8 177.5 364.3 32.8 13.3 1.3	32.4 154.4 173.6 328.0 23.3 12.0 1.8	27.6 107.9 262.4 370.3 31.2 16.6 1.4	1963 32.5 149.6 230.8 380.4 28.8 14.4 1.9	1964 31.3 107.4 160.4 267.9 26.9 12.3 1.7	1965 30.1 103.1 196.3 299.4 30.3 14.6 1.3 48.4	25.4 84.0 170.1 254.1 32.6 15.1 1.2 46.4 1.2	24.2 77.2 199.3 276.5 34.4 18.6 2.1 53.9 1.5	26.4 85.3 174.1 259.5 30.6 15.7	22.4 75.0 189.8 265.5 32.7 16.8 1.8	29.6 118.3 159.0 277.3 28.5 13.8 1.7 48.4 0.7	25.2 81.7 166.0 247.7 30.1 14.9 1.9 49.6
Yds. Rushing Yds. Passing Total Yards Pass Att. Passes Comp. Opp. Had Int. Pct. Comp. TD Passes	37.3 186.8 177.5 364.3 32.8 13.3 1.3 49.8	32.4 154.4 173.6 328.0 23.3 12.0 1.8 51.5	27.6 107.9 262.4 370.3 31.2 16.6 1.4 53.4	1963 32.5 149.6 230.8 380.4 28.8 14.4 1.9 50.1	1964 31.3 107.4 160.4 267.9 26.9 12.3 1.7 45.6	1965 30.1 103.1 196.3 299.4 30.3 14.6 1.3 48.4	25.4 84.0 170.1 254.1 32.6 15.1 1.2 46.4	24.2 77.2 199.3 276.5 34.4 18.6 2.1 53.9	26.4 85.3 174.1 259.5 30.6 15.7 1.9 51.4 1.4	22.4 75.0 189.8 265.5 32.7 16.8 1.8 51.3	29.6 118.3 159.0 277.3 28.5 13.8 1.7 48.4	25.2 81.7 166.0 247.7 30.1 14.9 1.9 49.6
Yds. Rushing Yds. Passing Total Yards Pass Att. Passes Comp. Opp. Had Int. Pct. Comp. TD Passes First Downs	37.3 186.8 177.5 364.3 32.8 13.3 1.3 49.8 1.8	32.4 154.4 173.6 328.0 23.3 12.0 1.8 51.5	27.6 107.9 262.4 370.3 31.2 16.6 1.4 53.4 2.4	1963 32.5 149.6 230.8 380.4 28.8 14.4 1.9 50.1 2.2	1964 31.3 107.4 160.4 267.9 26.9 12.3 1.7 45.6 1.6	1965 30.1 103.1 196.3 299.4 30.3 14.6 1.3 48.4 1.2 17.1 20.0	25.4 84.0 170.1 254.1 32.6 15.1 1.2 46.4 1.2 15.8 17.1	24.2 77.2 199.3 276.5 34.4 18.6 2.1 53.9 1.5 16.9 19.1	26.4 85.3 174.1 259.5 30.6 15.7 1.9 51.4 1.4	22.4 75.0 189.8 265.5 32.7 16.8 1.8 51.3	29.6 118.3 159.0 277.3 28.5 13.8 1.7 48.4 0.7	25.2 81.7 166.0 247.7 30.1 14.9 1.9 49.6
Yds. Rushing Yds. Passing Total Yards Pass Att. Passes Comp. Opp. Had Int. Pct. Comp. TD Passes First Downs Points	37.3 186.8 177.5 364.3 32.8 13.3 1.3 49.8 1.8 18.0	32.4 154.4 173.6 328.0 23.3 12.0 1.8 51.5 1.5	27.6 107.9 262.4 370.3 31.2 16.6 1.4 53.4 2.4 19.6	1963 32.5 149.6 230.8 380.4 28.8 14.4 1.9 50.1 2.2 19.0	1964 31.3 107.4 160.4 267.9 26.9 12.3 1.7 45.6 1.6 15.1	1965 30.1 103.1 196.3 299.4 30.3 14.6 1.3 48.4 1.2	25.4 84.0 170.1 254.1 32.6 15.1 1.2 46.4 1.2 15.8	24.2 77.2 199.3 276.5 34.4 18.6 2.1 53.9 1.5 16.9	26.4 85.3 174.1 259.5 30.6 15.7 1.9 51.4 1.4	22.4 75.0 189.8 265.5 32.7 16.8 1.8 51.3 1.6 14.5	29.6 118.3 159.0 277.3 28.5 13.8 1.7 48.4 0.7 14.6	25.2 81.7 166.0 247.7 30.1 14.9 1.9 49.6 1.1 14.3
Yds. Rushing Yds. Passing Total Yards Pass Att. Passes Comp. Opp. Had Int. Pct. Comp. TD Passes First Downs Points Touchdowns	37.3 186.8 177.5 364.3 32.8 13.3 1.3 49.8 1.8 18.0 30.8	32.4 154.4 173.6 328.0 23.3 12.0 1.8 51.5 1.5 18.1 27.1	27.6 107.9 262.4 370.3 31.2 16.6 1.4 53.4 2.4 19.6 28.7	1963 32.5 149.6 230.8 380.4 28.8 14.4 1.9 50.1 2.2 19.0 27.0	1964 31.3 107.4 160.4 267.9 26.9 12.3 1.7 45.6 1.6 15.1 20.6	1965 30.1 103.1 196.3 299.4 30.3 14.6 1.3 48.4 1.2 17.1 20.0	25.4 84.0 170.1 254.1 32.6 15.1 1.2 46.4 1.2 15.8 17.1	24.2 77.2 199.3 276.5 34.4 18.6 2.1 53.9 1.5 16.9 19.1	26.4 85.3 174.1 259.5 30.6 15.7 1.9 51.4 1.4 14.4 13.3	22.4 75.0 189.8 265.5 32.7 16.8 1.8 51.3 1.6 14.5	29.6 118.3 159.0 277.3 28.5 13.8 1.7 48.4 0.7 14.6 15.8	25.2 81.7 166.0 247.7 30.1 14.9 1.9 49.6 1.1 14.3 15.9
Yds. Rushing Yds. Passing Total Yards Pass Att. Passes Comp. Opp. Had Int. Pct. Comp. ID Passes First Downs Points Footbooks	37.3 186.8 177.5 364.3 32.8 13.3 1.3 49.8 1.8 18.0 30.8 3.8	32.4 154.4 173.6 328.0 23.3 12.0 1.8 51.5 1.5 18.1 27.1	27.6 107.9 262.4 370.3 31.2 16.6 1.4 53.4 2.4 19.6 28.7 3.7	1963 32.5 149.6 230.8 380.4 28.8 14.4 1.9 50.1 2.2 19.0 27.0 3.4	1964 31.3 107.4 160.4 267.9 26.9 12.3 1.7 45.6 1.6 15.1 20.6 2.4	1965 30.1 103.1 196.3 299.4 30.3 14.6 1.3 48.4 1.2 17.1 20.0 2.4	25.4 84.0 170.1 254.1 32.6 15.1 1.2 46.4 1.2 15.8 17.1 2.1	24.2 77.2 199.3 276.5 34.4 18.6 2.1 53.9 1.5 16.9 19.1 2.5	26.4 85.3 174.1 259.5 30.6 15.7 1.9 51.4 1.4 14.4 13.3 1.6	22.4 75.0 189.8 265.5 32.7 16.8 1.8 51.3 1.6 14.5 15.9 2.0	29.6 118.3 159.0 277.3 28.5 13.8 1.7 48.4 0.7 14.6 15.8 1.7	25.2 81.7 166.0 247.7 30.1 14.9 1.9 49.6 1.1 14.3 15.9 1.8
Yds. Rushing Yds. Passing Total Yards Pass Att. Passes Comp. Opp. Had Int. Pct. Comp. TD Passes First Downs Points Touchdowns FG Attempts FGs Made	37.3 186.8 177.5 364.3 32.8 13.3 1.3 49.8 1.8 18.0 30.8 3.8 2.1	32.4 154.4 173.6 328.0 23.3 12.0 1.8 51.5 1.5 18.1 27.1 3.5 2.0	27.6 107.9 262.4 370.3 31.2 16.6 1.4 53.4 2.4 19.6 28.7 3.7	1963 32.5 149.6 230.8 380.4 28.8 14.4 1.9 50.1 2.2 19.0 27.0 3.4 2.3	1964 31.3 107.4 160.4 267.9 12.3 1.7 45.6 1.6 15.1 20.6 2.4	1965 30.1 103.1 196.3 299.4 30.3 14.6 1.3 48.4 1.2 17.1 20.0 2.4 2.0 1.2 5.1	25.4 84.0 170.1 254.1 32.6 15.1 1.2 46.4 1.2 15.8 17.1 2.1 2.2 0.9 5.6	24.2 77.2 199.3 276.5 34.4 18.6 2.1 53.9 1.5 16.9 19.1 2.5 1.6	26.4 85.3 174.1 259.5 30.6 15.7 1.9 51.4 1.4 14.4 13.3 1.6	22.4 75.0 189.8 265.5 32.7 16.8 1.8 51.3 1.6 14.5 15.9 2.0 1.7	29.6 118.3 159.0 277.3 28.5 13.8 1.7 48.4 0.7 14.6 15.8 1.7	25.2 81.7 166.0 247.7 30.1 14.9 1.9 49.6 1.1 14.3 15.9 1.8 1.8
Yds. Rushing Yds. Passing Total Yards Pass Att. Passes Comp. Opp. Had Int. Pct. Comp. TD Passes First Downs Points Touchdowns FG Attempts FGs Made No. Punts	37.3 186.8 177.5 364.3 32.8 13.3 1.3 49.8 1.8 18.0 30.8 3.8 2.1 1.4	32.4 154.4 173.6 328.0 23.3 12.0 1.8 51.5 1.5 18.1 27.1 3.5 2.0 1.0	27.6 107.9 262.4 370.3 31.2 16.6 1.4 53.4 2.4 19.6 28.7 3.7 1.6 0.9	1963 32.5 149.6 230.8 380.4 28.8 14.4 1.9 50.1 2.2 19.0 27.0 3.4 2.3 1.1	1964 31.3 107.4 160.4 267.9 12.3 1.7 45.6 1.6 15.1 20.6 2.4 1.9	1965 30.1 103.1 196.3 299.4 30.3 14.6 1.3 48.4 1.2 17.1 20.0 2.4 2.0 1.2 5.1	25.4 84.0 170.1 254.1 32.6 15.1 1.2 46.4 1.2 15.8 17.1 2.1 2.2 0.9	24.2 77.2 199.3 276.5 34.4 18.6 2.1 53.9 1.5 16.9 19.1 2.5 1.6 0.6 5.1 42.5	26.4 85.3 174.1 259.5 30.6 15.7 1.9 51.4 14.4 13.3 1.6 0.6 5.5 40.5	22.4 75.0 189.8 265.5 32.7 16.8 1.8 51.3 1.6 14.5 15.9 2.0 1.7 0.6	29.6 118.3 159.0 277.3 28.5 13.8 1.7 48.4 0.7 14.6 15.8 1.7 1.8	25.2 81.7 166.0 247.7 30.1 14.9 1.9 49.6 1.1 14.3 15.9 1.8 1.8 1.1 4.6 41.5
Yds. Rushing Yds. Passing Total Yards Pass Att. Passes Comp. Opp. Had Int. Pct. Comp. ID Passes First Downs Points Touchdowns FG Attempts FGs Made No. Punts Punting Avg.	37.3 186.8 177.5 364.3 32.8 13.3 1.3 49.8 18.0 30.8 3.8 2.1 1.4	32.4 154.4 173.6 328.0 23.3 12.0 1.8 51.5 1.5 18.1 27.1 3.5 2.0 1.0	27.6 107.9 262.4 370.3 31.2 16.6 1.4 53.4 2.4 19.6 28.7 3.7 1.6 0.9	1963 32.5 149.6 230.8 380.4 28.8 14.4 1.9 50.1 2.2 19.0 27.0 3.4 2.3 1.1 3.7	1964 31.3 107.4 160.4 267.9 26.9 12.3 1.7 45.6 1.6 15.1 20.6 2.4 1.9	1965 30.1 103.1 196.3 299.4 30.3 14.6 1.3 48.4 1.2 17.1 20.0 2.4 2.0 1.2 5.1	25.4 84.0 170.1 254.1 32.6 15.1 1.2 46.4 1.2 15.8 17.1 2.1 2.2 0.9 5.6	24.2 77.2 199.3 276.5 34.4 18.6 2.1 53.9 1.5 16.9 19.1 2.5 1.6 0.6 5.1	26.4 85.3 174.1 259.5 30.6 15.7 1.9 51.4 14.4 13.3 1.6 1.6 0.6 5.5	22.4 75.0 189.8 265.5 32.7 16.8 1.8 51.3 1.6 14.5 15.9 2.0 1.7 0.6 5.8	29.6 118.3 159.0 277.3 28.5 13.8 1.7 48.4 0.7 14.6 15.8 1.7	25.2 81.7 166.0 247.7 30.1 14.9 49.6 1.1 14.3 15.9 1.8 1.1 4.6 41.5 2.9
Yds. Rushing Yds. Passing Total Yards Pass Att. Passes Comp. Opp. Had Int. Pct. Comp. TD Passes First Downs Points Touchdowns FG Attempts FG Made No. Punts Punting Avg. Fumbles	37.3 186.8 177.5 364.3 32.8 13.3 1.3 49.8 18.0 30.8 2.1 1.4 4.2 41.3	32.4 154.4 173.6 328.0 23.3 12.0 1.8 51.5 1.5 18.1 27.1 3.5 2.0 1.0 3.1 45.5	27.6 107.9 262.4 370.3 31.2 16.6 1.4 53.4 19.6 28.7 3.7 1.6 0.9 4.5	1963 32.5 149.6 230.8 380.4 28.8 14.4 1.9 50.1 2.2 19.0 27.0 3.4 2.3 1.1 3.7 41.5	1964 31.3 107.4 160.4 267.9 26.9 12.3 1.7 45.6 1.6 1.5.1 20.6 2.4 1.9 1.2 5.7 43.5	1965 30.1 103.1 196.3 299.4 30.3 14.6 1.3 48.4 1.2 17.1 20.0 2.4 2.0 1.2 5.1 42.9 2.6 1.4	25.4 84.0 170.1 254.1 32.6 15.1 1.2 46.4 1.2 15.8 17.1 2.1 2.2 0.9 5.6 42.4 1.6 1.0	24.2 77.2 199.3 276.5 34.4 18.6 2.1 53.9 1.5 16.9 19.1 2.5 1.6 0.6 5.1 42.5 1.9	26.4 85.3 174.1 259.5 30.6 15.7 1.9 51.4 14.4 13.3 1.6 0.6 5.5 40.5	22.4 75.0 189.8 265.5 32.7 16.8 1.8 51.3 1.6 14.5 15.9 2.0 1.7 0.6 5.8 42.2 1.6 0.8	29.6 118.3 159.0 277.3 28.5 13.8 1.7 48.4 0.7 14.6 15.8 1.7 1.8	25.2 81.7 166.0 247.7 30.1 14.9 49.6 1.1 14.3 15.9 1.8 1.8 1.1 4.6 41.5 2.9
Yds. Rushing Yds. Passing Total Yards Pass Att. Passes Comp. Opp. Had Int. Pct. Comp. TD Passes First Downs Points Touchdowns FG Attempts FG Made No. Punts Punting Avg. Fumbles Fumbles Lost	37.3 186.8 177.5 364.3 32.8 13.3 1.3 49.8 18.0 30.8 3.8 2.1 1.4 4.2 41.3 1.8	32.4 154.4 173.6 328.0 23.3 12.0 1.8 51.5 1.5 18.1 27.1 3.5 2.0 1.0 3.1 45.5 2.1	27.6 107.9 262.4 370.3 31.2 16.6 1.4 53.4 2.4 19.6 28.7 3.7 1.6 0.9 4.5 40.6 2.4	1963 32.5 149.6 230.8 380.4 28.8 14.4 1.9 50.1 2.2 19.0 27.0 3.4 2.3 1.1 3.7 41.5	1964 31.3 107.4 160.4 267.9 26.9 12.3 1.7 45.6 1.6 15.1 20.6 2.4 1.9 1.2 5.7 43.5	1965 30.1 103.1 196.3 299.4 30.3 14.6 1.3 48.4 1.2 17.1 20.0 2.4 2.0 1.2 5.1 42.9 2.6	25.4 84.0 170.1 254.1 32.6 15.1 1.2 46.4 1.2 15.8 17.1 2.1 2.2 0.9 5.6 42.4 1.6	24.2 77.2 199.3 276.5 34.4 18.6 2.1 53.9 1.5 16.9 19.1 2.5 1.6 0.6 5.1 42.5 1.9	26.4 85.3 174.1 259.5 30.6 15.7 1.9 51.4 14.4 13.3 1.6 0.6 0.5 5.5 40.5	22.4 75.0 189.8 265.5 32.7 16.8 1.8 51.3 1.6 14.5 15.9 2.0 1.7 0.6 5.8 42.2	29.6 118.3 159.0 277.3 28.5 13.8 1.7 48.4 0.7 14.6 15.8 1.7 1.8	25.2 81.7 166.0 247.7 30.1 14.9 49.6 1.1 14.3 15.9 1.8 1.1 4.6 41.5 2.9
Yds. Rushing Yds. Passing Total Yards Pass Att. Passes Comp. Opp. Had Int. Pct. Comp. TD Passes First Downs Points Touchdowns FG Attempts FG Made No. Punts Punting Avg. Fumbles Fumbles Lost Penalties Yds. Penalized	37.3 186.8 177.5 364.3 32.8 13.3 49.8 1.8 18.0 30.8 3.8 2.1 1.4 4.2 41.3 1.8	32.4 154.4 173.6 328.0 23.3 12.0 1.8 51.5 1.5 18.1 27.1 3.5 2.0 1.0 3.1 45.5 2.1	27.6 107.9 262.4 370.3 31.2 16.6 1.4 53.4 2.4 19.6 28.7 1.6 0.9 4.5 40.6 2.4 1.1	1963 32.5 149.6 230.8 380.4 28.8 14.4 1.9 50.1 2.2 19.0 27.0 3.4 2.3 1.1 3.7 41.5 1.6	1964 31.3 107.4 160.4 267.9 26.9 12.3 45.6 1.5.1 20.6 2.4 1.9 1.2 5.7 43.5 1.9	1965 30.1 103.1 196.3 299.4 30.3 14.6 1.3 48.4 1.2 17.1 20.0 2.4 2.0 1.2 5.1 42.9 2.6 1.4	25.4 84.0 170.1 254.1 32.6 15.1 1.2 46.4 1.2 15.8 17.1 2.1 2.2 0.9 5.6 42.4 1.6 1.0	24.2 77.2 199.3 276.5 34.4 18.6 2.1 53.9 1.5 16.9 19.1 2.5 1.6 0.6 5.1 42.5 1.9	26.4 85.3 174.1 259.5 30.6 15.7 51.4 1.4 14.4 13.3 1.6 0.6 5.5 40.5 1.5	22.4 75.0 189.8 265.5 32.7 16.8 1.8 51.3 1.6 14.5 15.9 2.0 1.7 0.6 5.8 42.2 1.6 0.8	29.6 118.3 159.0 277.3 28.5 13.8 1.7 48.4 0.7 14.6 15.8 1.7 1.8 1.2 5.3 41.1 1.8	25.2 81.7 166.0 247.7 30.1 14.9 49.6 1.1 14.3 15.9 1.8 1.8 1.1 4.6 41.5 2.9
Yds. Rushing Yds. Passing Total Yards Pass Att. Passes Comp. Opp. Had Int. Pct. Comp. TD Passes First Downs Points Touchdowns FG Attempts FGs Made No. Punts Punting Avg. Fumbles Fumbles Fumbles Lost Penalities Yds. Penalized Yds, Lost Att.	37.3 186.8 177.5 364.3 32.8 13.3 1.3 49.8 18.0 30.8 3.8 2.1 1.4 4.2 41.3 0.9 6.0	32.4 154.4 173.6 328.0 23.3 12.0 1.8 51.5 18.1 27.1 3.5 2.0 1.0 3.1 45.5 2.1 1.3 2.7 25.9	27.6 107.9 262.4 370.3 31.2 16.6 1.4 53.4 19.6 28.7 3.7 1.6 0.9 4.5 40.6 2.4 1.1 4.0	1963 32.5 149.6 230.8 380.4 28.8 14.4 1.9 50.1 2.2 19.0 27.0 3.4 2.3 1.1 3.7 41.5 1.6 0.8 3.7	1964 31.3 107.4 160.4 267.9 12.3 1.7 45.6 1.6 15.1 20.4 1.9 1.2 5.7 43.5 1.9 1.9	1965 30.1 103.1 196.3 299.4 30.3 14.6 1.3 48.4 1.2 17.1 20.0 2.4 2.0 1.2 5.1 42.9 2.6 1.4 3.6 34.5	25.4 84.0 170.1 254.1 32.6 15.1 1.2 46.4 1.2 15.8 17.1 2.1 2.2 0.9 5.6 42.4 1.6 1.0 4.5 55.6	24.2 77.2 199.3 276.5 34.4 18.6 2.1 53.9 1.5 16.9 19.1 2.5 1.6 0.6 5.1 42.5 1.4 4.6 50.5	26.4 85.3 174.1 259.5 30.6 15.7 1.9 51.4 14.4 13.3 1.6 0.6 5.5 40.5 1.5 1.0 3.9	22.4 75.0 189.8 265.5 32.7 16.8 51.3 1.6 14.5 2.0 1.7 0.6 5.8 42.2 1.6 0.8 4.1 48.6	29.6 118.3 159.0 277.3 28.5 13.8 1.7 48.4 0.7 14.6 15.8 1.7 1.8 1.2 5.3 41.1 1.8 1.0 5.0 52.3	25.2 81.7 166.0 247.7 30.1 14.9 1.9 49.6 1.1 14.3 15.9 1.8 1.1 4.6 41.5 2.9 1.8 4.4 46.2
Yds. Rushing Yds. Passing Total Yards Pass Att. Passes Comp. Opp. Had Int. Pct. Comp. TD Passes First Downs Points Touchdowns FG Attempts FG Made No. Punts Punting Avg. Fumbles Fumbles Lost Penaltized Yds. Penalized	37.3 186.8 177.5 364.3 32.8 13.3 1.3 49.8 18.0 30.8 3.8 2.1 1.4 4.2 41.3 1.8 0.9 6.0	32.4 154.4 173.6 328.0 23.3 12.0 1.8 51.5 1.5 1.5 1.5 1.0 3.1 45.5 2.0 1.0 3.1 45.5 2.1	27.6 107.9 262.4 370.3 31.2 16.6 1.4 53.4 2.4 19.6 28.7 3.7 1.6 0.9 4.5 40.6 2.4	1963 32.5 149.6 230.8 380.4 28.8 14.4 1.9 50.1 2.2 19.0 27.0 3.4 2.3 1.1 3.7 41.5 1.6 0.8	1964 31.3 107.4 160.4 267.9 26.9 12.7 45.6 1.6 15.1 20.6 2.4 1.9 1.2 5.7 43.5 1.4 5.4	1965 30.1 103.1 196.3 299.4 30.3 14.6 1.3 48.4 1.2 17.1 20.0 2.4 2.0 1.2 5.1 42.9 2.6 1.4 3.6	25.4 84.0 170.1 254.1 32.6 15.1 1.2 46.4 1.2.2 15.8 17.1 2.1 2.2 0.9 5.6 42.4 1.6 4.5	24.2 77.2 199.3 276.5 34.4 18.6 2.1 53.9 1.5 16.9 19.1 2.5 1.6 0.6 5.1 42.5 1.9	26.4 85.3 174.1 259.5 30.6 15.7 1.9 51.4 14.4 13.3 1.6 0.6 5.5 40.5 1.5 1.0	22.4 75.0 189.8 265.5 32.7 16.8 51.3 1.6 14.5 15.9 2.0 1.7 0.6 5.8 42.2 1.6 0.8	29.6 118.3 159.0 277.3 28.5 13.8 1.7 48.4 0.7 14.6 15.8 1.7 1.8 1.2 5.3 41.1 1.8	25.2 81.7 166.0 247.7 30.1 14.9 49.6 1.1 14.3 15.9 1.8 1.1 4.6 41.5 2.9 1.8

## **Dallas Cowboys All-Time Leaders**

R	USHING*				
Player	Att.	Yds.	Avg	. Long	TD
Perkins, Don (1961-1968)	1500	6217	4.1	59	42
Garrison, Walt (1966-1971)	514	2234	4.4	34	12
Marsh, Amos (1961-1964)	427	2065	4.8	71	14
Hill, Calvin (1969-1971)	463	1987	4.3	55	20
Reeves, Dan (1965-1971)	532	1976	3.7	67	25
Thomas, Duane (1970-1971)	326	1596	4.9	56	16
Meredith, Don (1960-1968)	242	1216	5.0	28	15
P.	ASSING*				
Player Att	. Comp.	Pct.	Yds.	TD	Int.
Meredith, Don (1960-1968)230	8 1170	50.7	17,199	135	111
Morton, Craig (1966-1971) 93	5 485	51.9	7,706	62	51
LeBaron, Eddie (1960-1963) 69	2 359	51.9	5,331	45	52
Staubach, Roger (1969-1971) 34	0 193	56.8	2,845	18	14
RE	CEIVING*				
Player	No.	Yds.	Avg.	Long	TD
Hayes, Bob (1965-1971)	321	6617	20.6	95	67
Clarke, Frank (1960-1967)	281	5214	18.6	80	50
Rentzel, Lance (1967-1970)	183	3521	19.3	86	31
Howton, Billy (1960-1963)	161	2368	14.7	69	17
Perkins, Don (1961-1968)	146	1310	8.9	39	3
Reeves, Dan (1965-1971)	129	1693	13.1	60	17
Norman, Pettis (1963-1970)		1672	13.5	49	14
SC	CORING*				
Player	TD	PA	Т	FG	Total
Hayes, Bob (1965-1971)	72	_	_		432
Clark, Mike (1968-1971)		17	9	68	383
Clarke, Frank (1960-1967)	51	_	_	_	306
Perkins, Don (1961-1968)	45	_	_		270
Villanueva, Danny (1965-1967)		13	4	42	260
Reeves, Dan (1965-1971)	42		l (run)		253

PUNT	ING*			
Player	No.	Avg.	Long	Blk.
Sherer, Dave (1960)	57	42.5	67	1
Widby, Ron (1968-1971)	247	41.8	84	2
Baker, Sam (1962-1963)	128	40.5	72	0
Lothridge, Billy (1964)	62	40.3	75	1
Villanueva, Danny (1965-1967)	. 192	40.3	58	1
Green, Allen (1961)		36.7	53	1
INTERCE	PTIONS*			
Player No.	Yds.	Avg.	Long	TD
Renfro, Mel (1964-1971) 39	434	11.1	90	2
Green, Cornell (1962-1971) 30	549	18.3	59	2
Howley, Chuck (1961-1971) 23	388	16.9	58	2
Bishop, Don (1960-1963) 22	364	16.8	57	0
Gaechter, Mike (1962-1969)21	420	20.0	100	i
Jordan, Lee Roy (1963-1971)16	267	16.7	49	2
Tubbs, Jerry (1960-1967)15	176	11.7	44	0
PUNT RET	rurns*			
Player No.	Yds.	Avg.	Long	TD
Hayes, Bob (1965-1971)102	1147	11.2	90	3
Renfro, Mel (1964-1971)108	842	7.8	69	1
Harris, Cliff (1970-1971)	129	7.6	35	0
Rentzel, Lance (1967-1970)24	152	6.3	27	0
Marsh, Amos (1961-1964)17	75	4.4	19	0
KICKOFF	RETURNS*			
Player No.	Yds.	Avg.	Long	TD
Renfro, Mel (1964-1971)85	2246	26.4	100	2
Harris, Cliff (1970-1971)36	845	23.5	77	0
Marsh, Amos (1961-1964) 65	1561	20.4	101	1
Garrison, Walt (1966-1971)41	813	19.8	36	0
FIELD G	OALS*			
Player	Att.	Made	Pct.	Long
Clark, Mike (1968-1971)	117	88	.581	50
Villanueva, Danny (1965-1967)		42	.519	41
Baker, Sam (1962-1963)		23	.487	53
Van Raaphorst, Dick (1964)		14	.483	43
Cone, Fred (1960)		6	.462	45
Bielski, Dick (1961)		6	.667	42
Fritsch, Toni (1971)		5	.625	46
*Does not include totals compiled with	other teams	-		

# COWBOYS RECORDS

## **Team Season Records**

	MOST POINTS SCORED	
Cowboys		2
	FEWEST POINTS SCORED	
Cowboys		3
Cowboys		
	MOST TOUCHDOWNS SCORED	
Cowboys		2
	FEWEST TOUCHDOWNS SCORED	
Cowbovs	23* in 1960 — Opponents	3
Cowbovs	29 in 1961	
	MOST FIRST DOWNS	
Cowbovs		2
	FEWEST FIRST DOWNS	
Cowhovs		i
Cowboys	211 in 1965	
	MOST EIRST DOWNS RUSHING	
Cambous	135 in 1968 & 1971 — Opponents	1
Composition	FEWEST FIRST DOWNS RUSHING	
Compose		5
Cowboys	87 in 1965	re-
Cowboys	MOST FIRST DOWNS PASSING	
Cambous	MOST FIRST DOWNS PASSING  144 in 1971 — Opponents	,
Cowboys	FEWEST FIRST DOWNS PASSING	•
o hour	95 in 1970 — Opponents	
Cowboys	— Opponents	,
	MOST FIRST DOWNS BY PENALTIES	•
C .hove		,
Cowboys	FEWEST FIRST DOWNS BY PENALTIES	
C .hovr	9 in 1961, 1962 & 1971 — Opponents	
Cowboys	MOST NET YARDS OFFENSE	
o 1		
Cowboys	FEWEST NET YARDS OFFENSE	
	2 152* 1- 10/0 Opposed	
Cowboys	3,153* in 1960 — Opponents3,468 in 1971	
Cowboys		
<u> </u>	MOST NET YARDS RUSHING2,300 in 1970 — Opponents2,242* in 1960	
Cowboys		•
	FEWEST NET YARDS RUSHING	
Cowboys		1
Cowboys		
	MOST NET YARDS PASSING	
Cowboys	3,026 in 1968 — Opponents	ĺ
~ 1	FEWEST NET YARDS PASSING	
Cowboys		į

	MOST TOTAL YARDS PASSING	
Cowboys	3,331 in 1966 — Opponents	162
•	FEWEST TOTAL YARDS PASSING	
Cowboys:	2,388* in 1960 — Opponents	70
Cowboys	2,445 in 1970	
	MOST TIMES TACKLED PASSER	LA
Cowboys		04
<b>C</b> . I	MOST YARDS LOST ATTEMPTING TO PASS 503 in 1964 — Opponents 420 in 19	44
Cowboys	FEWEST YARDS LOST ATTEMPTING TO PASS	•
C . L	243 in 1962 — Opponents	63
Cowboys	MOST FUMBLES	••
C 1	MOSI FUMBLES46 in 1961 — Opponents40 in 19	71
Cowboys	MOST FUMBLES LOST	•
C . 1	MOSI FUMBLES LOSI 21 in 1961 & 1971 — Opponents	71
Cowboys	ZI in 1961 & 1971 — Opponents	• •
<b>C</b> 1	FEWEST FUMBLES21* in 1960 — Opponents	0.83
Cowboys	21 in 1968 — Opponents 21 in 19	68
Сомвоуз	FEWEST FUMBLES LOST	
Cambana	10 in 1966 — Opponents11* in 19	0.0
Cowboys	— Opponents	69
	MOST PASS ATTEMPTS	
Cowhour	422 in 1961 — Opponents	67
Cowboys	FEWEST PASS ATTEMPTS	٠.
Cowhana	293* in 1970 — Opponents	60
Cowboys	— Opponents326 in 19	61
	MOST PASS COMPLETIONS	
Cowhove	217 in 1968 — Opponents	67
•	EEWEST DASS COMPLETIONS	
Cowhovs	149 in 1970 — Opponents146* in 19	60
	— Opponents168 in 19	16
	MOST PASSES INTERCEPTED	
Cowbovs	MOST PASSES INTERCEPTED29 in 1967 — Opponents	60
	FEWEST PASSES INTERCEPTED  15* in 1960 — Opponents	
Cowbovs	15* in 1960 - Opponents	71
Cowboys		
•	MOST PENALTIES	
Cowboys		64
	EEWECT DENAITIFS	
Cowbovs	47 in 1961 — Opponents	61
	MOST YARDS PENALIZED	
Cowboys	952 in 1964 and 1971 — Opponents	64
	EFWEST YARDS PENALIZED	
Cowboys	427 in 1961 — Opponents	61
-	MOST PUNTS	
Cowboys		69
•	EEWEST PIINTS	
Cowboys	56 in 1971 — Opponents	61
*12 Games	•••	

# Team Single-Game Records

		MOST POINTS		
Cowboys	59	vs. Detroit (59-13)	September 15,	1968
Opp.	54	Minnesota (54-13)	October 18,	1970
Combined	86	vs. Buffalo (49-37)	September 19,	1971
		MOST FIRST DOWNS		
Cowboys	32	vs. Philadelphia	October 9.	1966
Opp.	29	Pittsburgh	October 22.	1967
		FEWEST FIRST DOWNS		
Cowboys	8	vs. Cleveland	October 16.	1960
		vs. Pittsburgh	November 12.	1961
		vs. St. Louis	December 10	1961
		vs. Green Bay	November 29.	1964
		vs. Philadelphia	November 1.	1970
Opp.	5	Philadelphia	November 6.	1966
• •		MOST FIRST DOWNS RUSHIN	1G	
Cowboys	16	vs. Washington	November 16.	1969
•		vs. Washington	December 6.	1970
		vs. San Francisco	January 3	1971
Opp.	15	Cleveland	December 3	1961
• • •		Pittsburgh	September 23	1962
		FEWEST FIRST DOWNS RUSHI	NG	. , , ,
Cowboys	0	vs. Philadelphia		1070
Opp.	Õ	Philadelphia	October 9	4401
	•	Pittsburgh	October 30	1966
		MOST FIRST DOWNS PASSIN		. 700
Cowboys	23	vs. San Francisco		5491
Opp.	21	Chicago	November 11	1062
		FEWEST FIRST DOWNS PASSI		.,01
Cowboys	3	vs. Cleveland	October 16	1040
	•	vs. St. Louis	December 10	1401
		vs. Washington	September 26	1001
		vs. St. Louis	December 4	1705
		vs. Minnesota	October 20	1949
		vs. Atlanta	October II	1970
		vs. Detroit	December 26	1970
Opp.	2	Philadelphia	November 6	144
- 66.		New York Jets	December 4	1971
		MOST FIRST DOWNS BY PENAL	TIES	. , , ,
Cowboys	5	vs. Detroit	December 11	1040
	-	vs. Philadelphia	December 10	1967
Opp.	5	Cleveland	November 21	1965
		MOST NET YARDS TOTAL OFFE	NSF	1705
Cowboys	652	vs. Philadelphia	October 9	1044
Opp.	527	St. Louis	December 9	1062
		FEWEST NET YARDS TOTAL OFF	FNSF	1702
Cowboys	126	vs. St. Louis		1041
Opp.	63	Green Bay	October 24	1076
- t. L.		MOST NET YARDS RUSHING	i	1705
Cowboys	276	vs. Washington	Docombos 4	1070
Opp.	289	Philadelphia	October 22	17/0
Opp.	207	ranadelpata	October 22,	1401

		FEWEST NET YARDS RUSHI	NG
Cowboys	41	ve San Francisco	November 7, 1965
Opp.	7	Pittsburgh	October 30, 1966
Opp.	-	MOST NET VADDS PASSIN	G
Cowboys	440	ve Dhiladolphia	October 9, 1966
Opp.	437	Chicago	November 16, 1702
- FF.		EEWECT NET VARDS PASSI	NG
Cowboys	-10	we Groom Ray	October 24, 1900
Opp.	1	Green Bay	October 24, 1965
		MOST GROSS YARDS PASSI	NG
Cowboys	460	vs. San Francisco	November 10, 1963
Орр.	466	Chicago	November 18, 1902
		EEWEST GROSS YARDS PASS	SING
Cowboys	42	we Groon Ray	October 24, 1900
Opp.	27	New York Jets	December 4, 17/1
- 1 1	М	SET VARISE LOCT ATTEMPTING	TO PASS
Cowboys	65	ve Now York	October 20, 1903
Opp.	77	Pittsburgh	November 20, 1966
~ F F .	• •	MOST TIMES TACKLING PAS	KSFR
Cowboys	12	Distabasek	November 22, 1900
Opp.	9	Green Bay	October 24, 1965
Орр.	7	Green bay	
<b>.</b>	_	MOST INTERCEPTIONS vs. Philadelphia	Santamber 30, 1960
Cowboys	7	vs. Philadelphiavs. Philadelphia	September 26, 1971
<u> </u>	_	St. Louis	November 5, 1961
Орр.	5	St. Louis	
•	_	ws. New York Giants	October II 1971
Cowboys	7	vs. New York Glants	November 28, 1965
Орр.	7	Washington	
	_	MOST FUMBLES LOST	Nevember 3 1968
Cowboys	5	vs. New Orleans	Ostobor II 1971
_	_	vs. New York Giants New York Giants	October 11, 1971
Орр.	5	New York Giants	Gelobel 111 1711
		MOST PENALTIES	0-4-1 12 1948
Cowboys	13	vs. Philadelphia	October 13, 1700
		vs. Washington	November 20, 1703
_		vs. Buffalo	Mayombor 1 1944
Орр.	11	Chicago	November 1, 1704
		FEWEST PENALTIES	B 1 10 1041
Cowboys	0	vs. St. Louis	December 10, 1901
Орр.	0	D:44-LL	October 21, 1702
		Philadalphia	December 5, 1705
		Dollarit	December 20, 1770
		Miami	January 10, 1772
		MOST YARDS LOST ON PENA	LTIES
Cowboys	161	ve Washington	November 22, 1770
Opp.	149	Los Angeles	November o, 1960
		MOST PIINTS	
Cowboys	10	vs. Pittsburgh	November 12, 1961
•		ve Dotroit	October 13, 1703
		ve Clavaland	October 17, 1900
Орр.	11	Los Angeles	September 30, 1962

## Miscellaneous Records

#### INDIVIDUAL

Most Consecutive Passes Completed—Don Meredith, 10 vs. Philadelphia, Nov. 17, 1963; Craig Morton, 10 vs. Philadelphia, Oct. 19, 1969.

Most Consecutive Passes Without an Interception — Don Meredith, 166; (vs. Phila., Dec. 5, 1965, ended vs. St. Louis, Oct. 16, 1966).

Most Consecutive Games to Rush for TD - Dan Reeves, 4 in 1966.

Most Consecutive Games to Catch TD Passes — Frank Clarke, 7 (final game of 1961 season, first six games in '62); Bob Hayes, 7 (final three games of 1965 season, first four games in 1966).

Most Consecutive Games Intercept Pass - Don Bishop, 5 in 1961.

Most Consecutive PATs — Mike Clark, 99 (last 17 in 1969, all 35 in 1970 and all 47 in 1971).

Most Consecutive Games at Least One Pass Catch—Lance Rentzel, 36 (final six games of 1967 season, all of 1968 and 1969, first two games of 1970).

Most Consecutive Games Kick FG-Mike Clark, 10 (Final nine games of 1969 season, first game of 1970).

Most Consecutive Games Played --- Bob Lilly, all 154 from 1961 through 1971.

#### **TEAM**

Most Consecutive Games Intercept Pass — 28 (every game in '62 and '63).

Most Consecutive PATs - 102 ('69, '70, '71).

Most Consecutive Games Without Losing Fumble—2 in 1962; 2 in 1964; 2 in 1966, and 2 twice in 1970.

PAT record — 21 of 23 in '60 — last 17 straight.

29 of 29 in '61 - all 29.

50 of 51 in '62 - first 33, last 17.

38 of 40 in '63 - first 32.

28 of 30 in '64 — last 23.

37 of 38 in '65 -- last 24.

56 of 56 in '66 -- all 56.

41 of 44 in '67 - first 8, last 1.

54 of 54 in '68 — all 54.

43 of 44 in '69 — first 26, last 17.

35 of 35 in '70 - all 35.

50 of 50 in '71 — all 50.

## **Individual Season Records**

	RUSHING	
Most Yards Gained	945 — Don Perkins	
Most Carries	222 - Don Perkins	1962
Best Avg. (50 plus carries)		
Most Touchdowns	II — Duane Thomas	1971
	PASSING	
Most Attempts	344 - Don Meredith	1966
Most Completions	. 177 — Don Meredith	
Most Yards Gained	2,805 — Don Meredith	1966
Most Touchdowns		
Best Percentage		1971
Most Interceptions	25 — Eddie LeBaron	1960
Best Avg. Gain Per Attempt		1971
Poorest Percentage	37.7 — Don Heinrich	
	RECEIVING	
Most Receptions	65 Frank Clarke	1964
Most Yards Gained	.1,232 — Bob Hayes	
Most Touchdowns	. 14 — Frank Clarke	1962
Best Avg. Gn. Per Reception	32.2 — Frank Clarke	1960
	SCORING	
Most Points	. 107 — Danny Villanueva	1966
Most Touchdowns	16 Dan Reeves	1966
Most PATs	56 — Danny Villanueva	1966
Most Field Goals	20 — Mike Clark	1969
Most PAT Attempts	56 - Danny Villanueva	1966
Most FG Attempts		1969
	DEFENSE	
Most Unassisted Tackles	97 — Lee Roy Jordan	1968
Most Assisted Tackles	101 Jerry Tubbs	
Most Tackles, Combined	152 — Lee Roy Jordan	1968
Most Intercepted Passes		1969
Most Yds. Ret. Int. Passes		1963
Most Kickoff Returns	40 Mel Renfro	
Most Yds. on Kickoff Returns	1,017 — Mel Renfro	1964
Most Punt Returns		1964
Mark Vanda Bank Bakuans		1964

# Individual Single-Game Records

		MOST YARDS GAINED RUSHING			
Cowboys Opp.	150 232	Calvin Hill vs. Washington Jimmy Brown, Cleveland	Nov.	16, 22	1969
• •		MOST CARRIES		,	.,
Cowbovs	30	Duane Thomas vs. Detroit	D	٠,	1070
Opp.	27	Dick James, Washington	Dec.	∡6, 17.	1961
		LONGEST RUN FROM SCRIMMAGE		,	
Cowboys	73	Amos Bullocks vs. Chicago	Nau	10	10/3
Opp.	75	Ed Sutton, New York	Dec.	4.	1962
		MOST PASSES ATTEMPTED		•	
Cowboys	48	Don Meredith vs. San Francisco	Nov	10	1043
Opp.	46	KIII VVADA Chicado	N 1		
		Sonny Jurgensen, Washington	Nov.	13,	1966
		Sonny Jurgensen, Washington Tarkenton, (43) Wood (3), New Yor	k Dec.	15,	1968
		MOST PASSES COMPLETED			
Cowboys	30	Don Meredith vs. San Francisco	Nov.	10.	1963
Орр.	28	Bill Wade, Chicado	Nav	10	10/2
		Kent Nix, rittsburgh	Oct. 1	22,	1967
		MOST YARDS GAINED PASSING			
Cowboys	460	Don Meredith vs. San Francisco	Nov.	10,	1963
Орр.	466	Bill Wade, Chicago	Nov.	18,	1962
		MOST TOUCHDOWN PASSES			
Cowboys	5	Eddie LeBaron vs. Pittsburgh	Oct. 2	21,	1962
		Don Meredith Vs. New York	C t		
		Don Meredith vs. Philadelphia Don Meredith vs. Philadelphia	Oct.	9,	1966
		Craid Morton Vs. Philadelphia	O-1	10	1010
		Craid Morton Vs. Houston	D	20	1070
Орр.	6	Y. A. Tittle, New York	Dec. 1	.o, i6.	1962
		LONGEST COMPLETION		•	
Cowboys	95	Don Meredith to Bob Hayes vs. Washington			
•		vs. Washington	Nov. 1	13.	1966
Орр.	88	Sonny Jurgensen to Charley lavior			
		Washington	Nov. 1	6,	1969
		MOST PASSES HAD INTERCEPTED			
Cowboys	5	Eddie LeBaron vs. Philadelphia	Sept. 3	30,	1960
Орр.	6	Eddie LeBaron vs. St. Louis Pete Liske, Philadelphia	Nov	E	1041
Opp.	U		Sept. 2	:6,	1971
		MOST PASS RECEPTIONS			
Cowboys	13 12	Lance Rentzel vs. Washington	Nov. 1	9,	1967
Орр.	1 4	J. R. Wilburn, Pittsburgh	Oct. 2	Ζ,	1967

	м	OST YARDS LOST ATTEMPTING TO PASS	5		
Cowboys	63	Roger Staubach vs. St. Louis	Sept.	21,	1969
Opp.	66	Ron Smith, Pittsburgh	Nov.	20,	1966
		MOST YARDS ON PASS RECEPTIONS			
Cowboys	246	Bob Hayes vs. Washington	Nov.	13,	1966
Opp.	195	Raymond Berry, Baltimore	Oct.	30,	1960
	МО	ST TOUCHDOWNS ON PASS RECEPTION	15		
Cowboys	4	Bob Hayes vs. Houston			
Opp.	3	Raymond Berry, Baltimore	Oct.	30,	1960
		Tommy McDonald, Philadelphia	Nov.	26,	1961
		Del Shofner, New York	Nov.	П,	1962
			Dec.	16,	1962
		MOST POINTS SCORED		_	1017
Cowboys	24	Dan Reeves vs. Atlanta	Nov.	5,	196/
		Bob Hayes vs. Houston	Dec.	20,	1970
		Calvin Hill vs. Buffalo Duane Thomas vs. St. Louis	Doc.	17,	1971
Opp.	24	Dick James, Washington	Dec.	17	1961
Орр.	24	•	Dec.	.,,	.,
		MOST TOUCHDOWNS		_	
Cowboys	4	Dan Reeves vs. Atlanta	Nov.	5,	1967
		Bob Hayes vs. Houston	Dec.	20,	1970
		Calvin Hill vs. Buffalo	Sept.	19,	19/1
<b>O</b>	4	Duane Thomas vs. St. Louis Dick James, Washington	Dec.	10,	1771
Орр.	4	MOST EXTRA POINTS CONVERTED		17,	.,
C		Mike Clark vs. Detroit	S4	15	1048
Cowboys	8	Danny Villanueva vs. Philadelphia			
Орр.	7	Gerry Perry, St. Louis	Dec.	9,	1962
Орр.	•	MOST EXTRA POINTS ATTEMPTED		′•	.,02
C . I	8	Mike Clark vs. Detroit	C 1		1040
Cowboys	•	Danny Villanueva vs. Philadelphia			
Opp.	7	Sam Baker, Cleveland	Oct.	16	1960
Орр.	•	Gerry Perry, St. Louis	Dec.	9.	1962
		MOST FIELD GOALS MADE			
o 1 .		Danny Villanueva vs. Cleveland	NI	24	1044
Cowboys	4 4	Ed Khayat, Washington	Nov.	24,	
Орр.	~	Tommy Davis, San Francisco	May	20	1960
		Sam Baker, Philadelphia			
		Fred Cox, Minnesota			
		MOST FIELD GOALS ATTEMPTED			
Cowboys	7	Mike Clark vs. Chicago	Nov	24	1968
Opp.	7	Sam Baker, Philadelphia	Dec.	4.	1965
- pp.	-	LONGEST FIELD GOAL			
o 1	F-2		Mari		1042
Cowboys	53	Sam Baker vs. New York Sam Baker vs. Pittsburgh	Nov.	11,	1965
0	54	Pete Gogolak, New York Giants	Nov	R.	1970
Орр.	37	Tota Obgaiak, 116W Tota Claffs	1407.	٠,	

#### **COWBOYS DEFENSE**

Most unassisted tackles 12 — Lee Roy Jordan vs.		
St. LouisOct.	16.	1966
Most assisted tackles 15 — Jerry Tubbs vs. Chicago Nov.	27.	1960
Most tackles, combined 20 — Lee Roy Jordan vs.		
St. LouisOct.	16.	1966
Most interceptions		
PhiladelphiaSept.	26.	1971
Most yds. gn. ret. int		
Washington (two)Nov.	3.	1963
Longest ret. of int. pass100 — Mike Gaechter vs.		
Philadelphia Oct.	14.	1962
Most kickoff returns 8 — Mel Renfro vs. Green Bay Nov.	29.	1964
Most yds. KO rets		
Washington (4 returns) Nov.	22.	1964
Longest KO ret101 — Amos Marsh vs.	•	
PhiladelphiaOct.	14.	1962
lke Thomas vs. N. Y. Jets Dec.	4.	1971
Most punt returns	13.	1966
Longest punt return	8.	1968
Most yds. punt returns		
Pittsburgh (3 returns) Dec.	8,	1968

## **COWBOYS ATTENDANCE RECORDS**

#### TOTAL ATTENDANCE

Home 1960— 128,500 (6) 1961— 122,500 (7) 1962— 152,464 (7) 1963— 188,727 (7) 1964— 268,661 (7) 1965— 388,912 (7) 1966— 473,373 (7) 1968— 470,110 (7) 1969— 443,352 (7) 1970— 411,531 (7)	Avg. 21,417 24,571 21,778 26,761 38,380 55,559 67,625 65,782 67,158 63,336 58,790	Percent Change +33.9% -11.4% +23.8% +42.3% +21.7% -2.7% + 2.1% -5.7% -7.2%	Road Games (No.) 214,820 [ 6] 251,443 [ 7) 278,807 [ 7] 280,062 [ 7] 336,339 [ 7] 366,390 [ 7] 402,843 [ 7] 402,843 [ 7] 402,843 [ 7] 434,477 [ 7] 378,377 [ 7]	Pre-Season Post-Seas Games (No.) Games 120,284 6 97,584 5 — — — — — — — — — — — — — — — — — —	Total 463,604 521,027 609,936 683,079 832,751 1,020,266 1,195,952 1,263,477 1,277,103 1,362,396
					1,362,396 1,370,082

#### \*LARGEST CROWDS

#### Home

80,259 — Dallas 26, Cleveland 14; Nov. 24, 1966. 76,965 — Dallas 31, St. Louis 17; Dec. 4, 1966.

84,850 — Cleveland 42, Dallas 10; Nov. 2, 1969. 84,728 — Dallas 17, New Orleans 3; Nov. 3, 1968.

#### SMALLEST CROWDS

#### Home

†10,000 — San Francisco 26, Dallas 14; Nov. 20, 1960. 12,692 — Chicago 34, Dallas 33; Nov. 18, 1962.

12,695 — Dallas 28, St. Louis 24; Dec. 15, 1963.
14,102 — St. Louis 52, Dallas 20; Dec. 9, 1962.
\*Cowboys-Rams played before 87,381 in pre-season, Aug. 8, 1969 in Los Angeles.
†Estimated; no turnstiles in Cotton Bowl in 1960 and 1961.

## THE LAST TIME . . .

#### Punt Returned for TD

By Cowboys — Bob Hayes (63 yds.) vs. New York Giants, Dec. 15, 1968.

By Opponent - Johnny Roland, St. Louis (74 yds.), Nov. 16, 1970.

### Kickoff Returned for TD

By Cowboys — Ike Thomas (101 yds.) vs. New York Jets, Dec. 4, 1971.

By Opponent — Tim Brown, Philadelphia (90 yds.), Nov. 6, 1966 (Brown returned earlier kickoff in same game 93 yds. for TD).

### Intercepted Pass Returned for TD

By Cowboys — Larry Cole (41 yds.) vs. Washington, Nov. 16, 1969. By Opponent — Pete Athas, New York Giants (37 yds.), Dec. 12, 1971.

### Fumble Returned for TD

By Cowboys — Bob Lilly (7 yds.) vs. Philadelphia, Sept. 26, 1971.

By Opponent — Johnny Peacock, Houston (41 yds.), Dec. 20, 1970.

### **Punt Blocked**

By Cowboys — Tody Smith vs. Philadelphia, Nov. 14, 1971.
By Opponent — John Mooring, New York Jets, Dec. 4, 1971.

### **Shutout Scored**

By Cowboys — Dallas 13, Washington 0, Nov. 21, 1971. By Opponent — St. Louis 38, Dallas 0, Nov. 16, 1970.

### PAT Unsuccessful

By Cowboys - Mike Clark vs. New Orleans, Nov. 9, 1969.

By Opponent - Dave Chapple, Buffalo, Sept. 19, 1971.

## Cowboys Big Days

#### RUSHING

(includes all 100 yard days)

150—Calvin Hill vs. Washington, November 16, 1969 (27 carries) 143-Duane Thomas vs. San Francisco, Jan. 3, 1971 (27 carries) 138—Calvin Hill vs. New Orleans, September 28, 1969 (23 carries) 137-Don Perkins vs. New York, October 11, 1964 (17 carries) 137-Don Perkins vs. St. Louis, October 28, 1962 (24 carries) 135-Duane Thomas vs. Detroit, Dec. 26, 1970 (30 carries) 134-Duane Thomas vs. Kansas City, Oct. 25, 1970 (20 carries) 133-Don Perkins vs. Green Bay, October 24, 1965 (22 carries) 123-Don Perkins vs. Cleveland, December 3, 1961 (20 carries) 123-Duane Thomas vs. Washington, Dec. 6, 1970 (19 carries) 117-Amos Marsh vs. Cleveland, December 2, 1962 (17 carries) 117—Calvin Hill vs. Philadelphia, Sept. 20, 1970 (25 carries) 117-Calvin Hill vs. Atlanta, Oct. 11, 1970 (29 carries) 115-Duane Thomas vs. Houston, Dec. 20, 1970 (17 carries) 114—Dan Reeves vs. Cleveland, September 17, 1967 (18 carries) 112-Duane Thomas vs. New York Jets, December 4, 1971 (14 carries) 111-Don Perkins vs. Cleveland, November 24, 1966 (23 carries) 111-Don Perkins vs. Atlanta, November 5, 1967 (21 carries) 109-Calvin Hill vs. New Orleans, November 9, 1969 (13 carries) 109-Amos Marsh vs. Washington, November 4, 1962 (10 carries) 109-Don Perkins vs. Washington, September 29, 1963 (25 carries) 108—Don Perkins vs. Minnesota, September 24, 1961 (17 carries) 108-Don Perkins vs. Pittsburgh, October 21, 1962 (20 carries) 108-Dan Reeves vs. Washington, December 11, 1966 (10 carries) 104—Duane Thomas vs. Washington, Nov. 22, 1970 (16 carries) 103-Don Perkins vs. Washington, November 17, 1968 (13 carries) 102-Walt Garrison vs. New York, October 27, 1969 (16 carries)

#### PASSING

460—Don Meredith vs. 49ers, Nov. 10, 1963 (30 of 48). 406—Don Meredith vs. Redskins, Nov. 13, 1966 (21 of 29). 394—Don Meredith vs. Eagles, Nov. 6, 1966 (14 of 24). 358—Don Meredith vs. Giants, Sept. 18, 1966 (14 of 24). 349—Craig Morton vs. Houston, Dec. 20, 1970 (13 of 17). 345—Eddie LeBaron vs. Steelers, Sept. 24, 1960 (15 of 28). 326—Don Meredith vs. Cardinals, Dec. 11, 1965 (16 of 30). 306—Don Meredith vs. Eagles, Oct. 13, 1968 (21 of 38). 302—Don Meredith vs. Eagles, Nov. 17, 1963 (25 of 33).

101—Duane Thomas vs. St. Louis, November 7, 1971 (26 carries)

#### RECEIVING

- 246—Bob Hayes vs. Redskins, Nov. 13, 1966 (9 catches).
  241—Frank Clarke vs. Redskins, Sept. 16, 1962 (10 catches).
  223—Lance Rentzel vs. Redskins, Nov. 19, 1967 (13 catches).
  195—Bob Hayes vs. Giants, Sept. 18, 1966 (6 catches).
  190—Frank Clarke vs. 49ers, Nov. 10, 1963 (8 catches).
  187—Bob Hayes vs. Houston, Dec. 20, 1970 (6 catches).
  177—Bob Hayes vs. Eagles, Oct. 10, 1965 (8 catches).
- 170—Bob Hayes vs. Steelers, Oct. 22, 1967 (7 catches).
  168—Frank Clarke vs. Giants, Oct. 20, 1963 (4 catches).

## **Cowboys Longest Plays**

### LONG RUNS FROM SCRIMMAGE

```
73-Amos Bullocks vs. Chicago, Nov. 18, 1962 (TD).
71-Amos Marsh vs. New York, Oct. 15, 1961.
70-Amos Marsh vs. Washington, Nov. 4, 1962.
68-Les Shy vs. Philadelphia, Oct. 9, 1966.
67-Dan Reeves vs. Washington, Dec. 11, 1966 (TD).
64-Jim Stiger vs. Washington, Nov. 22, 1964.
59—Don Perkins vs. Pittsburgh, Sept. 27, 1964.
56-Frank Clarke vs. New Orleans, Nov. 12, 1967.
56-Duane Thomas vs. New England, Oct. 24, 1971 (TD).
55-Calvin Hill vs. New Orleans, Nov. 9, 1969.
                       LONG FORWARD PASSES
95-Don Meredith to Bob Hayes vs. Washington, Nov. 13, 1966 (TD).
89—Craig Morton to Bob Hayes vs. Kansas City, Oct. 25, 1970 (TD).
86-Craig Morton to Lance Rentzel vs. Philadelphia, Nov. 1, 1970 (TD).
85-Eddie LeBaron to Amos Marsh vs. Los Angeles, Sept. 30, 1962 (TD).
85-Roger Staubach to Bob Hayes vs. N. Y. Giants, Dec. 12, 1971 (TD).
84-Don Meredith to Pete Gent vs. Pittsburgh, Oct. 30, 1966 (TD).
                            LONG PUNTS
84-Ron Widby vs. New Orleans, Nov. 3, 1968.
75-Billy Lothridge vs. New York, Oct. 11, 1964.
75-Sam Baker vs. Los Angeles, Sept. 30, 1962.
71-Billy Lothridge vs. St. Louis, Sept. 12, 1964.
71—Sam Baker vs. New York, Dec. 16, 1962.
                        LONG PUNT RETURNS
90-Bob Hayes vs. Pittsburgh, Dec. 8, 1968 (TD).
69-Bob Hayes vs. St. Louis, Nov. 23, 1967 (TD).
69-Mel Renfro vs. Green Bay, Nov. 29, 1964 (TD).
63-Bob Hayes vs. New York, Dec. 15, 1968 (TD).
51-Mel Renfro vs. Cleveland, Oct. 4, 1964.
50-Bob Hayes vs. Washington, Nov. 16, 1969.
                      LONG KICKOFF RETURNS
101-Amos Marsh vs. Philadelphia, Oct. 14, 1962 (TD).
101—Ike Thomas vs. New York Jets, Dec. 4, 1971 (TD).
100-Mark Washington vs. Washington, Nov. 22, 1970 (TD).
100-Mel Renfro vs. San Francisco, Nov. 7, 1965 (TD).
 89—Ike Thomas vs. Los Angeles, Nov. 25, 1971 (TD).
 87-Mel Renfro vs. Pittsburgh, Oct. 30, 1966 (TD).
                   LONG INTERCEPTION RETURNS
100-Mike Gaechter vs. Philadelphia, Oct. 14, 1962 (TD).
 90-Mel Renfro vs. St. Louis, Oct. 4, 1965 (TD).
 86-Mike Gaechter vs. Washington, Nov. 3, 1963.
                       LONG FUMBLE RETURNS
 97-Chuck Howley vs. Atlanta, Oct. 2, 1966 (TD).
 84-Don Bishop vs. St. Louis, Oct. 28, 1962 (TD).
```

LONG RETURNS OF FIELD-GOAL ATTEMPTS 94—Jerry Norton vs. St. Louis, Dec. 9, 1962 (TD).

60-Mike Gaechter vs. Washington, Nov. 28, 1965 (TD).

60—Obert Logan vs. New York, Dec. 19, 1965 (TD).

63-Jim Ridlon vs. Philadelphia, Dec. 6, 1964 (TD).

## **Cowboys Honors**

#### COLLEGE ALL-STAR GAME

(Includes only players originally signed by Dallas)

- 1960—Fred Doelling, DB, Penn.; Don Meredith, QB, S.M.U.; Jim Mooty, RB, Arkansas; Don Perkins, OHB, New Mexico; Paul Rochester, DT, Mich. St.
- 1961-Glynn Gregory, OE, SMU; Robert Lilly, DT, TCU.
- 1962-Bobby Plummer, G. T.C.U.
- 1963-Sonny Gibbs, QB, TCU; Lee Roy Jordan, LB, Alabama.
- 1964-Mel Renfro, DHB, Oregon; Perry Lee Dunn, DHB, Mississippi.
- 1965—Bob Hayes, OHB, Florida A&M; Craig Morton, QB, California; Ralph Neely, OT, Oklahoma; Roger Staubach, QB, Navy; Malcolm Walker, C, Rice; Russell Wayt, LB, Rice.
- 1966-Walt Garrison, HB, Oklahoma State; John Niland, G, Iowa.
- 1967-Phil Clark, DB, Northwestern; Curtis Marker, G, Northern Michigan.
- 1968-Dennis Homan, FL, Alabama; D. D. Lewis, LB, Mississippi State.
- 1969-Calvin Hill, RB, Yale.
- 1970—Bob Asher, T, Yanderbilt; Duane Thomas, RB, West Texas State; Charlie Waters, S, Clemson.
- 1971-Ike Thomas, CB. Bishop; Bill Gregory, DT, Wisconsin.
- 1972—John Babinecz, LB, Villanova; Mike Keller, LB, Michigan; Robert Newhouse, RB, Houston.

  PRO BOWL
- 1961-Jim Doran, OE, (1).
- 1962-Dick Bielski, OE, (1); Don Perkins, OHB.
- 1963—Don Bishop, DHB, (1); Eddie LeBaron, QB, (1); Robert Lilly, DE; Don Perkins, OHB; Jerry Tubbs, LB, (1).
- 1964-Sam Baker, Kicker, (1); Lee Folkins, OE, (1); Don Perkins. OHB.
- 1965-Robert Lilly, DT; Mel Renfro, DHB.
- 1966—Cornell Green, DB; Mel Renfro, DB; Chuck Howley, LB; George Andrie, DE; Bob Lilly, DI; Bob Hayes, OE.
- 1967—George Andrie, DE; Cornell Green, DB; Bob Hayes, OE; Chuck Howley, LB; Bob Lilly, DT; Dave Manders, C, (1); Don Meredith, QB; Don Perkins, RB; Mel Renfro, DB.
- 1968—George Andrie, DE; Cornell Green, DB; Bob Hayes, WR, (3); Chuck Howley, LB; Lee Roy Jordan, LB; Robert Lilly, DT; Ralph Neely, OT; Don Perkins, RB; Mel Renfro, DB.
- 1969—George Andrie, DE; Chuck Howley, LB; Lee Roy Jordan, LB; Bob Lilly, DT; Don Meredith, QB, (2); John Niland, G; Don Perkins, RB, (6); Mel Renfro, DB.
- 1970—George Andrie, DE, (4); Calvin Hill, RB, (1); Chuck Howley, LB, (5); Lee Roy Jordan, LB, (3); Bob Lilly, DT, (7); Ralph Neely, OT, (2); John Niland, G, (2); Mel Renfro, CB, (6).
- 1971-Bob Lilly, DT, (8); John Niland, G, (3); Mel Renfro, CB, (7).
- 1972—Bob Lilly, DT, (9); John Niland, G, (4); Mel Renfro, CB, (8); Cornell Green, S, (4); Rayfield Wright, T, (1); Roger Staubach, QB, (1); Ron Widby, P, (1); Chuck Howley, LB, (6).

#### ALL PRO

- 1962-Don Perkins, OHB, (1), (AP, NEA); Jerry Tubbs, LB, (1), (Sporting News).
- 1963-Chuck Howley, LB (Sporting News).
- 1964—Frank Clarke, OE, (1), (AP); Robert Lilly, DT (AP, UPI, NEA); Jim Ridlon, DHB, (1), (Sporting News).
- 1965—Robert Lilly, DT (AP, UP), NEA, Spt. News); Mel Renfro, DB (NEA, Spt. News); Bob Hayes, OE (Spt. News).
- 1966—Bob Hayes, OE (AP, UPI, NEA, Spt. News); Robert Lilly, DT (AP, UPI, NEA, Spt. News); Chuck Howley, LB (AP, UPI, NEA); Cornell Green, DB (AP, NEA, Spt. News); Dan Reeves, OHB, (1), (Spt. News); Ralph Neely, OT (Spt. News); Lee Roy Jordan, LB, (1), (Spt. News);

- 1967—George Andrie, DE, (i), (Spt. News); Cornell Green, DB (NEA, UPI, AP, Spt. News); Bob Hayes, OE (Spt. News); Chuck Howley, LB (AP, Spt. News); Robert Lilly, DT (NEA, UPI, AP, Spt. News); Ralph Neely, OT [UPI, AP, Spt. News); Mel Renfro, DB (Spt. News);
- 1968—Cornell Green, DB (NEA); Bob Hayes, WR, [4], [AP); Chuck Howley, LB [AP, NEA); Bob Lilly, DT (AP, UPI, NEA); Ralph Neely, OT [AP, UPI, NEA).
- 1969—Cornell Green, DB, (4), (UPI); Calvin Hill, RB, (1), (AP, UPI); Chuck Howley, LB, (5), (AP, UPI, NEA); Bob Lilly, DT, (6), (AP, NEA); Ralph Neely, OT, [4), (AP, UPI, NEA); John Niland, G, (1), (AP); Mel Renfro, CB, (3), (NEA).
- 1970-Chuck Howley, LB, (6), (PFWA, AP).
- 1971-Bob Lilly, DT, (7), (AP, PFWA, NEA); Mel Renfro, CB, (4), (NEA); John Niland, G, (2), (AP, PFWA); Rayfield Wright, T, (1), (AP, PFWA).

## 1971 All-Pro Selections

(Selected by Professional Football Writers Assn., Associated Press, Newspaper Enterprise Assn.)

#### **OFFENSE**

Otis Taylor, Kansas City (PFWA, AP, NEA)	Wide Receiver
Paul Warfield, Miami (PFWA, AP, NEA)	Wide Receiver
Charlie Sanders, Detroit (PFWA, AP, NEA)	
Ron Yary, Minnesota (PFWA, AP, NEA)	Tackle
RAYFIELD WRIGHT, DALLAS (PFWA, AP)	
Bob Brown, Oakland (NEA)	Tackle
Larry Little, Miami (PFWA, AP)	Guard
JOHN NILAND, DALLAS (PFWA, AP)	
Gale Gillingham, Green Bay (NEA)	Guard
Tom Mack, Los Angeles (NEA)	
Forest Blue, San Francisco (PFWA, AP)	Center
Jim Otto, Oakland (NEA)	Center
Bob Griese, Miami (PFWA, AP, NEA)	Quarterback
John Brockington, Green Bay (PFWA, AP, NEA)	Running Back
Larry Csonka, Miami (PFWA, AP)	Running Back
Lerov Kelly, Cleveland (NEA)	Running Back

#### DEFENSE

Carl Eller, Minnesota (PFWA, AP, NEA)	End
Bubba Smith, Baltimore (PFWA, AP)	End
Claude Humphrey, Atlanta (NEA)	End
BOB LILLY, DALLAS (PFWA, AP, NEA)	TACKLE
Alan Page, Minnesota (PFWA, AP, NEA)	
Ted Hendricks, Baltimore (PFWA, AP, NEA)	Outside Linebacker
Dave Wilcox, San Francisco (PFWA, AP, NEA)	Outside Linebacker
Willie Lanier, Kansas City (PFWA, AP, NEA)	
Jim Johnson, San Francisco (PFWA, AP, NEA)	Cornerback
Willie Brown, Oakland (PFWA, AP)	
MEL RENFRO, DALLAS (NEA)	CORNERBACK
Rick Volk, Baltimore (PFWA, AP, NEA)	Safety
Bill Bradley, Philadelphia (PFWA, AP)	
Paul Krause, Minnesota (NEA)	Safety

#### **SPECIALISTS**

Curt	Knight, '	Washington	(NEA)		Placekicker
Garo	Yepremia	an, Miami	(PFWA,	AP)	Placekicker
Jerre	II Wilson	Kansas C	ity (PFW	/A)	Punter

## **Cowboys All-Time Results**

All-Time Regular Season Record: 88-72-6 Playoff Record: 7-7

### **LEAGUE PLAY**

\*- Designates Home Games

1960 (0-11-1)	1963 (4-10)
Tom Landry, Head Coach	Tom Landry, Head Coach
L *28 Pittsburgh (30,000) 35 L *25 Philadelphia (18,500) 27 L 14 Washington (21,142) 26 L *7 Cleveland (28,500) 48 L 10 St. Louis (23,128) 12 L *7 Baltimore (25,500) 45 L *13 Los Angeles (16,000) 38 L 7 Green Bay (32,294) 41 L *14 San Francisco (10,000) 26 L 7 Chicago (39,951) 17 T 31 New York (55,033) 31 L 14 Detroit (43,272) 23 177	L * 7 St. Louis (36,432) 3.4 L *24 Cleveland (28,710) 4 L 17 Washington (40,101) 2 L 21 Philadelphia (60,671) 2.5 W *17 Detroit [27,264) 1.4 L 21 New York (62,889) 3.5 L 21 Pittsburgh (19,047) 2.7 W *35 Washington (18,838) 2.6 L 24 San Francisco (29,563) 3.8 W *27 Philadelphia (23,694) 2.6 L *27 New York (29,653) 3.4 L *17 Cleveland (55,096) 2.6 L *27 New York (29,653) 3.4 L *19 Pittsburgh (24,136) 2.4 W 2.8 St. Louis (12,695) 2.6
1961 (4-9-1)	305 378
Tom Landry, Head Coach	1964 (5-8-1)
W *27 Pittsburgh (23,500) 24	1
W *21 Minnesofa (20,500) 7 L 7 Cleveland (43,638) 25 W 28 Minnesofa (33,070) 0 L *10 New York (41,500) 31 L *7 Philadelphia (25,000) 43 W 17 New York (60,254) 16 L *17 St. Louis (20,500) 31 L 7 Pittsburgh (17,519) 37 T *28 Washington (17,500) 28 L 13 Philadelphia (60,127) 35 L *17 Cleveland (23,500) 38 L 13 St. Louis (15,384) 31 L 24 Washington (21,451) 34 236	Tom Landry, Head Coach L * 6 St. Louis [36,605) W *24 Washington [25,158] 18 L 17 Pittsburgh [35,594] 23 L 6 Cleveland [72,062] 27 T *13 New York [33,324) 13 L *16 Cleveland [37,456] 20 W 31 St. Louis [28,253) 13 W 24 Chicago (47,527) 10 W 31 New York [63,031] 21 L *14 Philadelphia (55,972) 17 L 16 Washington (49,219) 28 L *21 Green Bay [44,975] 45 L 14 Philadelphia [60,671) 24 W *17 Pittsburgh [35,271] 14 250
1962 (5-8-1)	1965 (7-7)
Tom Landry, Head Coach	Tom Landry, Head Coach
T *35 Washington (15,730) 35 L *28 Pittsburgh (19,478) 30 W 27 Los Angeles (26,907) 17 L 10 Cleveland (44,040) 19 W *41 Philadelphia (18,645) 19 W *42 Pittsburgh (23,106) 27 L *24 St. Louis (16,027) 28 W 38 Washington (49,888) 10 L *10 New York (45,668) 41 L *33 Chicago (12,692) 34 L 14 Philadelphia (58,070) 28 W *45 Cleveland (24,226) 21 L 20 St. Louis (14,102) 52 L 31 New York (62,694) 41	W *31 New York [59,366] W *27 Washington [61,577] 7 L 13 St. Louis [32,034] 20 L *24 Philadelphia [56,249] 35 L 17 Cleveland (80,451) 23 L 3 Green Bay [48,311] 13 L 13 Pittsburgh [37,804] 22 W *39 San Francisco [39,677] 31 W *24 Pittsburgh [57,293] 17 L *17 Cleveland (76,251) 24 L 31 Washington [50,205] 34 W 21 Philadelphia [54,714] 19 W *27 St. Louis [38,499] 13 W 38 New York [62,871] 20 325
378 402	PLAYOFF BOWL GAME (Migmi) L 3 Baltimore (65 569) 35

10// /10 0 11	
1966 (10-3-1)	1969 (11-2-1)  Tom Landry, Head Coach W *24 St. Louis (62,134) 3 W 21 New Orleans (79,567) 17 W 38 Philadelphia (60,658) 7 W 24 Atlanta (54,833) 17 W *49 Philadelphia (71,509) 14 W *25 New York (58,964) 3 L 10 Cleveland (84,850) 42 W *33 New Orleans (68,282) 17 W 41 Washington (50,474) 28 L 23 Los Angeles (79,105) 24 I *24 San Francisco (62,348) 24 W 10 Pittsburgh (24,990) 7 W *27 Baltimore (63,191) 10 W *20 Washington [56,924) 10 369
Tom Landry, Head Coach	Iom Landry, Head Coach
W *52 New York (60,010) 7	W *24 St. Louis (62,134) 3
W *52 New York [60,010] 7 W *28 Minnesota [64,116] 17 W 47 Atlanta [56,990] 14 W *56 Philadelphia [69,372] 7 T *10 St. Louis [50,673] 10	W 21 New Orleans (79,567)
W 47 Atlanta (56,990)14	W 38 Philadelphia (60,658) /
W *56 Philadelphia (69,372) 7	W 29 Atlanta (59,833)
T *10 St. Louis (50,673)10	W 147 Philadelphia (71,507)14
L 21 Cleveland (84,721)	W 125 New Tork (58,764)
W *52 Pittsburgh (58,453) 21	L 10 Cleveland (84,850)42
L 23 Philadelphia (60,658) 24	W 41 Washington (50 474)17
W 31 Washington (50,927) 30	1 23 los Appolos (70 INE) 24
W 20 Pittsburgh (42,185)	T *24 San Francisco (42 349) 24
W *26 Cleveland (80,257)	W 10 Pittsburgh (24 990) 7
1 *31 Washington (44 199) 34	W *27 Baltimore (63,191) 10
W *52 Fiftsburgh [58,453] 21 L 23 Philadelphia (60,658) 24 W 31 Washington [50,927] 30 W 20 Pittsburgh [42,185] 7 W *26 Cleveland (80,259) 14 W *31 St. Louis (76,965) 17 L *31 Washington [64,198) 34 W 17 New York [62,735] 7 445	W *20 Washington (56.924) 10
445 239	369 223
1966 CHAMPIONSHIP GAME	1969 EASTERN CHAMPIONSHIP
(Dallas)	1969 EASTERN CHAMPIONSHIP GAME (Dallas)
L 27 Green Bay (75,504) 34	L 14 Cleveland (69,321)
	PLAYOFF BOWL GAME (Miami)
1047 (0 5)	L U Los Angeles (31,151)31
1967 (9-5)	1970 (10-4)
Tom Landry, Head Coach	Tom Landry, Head Coach
W 21 Cleveland (81,039)	W 17 Philadelphia (59,728) 7
W *38 New York (66,209)24	W *28 N.Y. Giants (57,239)10
L, 13 Los Angeles (75,229) 35	L 7 St. Louis (50,780)
L *13 Los Angeles (75,229) 35 W 17 Washington (50,566) 14 W *14 New Orleans (64,128) 10	W *13 Atlanta (53,611)0
W 14 New Orleans (64,128)10	L 13 Minnesota (47,900)54
W 44 Fiftsburgh (37,641)	W 27 Kansas City (51,158)
L 14 Filladelphia (60,/40) Zi	W *21 Philadelphia (55,736)
W 27 Now Onland (04,/51)	L 20 N.Y. Giants (62,928)23
W *14 New Orleans (64,128)	17/0 (10-4)   Tom Landry, Head Coach   W   17 Philadelphia   159,728     7   W *28 N.Y. Giants   157,239     10   L   7 St. Louis   150,780     20   W *13 Atlanta   153,611     0   L   3 Minnesota   147,900     54   W   27 Kansas City   151,158     16   W *21 Philadelphia   155,736     17   L   20 N.Y. Giants   162,928     23   L * 0 St. Louis   169,323     38   W   45 Washington   (50,415     21   W *16 Green Bay   (67,182     3   W *34 Washington   (57,936     0
W *46 St Louis (69 787) 21	W 45 Washington (50,415)2]
1 17 Raltimore (40.238) 23	W *16 Green Bay (6/,182)
W *38 Philadelphia (55.834) 17	W *34 Washington (57,936) 0 W 6 Cleveland (75,458) 2 W *52 Houston (50,504) 10
L 16 San Francisco (27,182) 24	W *52 Houston (50 504)
342 268	299 221
1967 EASTERN CHAMPIONSHIP	1970 DIVISIONAL PLAYOFF (Dollos)
GAME (Dallas)	1970 DIVISIONAL PLAYOFF (Dallas) W 5 Detroit (73,167)
W 52 Cleveland (70,786)14	1970 NFC CHAMPIONSHIP GAME
1967 CHAMPIONSHIP GAME	(San Francisco)
(Green Bay)	W 17 San Francisco (59,625)10
	(San Francisco) W 17 San Francisco (59,625)10 SUPER BOWL V (Miami)
L 17 Green Bay (50,861)21	L [3 Baltimore (80,055)16
	1971 (11-3)
1968 (12-2)	Tom Landry, Head Coach
Tom Landry, Head Coach	W 49 Buffalo (46,206)
W *59 Detroit (61,382)13	W 42 Philadelphia (65,358) 7
W *28 Cleveland (68,733)	L *16 Washington (72,000) 20
W 45 Philadelphia (60,858)	W *20 N. Y. Giants (68,378)
W 27 St. Louis (48,296)10	L 14 New Orleans (83,088) 24
W *34 Philadelphia (72,083)14	W *44 New England (65,708) 21
Tom Landry, Head Coach W *59 Detroit (61,382)	1971 (11-3) Tom Landry, Head Coach W 49 Buffalo [46,206) 37 W 42 Philadelphia (65,358) 7 L *16 Washington [72,000) 20 W *20 N. Y. Giants (68,378) 13 L 14 New Orleans [83,088] 24 W *44 New England (65,708) 21 L 19 Chicago [55,049) 23 W 16 St. Louis [50,486] 13 W *20 Philadelphia (60,178) 7 W 13 Washington [53,041) 0 W *28 Los Angeles (66,595) 21 W *52 N. Y. Jets (66,689) 10 W 42 N. Y. Giants [62,815) 14 W *31 St. Louis [66,672] 12 406 222
L *17 Green Bay (74,604)28	W 16 St. Louis [50,486]
W 17 New Orleans (84,728) 3	W 12 Washington (50,178) /
W 17 New Orleans [84,728] 3 L *21 New York (72,163) 27	W *29 los Appolas (44 FOF) 21
W 44 Washington (50,616)24	W *52 N Y late (AA ARR) IN
W 34 Chicago (46,667)	W 42 N Y Giants (42 815) 14
W *29 Washington (66,076) 20 W *28 Pittsburgh (55,069) 7 W 28 New York (62,617) 10	W *31 St. Louis (66.672) 12
W -28 Fiftsburgh (55,067)	406 222
431 186	1971 DIVISIONAL PLAYOFF
	(Minnesota)
1968 EASTERN CHAMPIONSHIP	W 20 Minnesota (49,100)
GAME (Cleveland)	1971 NFC CHAMPIONSHIP GAME
L 20 Cleveland (81,497)31	(Dallas)
PLAYOFF BOWL GAME	W 14 San Francisco (66,311) 3
(Miami)	SUPER BOWL VI (New Orleans)
W 17 Minnesota (22,961) 13	W 24 Miami (81,035) 3

## **Cowboys All-Time Pre-Season Results**

COMPONS WII- I III		Lie-Season Vesails
1960 (1-5)		1966 (5-0)
10   San Francisco (22,000) @ Seattle   13   St. Louis (14,000) @ San Antonio   10   Baltimore (40,000) @ Dallas   14   New York (10,663) @ Louisville   Los Angeles (13,500) @ Pendleton   23   Green Bay (20,121) @ Minn.	16 20 14 3 49 28	24 San Francisco (28,899) @ S. F. 13 20 Los Angeles (44,217) @ L. A. 10 21 Green Bay (75,504) @ Dallas 3 20 Detroit (31,250) @ Tulsa 10 28 Minnesota (58,316) @ Dallas 24 1967 (2-3)
1961 (2-3) 38 Minnesota [4,954] @ Sioux Falls 7 Green Bay [30,000] @ Dallas 10 N. Y. [21,500] @ Albuquerque 35 Baltimore (19,000) @ Norman 10 S. F. (22,130) @ Sacramento	13 30 28 24 24	6 Los Angeles (57,595) @ L. A. 20 30 San Francisco (31,212) @ S. F. 24 3 Green Bay (78,087) @ Dallas 20 30 Houston (53,125) @ Houston 17 7 Baltimore (58,492) @ Dallas 33 1968 (3-3)
1962 (0-5)		24 Chicago (14,578) @ Canton 30 16 San Francisco (27,530) @ S. F. 14
7 Green Bay (54,500) @ Dallas 24 Detroit (77,683) @ Cleveland 10 Baltimore (14,000) @ Roanoke 7 S. F. (20,000) @ Sacramento 26 Minnesota (12,500) @ Atlanta	31 35 24 26 45	12 Los Angeles (64,978) @ L. A. 10 27 Green Bay (72,014) @ Dallas 31 33 Houston (52,289) @ Houston 19 10 Baltimore (69,520) @ Dallas 16
1963 (3-2)		17 Los Angeles (87,381) @ L. A. 24
17 Los Angeles (70,675) @ L. A. 10 Green Bay (53,121) @ Dallas 17 Los Angeles (29,349) @ Portland 37 S. F. (9,927) @ Bakersfield 27 Detroit (51,218) @ New Orleans	14 31 20 24 17	20 San Francisco (33,894) @ S. F. 17 31 Green Bay (73,764) @ Dallas 13 14 Houston (55,310) @ Houston 11 25 N. Y. Jets (74,771) @ Dallas 9 7 Baltimore (58,975) @ Dallas 23
1964 (1-4)		1970 (1-5) 20 San Diego (39,392) @ San Diego (0
6 Los Angeles (57,450) @ L. A. 34 S. F. (24,679) @ Portland 16 Los Angeles (30,565) @ Portland 3 Green Bay (60,057) @ Dallas 6 Chicago (35,000) @ New Orleans	17 23 25 35 21	10 Los Angeles (64,646) @ L. A. 17 34 Green Bay (72,389) @ Dallas 35 21 Houston (46,548) @ Houston 37 0 Kansas City (69,055) @ Dallas 13 21 New York Jets (55,297) @ Dallas 29
1965 (2-3)		1971 (6-0) 45 Los Angeles (87 (87) (6 1 A 2)
0 Los Angeles (31,579) @ L. A. 7 San Francisco (24,837) @ Portland 21 Green Bay (67,954) @ Dallas 17 Minn. (41,500) @ Birmingham 34 Chicago (33,525) @ Tulsa	9 27 12 57 21	45 Los Angeles (87,187) @ L. A. 21 36 New Orleans (73,560) @ Dallas 21 16 Cleveland (69,099) @ Dallas 15 28 Houston (49,078) @ Houston 20 27 Baltimore (22,291) @ Baltimore 14 24 Kansas City (74,035) @ Dallas 17
N I D CI O		/ 10/6 1000

## No. 1 Draft Choices (1960-1972)

1960—Billy Cannon, hb, LSU, Los Angeles
1961—Tommy Mason, hb, Tulane, Minnesota
1962—Ernie Davis, hb, Syracuse, Washington
1963—Terry Baker, qb, Oregon State, Los Angeles
1964—Dave Parks, e, Texas Tech, San Francisco
1965—Tucker Frederickson, hb, Auburn, New York
1966—Tom Nobis, lb, Texas, Atlanta
1967—Bubba Smith, t, Michigan State, Baltimore
1968—Ron Yary, t, USC, Minnesota
1969—O. J. Simpson, rb, S. Calif., Buffalo
1970—Terry Bradshaw, qb, Louisiana Tech, Pittsburgh
1971—Jim Plunkett, qb, Stanford, Boston
1972—Walt Patulski, de, Notre Dame, Buffalo

### CHAMPIONSHIP PLAYOFFS

1933—BEARS 23—Giants 21 1934—GIANTS 30—Bears 13 1935—LIONS 26—Giants 7 1936—PACKERS 21—Boston Redskins 6 1937—WASH. REDSKINS 28—Bears 21 1938—GIANTS 23—Packers 17 1939—PACKERS 27—Giants 0 1940—BEARS 73—Redskins 0 1941—BEARS 37—Giants 9 1942—REDSKINS 14—Bears 6 1943—BEARS 41—Redskins 21 1944—PACKERS 14—Giants 7 1945—CLEYE. RAMS 15—Redskins 14 1945—CLEYE. RAMS 15—Redskins
1946—BEARS 24—Giants 14
1947—CARDS 28—Eagles 21
1948—EAGLES 7—Cards 0
1949—EAGLES 14—L. A. Rams 0
1950—BROWNS 30—Rams 28
1951—RAMS 24—Browns 17
1952—LIONS 17—Browns 16
1954—BROWNS 56—Lions 10
1955—BROWNS 38—Rams 14
1955—GIANTS 47—Rapar 7 1956—GIANTS 47—Bears 7 1957—LIONS 59—Browns 14 1958—COLTS 23—Giants 17 1959—COLTS 31—Giants 16 1960-EAGLES 17-Packers 13 1961—PACKERS 37—Giants 0
1962—PACKERS 16—Giants 0
1962—PACKERS 16—Giants 7
1963—BEARS 14—Giants 10
1964—BROWNS 27—Colts 0
1965—PACKERS 23—Browns 12
1966—PACKERS 34—Cowboys 27
1967—PACKERS 21—Cowboys 17 1968-COLTS 34-Browns 0 1969—YIKINGS 27—Browns 7 1970—COWBOYS 17—49ers 10 (NFC) COLTS 27—Raiders I7 (AFC)
1971—COWBOYS 14—49ers 3 (NFC)
DOLPHINS 21—Colts 0 (AFC)

### PRO BOWL GAME RESULTS

1951—AMERICAN 28, National 27 1952—NATIONAL 39, American 13 1953—NATIONAL 27, American 7 1954—EASTERN 20, Western 9 1955—WESTERN 26, Eastern 19 1956-EASTERN 31, Western 30 1957-WESTERN 19, Eastern 10 1958-WESTERN 26, Eastern 7 1959-EASTERN 28, Western 21 1960-WESTERN 38, Eastern 21 1961-WESTERN 35, Eastern 31 1961—WESTERN 35, Eastern 31
1962—WESTERN 31, Eastern 30
1963—EASTERN 30, Western 20
1964—WESTERN 31, Eastern 17
1965—WESTERN 34, Eastern 14
1966—EASTERN 36, Western 7
1967—EASTERN 20, Western 10
1968—WESTERN 38, Eastern 20
1969—WESTERN 10, Eastern 7
1970—WESTERN 16, Eastern 13
1971—NEC 27, AFC 6 1971-NFC 27, AFC 6 1972-AFC 26, NFC 13

#### **ALL-STAR GAME RESULTS**

1934—CHICAGO BEARS 0—All-Stars 0 1935—CHICAGO BEARS 5—All-Stars 0 1936-DETROIT 7-All-Stars 7 1936—DETROIT 7—All-Stars /
1937—ALL-STARS 6—Green Bay 0
1938—ALL-STARS 28—Washington 16
1939—N. Y. GIANTS 9—All-Stars 0
1940—GREEN BAY 45—All-Stars 28
1941—CHICAGO BEARS 37—All-Stars 13 1942—CHICAGO BEARS 21—All-Stars 0 1943—ALL-STARS 27—Washington 7 1943—ALL-SIAKS 2/—washington, 1944—CHICAGO BEARS 24—All-Stars 21 1945—GREEN BAY 19—All-Stars 7 1946—ALL-STARS 16—Los Angeles 0 1947—ALL-STARS 16—Chicago Bears 0 1948—CHICAGO CARDS 28—All-Stars 0 1949-PHILADELPHIA 38-All-Stars 0 1950—ALL-STARS 17—Philadelphia 7 1951—CLEVELAND 33—All-Stars 0 1952—LOS ANGELES 10—All-Stars 7
1953—DETROIT 24—All-Stars 10
1954—DETROIT 31—All-Stars 6
1955—ALL-STARS 30—Cleveland 27
1956—CLEYELAND 26—All-Stars 0
1957—NEW YORK 22—All-Stars 12
1958—ALL-STARS 35—Detroit 19
1959—BALTIMORE 29—All-Stars 0
1960—BALTIMORE 33—All-Stars 7
1961—PHILADELPHIA 28—All-Stars 14
1962—GREEN BAY 42—All-Stars 20
19643—All-STARS 211—Green Bay 17 1952-LOS ANGELES 10-All-Stars 7 1963—ALL-STARS 21—Green Bay 17 1964—CHICAGO 28—All-Stars 17 1964—CHICAGO 28—AII-Stars 17
1965—CLEYELAND 24—AII-Stars 16
1966—GREEN BAY 38—AII-Stars 0
1967—GREEN BAY 27—AII-Stars 0
1968—GREEN BAY 34—AII-Stars 17
1969—N. Y. JETS 26—AII-Stars 24
1970—KANSAS CITY 24—AII-Stars 3
1971—BALTIMORE 24—AII-Stars 17

### PLAYOFF BOWL

1961—LIONS 17, Browns 16
1962—LIONS 18, Eagles 10
1963—LIONS 17, Steelers 10
1964—PACKERS 40, Browns 23
1965—CARDINALS 24, Packers 17
1966—COLIS 35, Cowboys 3
1967—COLIS 20, Eagles 14
1968—RAMS 30, Browns 6
1969—COWBOYS 17, Vikings 13
1970—RAMS 31, Cowboys 0

### WORLD CHAMPIONSHIP

1966—PACKERS 35, Chiefs 10 1967—PACKERS 33, Raiders 14 1968—JETS 16, Colts 7 1969—CHIEFS 23, Vikings 7 1970—COLTS 16, Cowboys 13 1971—COWBOYS 24, Dolphins 3

### DIVISIONAL PLAYOFFS

1970—COWBOYS 5, Lions 0 (NFC) 49ERS 17, Vikings 14 (NFC) COLTS 17, Bengals 0 (AFC) RAIDERS 21, Dolphins 14 (AFC) 1971—COWBOYS 20, Vikings 12 (NFC) 49ERS 24, Redskins 20 (NFC) DOLPHINS 27, Chiefs 24 (AFC) COLTS 20, Browns 3 (AFC)

## Historical Highlights

NFL FRANCHISE-Clint Murchison, Jr., and Bedford Wynne were awarded an expansion franchise in the NFL at the annual league meeting in Miami Beach, Fla. The Cowboys were to play as a "swing" team, playing every other team one time during their first season. although listed in the Western Conference standings (January 28). COWBOYS STOCKED-A player pool was set up in a league meeting at L.A., with each of 12 NFL teams freezing 25 names on its roster and the Cowboys allowed to pick three from each team for a total. of 36 veterans. Dallas, once given the list, had to select its 36 players within 24 hours (March 13).

TRAINING STARTS-Rookies report to first Cowboys camp at

Pacific U., in Forest Grove, Oregon (July 9).

FIRST PRE-SEASON GAME—The Cowboys, less than six months in existence, get their first test and drop a 10-16 pre-season game to

San Francisco in Seattle (August 6).

FIRST HOME GAME-In their Dallas debut, in the Salesmanship Club pre-season game, the Cowboys led the World Champion Baltimore Colts into the final minute before a 71-yard pass from Johnny Unitas to Lenny Moore gave the Colts a 14-10 victory (August 19). FIRST VICTORY-In a pre-season game at Louisville, Ky., the Cowboys beat New York's Giants, 14-3, with Frank Clarke catching touchdown passes of 73 yards (Eddie LeBaron) and 74 yards (Don Meredith). (August 27).

FIRST LEAGUE GAME-In their first league game, Dallas fell to Pittsburgh, 35-28, with Bobby Layne leading a fourth period Steeler

rally (Sept. 24, Saturday night).

STŘEAK SNAPPED-Dallas snaps a 10-game loss streak by tying New York, 31-31, at Yankee Stadium (Dec. 4).

TRAINING STARTS - Rookies launch training at new campsite-St. Olaf College in Northfield, Minn. (July 9).

FIRST LEAGUE WIN — Scoring ten points in the final 56 seconds, the Cowboys score their first NFL victory, 27-24, over Pittsburgh in the '61 league opener in the Cotton Bowl. Allen Green's 27-yard field goal on the game's final play won it before 23,500 (Sept. 17). 1962

TRAINING STARTS - Team begins training at new campsite -Northern Michigan College in Marquette, Mich. (July 13).

PENALTY HISTORY - For the first time in anyone's memory in an NFL game, points were awarded for a penalty. The Cowboys were detected holding in the end zone on a 99-TD pass from LeBaron to Clarke, and Pittsburgh was awarded a safety. The Steelers eventually won, 30-28 (Sept. 23).

100-YARD FIRSTS - Cowboys Amos Marsh returned a kickoff 101 yards and Mike Gaechter returned a pass interception 100 yards. both plays for fourth quarter TD's in a 41-19 win over Philadelphia in Dallas. It was the first time in NFL history that two 100-yard runs had been made in the same game, much less by the same team

in the same quarter (Oct. 14).

1963

SHIFT TO KANSAS CITY—The rival Dallas Texans of the AFL announce they are moving the franchise to Kansas City (Feb. 8). CALIFORNIA TRAINING SITE—The Cowboys open training at California Lutheran College in Thousand Oaks, Calif. (July 12). HOWTON SETS RECORD—Bill Howton broke Don Hutson's all-time receiving mark with a 14-yard catch against Washington (there). Hutson's record was 7,991 yards and the catch gave Howton an even 8,000 yards (Sept. 29).

LANDRY CONTRACT — With one year to go on his original contract, Tom Landry is signed to a ten-year extension, in effect giving him an 11-year pact, possibly the longest in major pro sports history (Feb. 5).

1965

NEELY AWARDED TO COWBOYS—A U.S. District Court Judge ruled the contract of Oklahoma tackle Ralph Neely with Houston invalid. Neely had signed with Houston before the Gator Bowl game; Dallas signed Neely on Jan. 1 (June 22). FIRST SELLOUT—An overflow crowd of 76,251 jams the Cotton Bowl for the Cleveland game, notching the team's first home sellout. Cleveland won, 24-17 (Nov. 21).

PLAYOFF BOWL — After defeating New York, 38-20, in the season finale (and winning five of their last seven games) to get into the Playoff Bowl at Miami, the Cowboys fall to Baltimore, 35-3 (Jan. 15). NEELY DECISION REVERSED — U. S. Circuit Court of Appeals in Denver reverses District Court decision, awards tackle Ralph Neely to Houston (May 18).

MERGER—Peace comes to pro football with Cowboys GM Tex Schramm completing two months of negotiations with AFL's Lamar Hunt, merging the two leagues under the NFL banner (June 8). SCHRAMM ELEVATED—Texas E. Schramm, Vice-President and General Manager of the Cowboys from the beginning, was named President of the club by owner Clint Murchison, Jr., who retained the

title of Chairman of the Board.

NEELY CASE SOLVED — Dallas and Houston reached agreement in the Ralph Neely case. Neely remained with Dallas with Houston receiving the Cowboys Nos. 1, 2 and two fifth place picks in the 1967 draft (Nov. 17).

THE CHAMPIONSHIP — The Cowboys won their first championship, capturing the Eastern Conference title with a 10-3-1 record, but lost

the NFL Championship Game to Green Bay, 34-27.

TEXAS STADIUM — On Dec. 23, owner Clint Murchison, Jr., formally announced plans to build Texas Stadium in suburban Irving. The stadium, to be financed through a bond-option plan, would be ready for the 1970 season. The stadium would seat a minimum of 58,000. SECOND CHAMPIONSHIP — Under the NFL's new format, the Cowboys easily won the Capitol Division and defeated Cleveland, Century Division winner, 52-14, in the Cotton Bowl for the Eastern conference championship. However, on Dec. 31 in Green Bay, the Cowboys lost their second bid for an NFL title, falling to the Packers,

21-17, in the 13 degree below weather. 1968

TEXAS STADIUM — On December 26th, the Tecon Corporation bid of \$17.964.000.00 was accepted by the Irving City Council and it

was full speed ahead.

WIN CAPITOL — For the second straight year the Cowboys won the Capitol Division, but for the first time in three years the Cowboys did not win the Eastern Championship, being upset at Cleveland. 31-20, on December 21st. Dallas won the Runner-Up Bowl over Minnesota, 17-13.

1969

TEXAS STADIUM - On June 29th, Bert Rose was named general

manager of Texas Stadium.

ORIGINALS RETIRE — An era ended for the Cowboys in July. On July 5th at a press conference in Dallas, quarterback Don Meredith. the last of the original Cowboys, announced his retirement. Then, on July 18th, the day the veterans were to report to training camp, all-time rushing great Don Perkins officially retired.

REPEAT CAPITOL WINS — Once again the Cowboys rolled to the

Capitol Division Championship with an 11-2-1 season. However, the Cowboys failed to win the Eastern Championship when on Dec. 28, the

Cowboys lost to Cleveland, 38-14, in the Cotton Bowl.

TEXAS STADIUM - Work continued on Texas Stadium, with the 65.000-seat "open-air" domed structure to be ready for the 1971 season.

FIVE STRAIGHT PLAYOFFS - The Cowboys won their last five games to finish 10-4, claim the Eastern Division championship and make the playoffs for the fifth year in a row. They defeated Detroit, 5-0, in the opening round to get a shot at the National Conference

championship.
FIRST NFC TITLE — The Cowboys captured the biggest prize of their 11-year history on Jan. 3 when they downed San Francisco, 17-10, for the NFC crown. A 16-13 loss to Baltimore in the Super Bowl Jan. 17 left Dallas with one major goal still unrealized.

1971

TEXAS STADIUM - The Cowboys opened a new era in their sparkling Irving, Tex., home with a 44-21 victory over the New England Patriots. Duane Thomas scored the first touchdown in the new stadium, a 56-yard run just two minutes and 16 seconds after the opening kickoff. Attendance was 65,708.

SIX STRAIGHT PLAYOFFS — The Cowboys won their last seven games to finish 11-3, claim the Eastern Division championship and make the playoffs for the sixth year in a row. They defeated Minne-

sota, 20-12, in the opening round.

SECOND NFC TITLE - For the second consecutive year, the Cowboys met the San Francisco 49ers in the National Conference showdown. This time Dallas won, 14-3, to qualify for its second straight Super Bowl.

FIRST WORLD CHAMPIONSHIP - The Cowboys downed the Miami Dolphins, 24-3, to win Super Bowl VI in New Orleans on Jan. 16. It was the 10th victory in a row for Dallas as Roger Staubach passed for two touchdowns and was named the game's Most Valuable Player.

## NFL Final Standings – 1971

1	IFC	;				AFC				
EASTERN	ı bi	VIS	ION			EASTERN DIVISION				
W	1	т	Pct.	Pts.	OP	W L T Pct. Pts. OP				
Cowboys11	3	o	.786	406	222	Dolphins10 3 1 .769 315 174	,			
*Redskins 9	4	1	.692	276	190	°Colts10 4 0 .714 313 140	į			
Eagles 6	7	ī	.462	221	302	Patriots 6 8 0 .429 238 325				
Cardinals 4	9	1	.308	231	279	Jets 6 8 0 .429 212 299				
Giants 4	10	0	.286	228	362	Bills 1 13 0 .071 184 394	,			
CENTRA	L DI	VIS	ION			CENTRAL DIVISION				
W	1	т	Pct.	Pts.	OP	W L T Pct. Pts. OP				
Vikings11	3	0	.786	245	139	Browns 9 5 0 .643 285 273				
Lions 7	6	1	.538	341	286	Steelers 6 8 0 .429 246 292				
Bears6	8	0	.429	185	276	Oilers				
Packers 4	8	2	.333	274	298	Bengals 4 10 0 .286 284 265				
WESTER	v Di	IVIS	ION			WESTERN DIVISION				
w	L	Т	Pct.	Pts.	OP	W L T Pct. Pts. OP				
49ers 9	5	o	.643	300	216	Chiefs10 3 1 .769 302 208				
Rams 8	5	ĭ	.615	313	260	Raiders 8 4 2 .667 344 278	i			
Falcons 7	6	ī	.538	274	277	Chargers 6 8 0 .429 311 341				
Saints 4	8	2	.333	266	347	Broncos 4 9 1 .308 203 275				
*-Fourth qualifier for	_	offs				Fourth qualifier for playoffs.				
DIVISIONA						DIVISIONAL PLAYOFFS				
Cowboys 2						Dolphins 27, Chiefs 24				
49ers 24,						Colts 20, Browns 3				
NFC CHA						AFC CHAMPIONSHIP				

SUPER BOWL VI Cowboys 24, Dolphins 3 Dolphins 21, Colts 0

Cowboys 14, 49ers 3

## LOOKING AHEAD

The following is a list of the future non-Eastern Division opponents for the Cowboys through 1978, the date and site to be determined. In addition, the Cowboys will play home and away games with the other four Eastern Division teams—New York Giants, Philadelphia Eagles, St. Louis Cardinals and Washington Redskins.

1973	1974	1975
NEW ORLEANS	SAN FRANCISCO	GREEN BAY
LOS ANGELES	MINNESOTA	DETROIT
CHICAGO	ATLANTA	LOS ANGELES
MIAMI	OAKLAND	KANSAS CITY
DENVER	CLEVELAND	BOSTON
CINCINNATI	HOUSTON	NEW YORK JETS
1976	1977	1978
NEW ORLEANS	MINNESOTA	GREEN BAY
****	••••	
NEW ORLEANS	MINNESOTA	GREEN BAY
NEW ORLEANS CHICAGO	MINNESOTA DETROIT	GREEN BAY MINNESOTA
NEW ORLEANS CHICAGO ATLANTA	MINNESOTA DETROIT SAN FRANCISCO	GREEN BAY MINNESOTA ATLANTA

## 1971 NFL Leaders

RUSHING							
	Player, Team—		Att.	Yds.	Avg.	Lq.	TD
	Floyd Little, Denver		284	1,133	4.0	40	6
2.	John Brockington, Green Bay		216	1.105	5.1	52t	4
2.	Larry Csonka, Miami		195	1.051	5.4	28	7
3. 1	Steve Owens, Detroit		246	1.035	4.2	23	8
4.	Willie Ellison, Los Angeles		211	1,000	4.7	80t	4
٥.	Wille Ellison, Los Angeles		252	948	3.7	34	4
	Larry Brown, Washington						
7.	Mary Hubbard, Oakland		101	867	4.8	20	. 5
8.	Leroy Kelly, Cleveland		234	865	3.7	35	10
9.	Ken Willard, San Francisco		216	855	4.0	49	4
	Vic Washington, San Francisco.			811	4.2	42	3
11.	Duane Thomas, Dallas	SSIN		793	4.5	56t	11
	_	aain Att.		Pct.	Yds.	TD	14
	Player, Team—						Int.
Į.	Roger Staubach, Dallas	211	126	59.7	1,882	15	4
	Bob Griese, Miami		145	55.1	2,089	19	9
	Len Dawson, Kansas City		167	55.5	2,504	15	13
4.	Virgil Carter, Cincinnati	222	138	62.2	1,624	10	7
5.	Greg Landry, Detroit Billy Kilmer, Washington	261	136	52.1	2,237	16	13
6.	Billy Kilmer, Washington	306	166	54.2	2,221	13	13
7.	Bob Berry, Atlanta	226	136	60.2	2,005	11	16
8.	John Hadl, San Diego	431	233	54.1	3.075	21	25
	Roman Gabriel, Los Angeles		180	51.1	2,238	17	10
10.	Craig Morton, Dallas	143	78	54.5	1,131	7	8
	REC	EIVI					
	Player, Team—			ds.	Avg.	Lg.	TD
	Fred Biletnikoff, Oakland			29	15.2	49	9
	Bob Tucker, N. Y. Giants			91	13.4	63t	4
	Otis Taylor, Kansas City		57 1,1	10	19.5	82	7
4.	Ted Kwalick, San Francisco			64	12.8	42†	5
5.	Randy Vataha, New England	5	51 <b>8</b>	72	17.1	88t	9
6.	Ron Shanklin, Pittsburgh	4	9 6	52	13.3	42	6
	John Fugua, Pittsburgh			27	8.7	40t	Ĭ
8.	Harold Jackson, Philadelphia	4	7	16	15.2	69t	3
	Roy Jefferson, Washington			01	14.9	70 <del>1</del>	4
8	Dave Smith, Pittsburgh		7 6	63	14.1	49	5
	(tie) Walt Garrison, Dallas			96	9.9	36	1
		ORIN		•	•••	-	•
	Player, Team—	TD		'AT	FG		Tot.
1.	Garo Yepremian, Miami	0	33	-33	28-40		117
2.	Curt Knight, Washington	0	27	-27	29-49		114
3.		^	32	-32	26-44		110
	Jan Stenerud, Kansas City	U					
	Jan Stenerud, Kansas City Errol Mann, Detroit			-37	22-37		103
	Errol Mann, Detroit	0	37		22-37		
5.	Bruce Gossett, San Francisco	0 0	37 32	7-37 1-32	22-37 23-36		101
5. 6.	Errol Mann, Detroit Bruce Gossett, San Francisco Jim O'Brien, Baltimore	0 0	37 32 35	7-37 1-32 5-36	22-37 23-36 20-29		101 95
5. 6. 7.	Errol Mann, Detroit Bruce Gossett, San Francisco Jim O'Brien, Baltimore Jim Turner, Denver	0 0 0	37 32 35 18	7-37 2-32 3-36 3-18	22-37 23-36 20-29 25-38		95 93
5. 6. 7. 8.	Errol Mann, Detroit Bruce Gossett, San Francisco Jim O'Brien, Baltimore Jim Turner, Denver Fred Cox, Minnesota	0 0 0	37 32 35 18 25	7-37 1-32 1-36 1-18 1-25	22-37 23-36 20-29 25-38 22-32		95 93 91
5. 6. 7. 8.	Errol Mann, Detroit Bruce Gossett, San Francisco Jim O'Brien, Baltimore Jim Turner, Denver Fred Cox, Minnesota Horst Muhlmann, Cincinnati	0 0 0	37 32 35 18 25 31	-37 -32 -36 -18 -25 -31	22-37 23-36 20-29 25-38 22-32 20-36		95 93 91 91
5. 6. 7. 8. 8.	Errol Mann, Detroit Bruce Gossett, San Francisco Jim O'Brien, Baltimore Jim Turner, Denver Fred Cox, Minnesota	0	37 32 35 18 25 31 37	7-37 1-32 1-36 1-18 1-25	22-37 23-36 20-29 25-38 22-32		95 93 91

### PUNTING

	PU	NTING	•				
	Player, Team-	No.		Avg.	Lg		Had cked
	Dave Lewis, Cincinnati	72		44.84	56		0
				44.75	68		Ĭ
2.	Jerrel Wilson, Kansas City	70		43.7	57		ò
3.	Bob Walden, Pittsburgh	. /7		43.5	73		ŏ
4.	Dennis Partee, San Diego	. 33		42.0	64		ĭ
	Tom McNeill, Philadelphia			41.8	62		i
	Bill Van Heusen, Denver			41.7	63		2
	Herman Weaver, Detroit			41.6	59		î
8.	Ron Widby, Dallas	. 20			64		ò
٧.	Julian Fagan, New Orleans	. //		41.4 41.4	60		Ö
9.	Pat Studstill, Los Angeles			41.4	80		U
	INTER	CEPTIC		w.,	•		TD
	Player, Team—		No.	Yds.	Avg.	Lg.	TD
١.	Bill Bradley, Philadelphia		11	248	22.5	51	0
2.	Ken Houston, Houston		9	220	24.4	48†	4
3.	Emmitt Thomas, Kansas City	<b></b>	8	145	18.1	36	1
3.	Charley Stukes, Baltimore		8	95	11.9	40	0
	Mike Bass, Washington			78	9.8	38†	1
6.	Charlie West, Minnesota		7	236	33.7	89	0
6	Lemar Parrish, Cincinnati			105	15.0	65t	- 1
6.	Jake Scott, Miami		. 7	34	4.9	21	0
	Herb Adderley, Dallas			182	30.3	46	0
	Paul Krause, Minnesota			112	18.7	31	0
	•						
	PUNT	No.	FC	Yds.	Avg.	Lg.	TD
	Player, Team—				_	_	
Į.	Les Duncan, Washington	22	9	233	10.6	33	0
2.	Leroy Kelly, Cleveland	30	. 4	292	9.7	74	0
3.	Jake Scott, Miami	33	18	318	9.6	31	0
	Ike Hill, Buffalo		2	133	9.5	681	i
5.	Bill Thompson, Denver	29	4	274	9.4	28	0
6.	Lem Barney, Detroit	14	2	122	8.7	38	Ō
7.	Jon Staggers, Pittsburgh	31	14	262	8.5	67t	l
8.	Ted Vactor, Washington	23	7	194	8.4	30	0
9.	Alvin Wyatt, Buffalo	23	3	881	8.2	61+	!
9.	Chris Farasopoulos, N. Y. Jets	19	11	155	8.2	19	0
11.	(tie) Cliff Harris, Dallas	17	8	129	7.6	35	0
	KICKOF	F RET	URNS				
	Player, Team—		No.	Yds.	Avg.	Lg.	TD
,	Travis Williams, Los Angeles		25	743	29.7	105t	I
1.	Ron Jessie, Detroit	••••	16	470	29.4	102+	2
۲.	Dave Hampton, Green Bay	•••••	46	1.314	28.6	90t	- 1
a.	Cliff Harris, Dallas		29	823	28.4	77	0
₩. E	Mercury Morris, Miami		15	423	28.2	941	- 1
<b>၁</b> .	Clarence Davis, Oakland	•••••	27	734	27.2	44	0
٥.	Les Duncan, Washington		27	724	26.8	48	Ō
7.	Bill Walik, Philadelphia		14	369	26.4	52	0
ø.	Rocky Thompson, N.Y. Giants		3.6	947	26.3	93t	Ĭ
٧.	Linzy Cole, Houston		32	834	26.1	45	Ö
ıu.	Linzy Cole, Houston		J L	034	20		-



## **Texas Stadium Fact Sheet**

GROUND BREAKING January 25, 1969
APPROXIMATE COST\$25,000,000
STADIUM AREA 10 Acres
STADIUM LENGTH 792 Feet
STADIUM WIDTH 633 Feet
HEIGHT  Concourse to Top
STEEL USED 2,600 Tons
CONCRETE USED 50,000 Cu. Yds.
BOWL EXCAVATION 250,000 Cu. Yds.
CAPACITY         65,000           Lower Level         34,500           Upper Level         28,500           Suite Levels         2,000
NUMBER OF ROWS  Lower Level
NUMBER OF CIRCLE SUITES 178
AVG. WIDTH OF SECTIONS 22 Seats
R00F           Material         22 Gauge Steel           Area         73/4 Acres           Size of Opening         21/4 Acres
TOTAL NO. OF REST ROOMS 86
PAVED PARKING 130 Acres
PARKING CAPACITY (approximate)  Cars

FOOD SERVICE LOCATIONS	84
Lower Level 2	4
Upper Level 2	8
Suite Levels	8
Specialty Stands 1	6
Vendor Commissaries	8
DRINKING FOUNTAINS	115
ESCALATORS	
Serving Upper Level	4
Serving Suite Levels	2
BUTTRESSES	
170 feet tall; 90 feet below	the
ground, 80 feet above the ground.	
PUBLIC ADDRESS SYSTEM 565 Speak	ers
LIGHTING	
Forty 20,000 watt Zenon lights p	olus

### SEATS

1,433,000 watts.

Molded plastic with armrests. 22 inches wide. First row 7 feet above the field at 50-yard line, 12 feet above at end zone.

448 multi-vapor units for a total of

#### TURF

Tartan. Approximately 91,000 square feet of turf with 10-foot wide track of material between the edge of field and the wall.

SUNDAY, NOV. 12 (Ninth Week	
Baltimore at San Francisco	.1:00
Buffels at Many Vault late	1.00
Denver at Los Angeles	.1:00
Detroit at Minnesota	.3:00
Green Bay at Chicago	.1:00
Kansas City at Pittsburgh	.1:00
New England at Miami	1:00
New Orleans at Atlanta	1:00
New York Giants at Washington	.1:00
Oakland at Cincinnati	1:00
Philadelphia at Houston	.1:00
St. Louis at Dallas	1:00
MONDAY, NOV. 13	
Cleveland at San Diego	6:00
SUNDAY, NOV. 19 (Tenth Week)	
Politiman of Cincinnati	1.00
Baltimore at Cincinnati Buffalo at New England	1.00
Buttalo at New England	1:00
Dallas at Philadelphia	100
Green Bay at Houston	1.00
New Orleans at Detroit	1.00
New Orleans at Defroit	1.00
New York Giants at St. Louis New York Jets at Miami	1.00
Oakland at Denver	3.00
Distance of Clauster	1.00
Pittsburgh at Cleveland	1.00
San Francisco at Chicago	1:00
<del>-</del>	1:00
MONDAY, NOV. 20	
Atlanta at Washington	A.AA
THURSDAY, NOV. 23 (Eleventh Wee	
THURSDAY, NOV. 23 (Eleventh Wes	ek)
THURSDAY, NOV. 23 (Eleventh Wed (Thanksgiving)	ek) 2:00
THURSDAY, NOY. 23 (Eleventh Wed (Thanksgiving) New York Jets at Detroit	ek) 2:00
THURSDAY, NOY. 23 (Eleventh Wed (Thanksgiving) New York Jets at Detroit	ek) 2:00 2:30
THURSDAY, NOV. 23 (Eleventh West (Thanksgiving) New York Jets at Detroit	2:00 2:30
THURSDAY, NOV. 23 (Eleventh West (Thanksgiving) New York Jets at Detroit	2:00 2:30 1:00 1:00
THURSDAY, NOV. 23 (Eleventh Wer (Thanksgiving)  New York Jets at Detroit	2:00 2:30 1:00 1:00 1:00
THURSDAY, NOV. 23 (Eleventh West (Thanksgiving) New York Jets at Detroit	2:00 2:30 1:00 1:00 1:00
THURSDAY, NOV. 23 (Eleventh West (Thanksgiving) New York Jets at Detroit	2:00 2:30 1:00 1:00 1:00
THURSDAY, NOV. 23 (Eleventh West (Thanksgiving) New York Jets at Detroit	2:00 2:30 1:00 1:00 1:00
THURSDAY, NOV. 23 (Eleventh Wee (Thanksgiving) New York Jets at Detroit	2:00 2:30 1:00 1:00 1:00 1:00 1:00 1:00 1:00
THURSDAY, NOV. 23 (Eleventh West (Thanksgiving) New York Jets at Detroit	2:00 2:30 1:00 1:00 1:00 1:00 1:00 1:00 1:00
THURSDAY, NOV. 23 (Eleventh West (Thanksgiving)  New York Jets at Detroit	2:00 2:30 1:00 1:00 1:00 1:00 1:00 1:00 1:00 1
THURSDAY, NOV. 23 (Eleventh West (Thanksgiving) New York Jets at Detroit	2:00 2:30 1:00 1:00 1:00 1:00 1:00 1:00 1:00 1
THURSDAY, NOV. 23 (Eleventh Wee (Thanksgiving)  New York Jets at Detroit	2:00 2:30 1:00 1:00 1:00 1:00 1:00 1:00 1:00 2:00 1:00
THURSDAY, NOV. 23 (Eleventh West (Thanksgiving) New York Jets at Detroit	2:00 2:30 1:00 1:00 1:00 1:00 1:00 1:00 1:00 2:00 1:00
THURSDAY, NOV. 23 (Eleventh Wee (Thanksgiving)  New York Jets at Detroit	2:00 2:30 1:00 1:00 1:00 1:00 1:00 1:00 1:00 2:00 1:00
THURSDAY, NOV. 23 (Eleventh Wee (Thanksgiving) New York Jets at Detroit	2:00 2:30 1:00 1:00 1:00 1:00 1:00 1:00 1:00 1
THURSDAY, NOV. 23 (Eleventh Wee (Thanksgiving) New York Jets at Detroit	2:00 2:30 1:00 1:00 1:00 1:00 1:00 1:00 1:00 1
THURSDAY, NOV. 23 (Eleventh Wee (Thanksgiving) New York Jets at Detroit	2:00 2:30 1:00 1:00 1:00 1:00 1:00 1:00 1:00 1
THURSDAY, NOV. 23 (Eleventh Wee (Thanksgiving) New York Jets at Detroit	2:00 2:30 1:00 1:00 1:00 1:00 1:00 1:00 1:00 1
THURSDAY, NOV. 23 (Eleventh Wee (Thanksgiving) New York Jets at Detroit	2:00 2:30 1:00 1:00 1:00 1:00 1:00 1:00 1:00 1
THURSDAY, NOV. 23 (Eleventh Wee (Thanksgiving) New York Jets at Detroit	2:00 2:30 1:00 1:00 1:00 1:00 1:00 1:00 1:00 1
THURSDAY, NOV. 23 (Eleventh Wee (Thanksgiving) New York Jets at Detroit	2:00 2:30 1:00 1:00 1:00 1:00 1:00 1:00 1:00 2:00 1:00 2:00 1:00 1
THURSDAY, NOV. 23 (Eleventh Wee (Thanksgiving)  New York Jets at Detroit	2:00 2:30 1:00 1:00 1:00 1:00 1:00 1:00 1:00 2:00 1:00 1
THURSDAY, NOV. 23 (Eleventh Wee (Thanksgiving)  New York Jets at Detroit	2:00 2:30 1:00 1:00 1:00 1:00 1:00 1:00 1:00 1

1:00 1:00
6:00
ek)
.1:00 .3:00
.1:00 .3:00 .1:00 .1:00 .1:00 .1:00 .1:00 .1:00 .1:00
.6:00
eek)
.1:00 1:00
1:00 1:00 1:00 1:00 1:00 1:00 1:00 2:00 1:00 1

SATURDAY, DECEMBER 23 AFC & NFC DIVISIONAL PLAYOFFS

SUNDAY, DECEMBER 24 AFC & NFC DIVISIONAL PLAYOFFS

SUNDAY, DECEMBER 31

AFC CHAMPIONSHIP GAME NFC CHAMPIONSHIP GAME

SUNDAY, JANUARY 14 SUPER BOWL VII AT LOS ANGELES

**WEEKEND OF JANUARY 21** AFC-NFC PRO BOWL AT DALLAS



# 1972 REGULAR SEASON SCHEDULE (All times Local, Daylight or Standard)

SUNDAY, SEPT. 17 (First Wo	eek)	SUNDAY, OCT. 15 (Fifth Week)	
Atlanta at Chicago	1:00	Atlanta at New Orleans	1:00
Cincinnati at New England	1:00	Buffalo at Oakland	1:00
Green Bay at Cleveland	1:00	Chicago at Cleveland	1:00
Houston at Denver	2:00	Cincinnati at Kansas City	1:00
Miami at Kansas City	3:00	Dallas at Baltimore Houston at Pittsburgh Los Angeles at Philadelphia Minnesota at Denver	4:00
New Orleans at Los Angeles	1:00	Houston at Pittsburgh	1:00
New York Giants at Detroit	1:00	Los Angeles at Philadelphia	1:00
New York Jets at Buffalo	1:00	Minnesota at Denver	2:00
Oakland at Pittsburgh	1:00	New York Giants at San Francisco	1:00
Philadelphia at Dallas	1:00	New York Jets at New England San Diego at Miami	1:00
St Louis at Raltimore	2:00	San Diego at Miami	1:00
Philadelphia at Dallas St. Louis at Baltimore San Diego at San Francisco	1:00	Washington at St. Louis	1:00
MONDAY, SEPT. 18		MONDAY, OCT. 16	
Washington at Minnesota	8:00	Green Bay at Detroit	8:00
CHAIDAY CEDT 24 (Second V	Vankl	SUNDAY, OCT. 22 (Sixth Week)	
SUNDAY, SEPT. 24 (Second V			
Atlanta at New England		Atlanta vs. Green Bay at Milwaukee	1:00
Cleveland at Philadelphia		Baltimore at New York Jets Buffalo at Miami	1:00
Dallas at New York Giants	1:00	Buttalo at Miami	1:00
Denver at San Diego	1:00	Cincinnati at Los Angeles	
Houston at Miami	1:00	Cleveland at Houston	1:00
Los Angeles at Chicago	1:00	Dallas at Washington	4:00
Minnesota at Detroit	3:00	Denver at Oakland	1:00
New York Jets at Baltimore	2:00	New England at Pittsburgh	1:00
Oakland at Green Bay	1:00	New Orleans at San Francisco	1:00
Oakland at Green Bay Pittsburgh at Cincinnati	1:00	Philadelphia at Kansas City	1:00
St. Louis at Washington	1:00	Philadelphia at Kansas City St. Louis at New York Giants	1:00
San Francisco at Buffalo	1:00	San Diego at Detroit	1:00
	100000000000		/88/8/6
MONDAY, SEPT. 25	(8), (3), (8)	MONDAY, OCT. 23	
Kansas City at New Orleans	8:00	Minnesota at Chicago	8:00
SUNDAY, OCT. 1 (Third We	nole)	SUNDAY, OCT. 29 (Seventh Week	1
SUNDAT, OCT. I TIMITE WE	eki		
Baltimore at Buffalo	1:00	Chicago at St. Louis	1:00
Cincinnati at Cleveland	1:00	Cleveland at Denver Houston at Cincinnati	2:00
Dallas vs. Green Bay at Milwauk		Houston at Cincinnati	1:00
Detroit at Chicago		Kansas City at San Diego	1:00
Kansas City at Denver	2:00	Los Angeles at Oakland	
Los Angeles at Atlanta	1:00	Miami at Baltimore	4:00
Miami at Minnesota	3:00	Minnesota at Green Bay New England at New York Jets	1:00
New York Jets at Houston	1:00	New England at New York Jets	1:00
Pittsburgh at St. Louis	1:00	Philadelphia at New Orleans	1:00
San Diego at Oakland	1:00	Pittsburgh at Buffalo	1:00
San Diego at Oakland San Francisco at New Orleans	1:00	San Francisco at Atlanta	1:00
Washington at New England	1:00	San Francisco at Atlanta Washington at New York Giants	1:00
MONDAY, OCT. 2		MONDAY, OCT. 30	_
New York Giants at Philadelphia	9:00	Detroit at Dallas	8:00
SUNDAY, OCT. 8 (Fourth W	ook)	SUNDAY, NOV. 5 (Eighth Week)	
		Atlanta at Los Angeles	1.00
Chicago at Green Bay	1:00	Chicago at Detroit	1.00
Denver at Cincinnati		Cincinnati at Pittsburgh	1:00
Detroit at Atlanta	1:00	Cincinnati at Pittsburgh	1:00
Kansas City at Cleveland	1:00	Dallas at San Diego Denver at New York Giants	1:00
Miami at New York Jets	1:00	Denver at New Tork Glants	1:00
New England at Buffalo	1:00	Houston at Cleveland	1:00
New England at Buffalo New Orleans at New York Giant	s1:00	Miami at Buffalo	1:00
Philadelphia at Washington	1:00	New Orleans at Minnesota	1:00
Pittsburgh at Dallas	1:00	Oakland at Kansas City	
Pittsburgh at Dallas St. Louis at Minnesota	1:00	St. Louis at Philadelphia	1:00
San Diego at Baltimore	2:00	San Francisco vs. Green Bay at Mil.	1:00
San Francisco at Los Angeles	1:00	Washington at New York Jets	1:00
			F183315
MONDAY, OCT. 9		MONDAY, NOV. 6	
Oakland at Houston		Baltimore at New England	9:00
(Con	tinued on In	side Back Cover)	